

EXPERT ADVICE AND TIPS FOR EVERY AMIGA ENTHUSIAST

WIN!
A CANON BJ-10SX PRINTER

AMIGA

From the makers of **AMIGA**
FORMAT

ISSUE 28 • AUGUST 1993 • £1.95
YOUR DEFINITIVE AMIGA GUIDE

SHOPPER

MAKE MONEY

with your Amiga

- Eight pages of practical advice:
- Hardware and software needs
 - From DTP to video - it's all covered
 - Tax tips
 - Getting grants



ULTIMATE MAC EMULATOR?
Emplant reviewed: page 61

EASY FILE MANAGEMENT
Directory Opus: page 89

BUILD A VIRUS DETECTOR
Hardware project: page 64

UNDERSTAND MEMORY
Amiga Exposed: page 26

AMIGA ANSWERS

9 pages of your real-life computing problems solved by our panel of experts, from printers and programming to your DIY disasters



PLUS

Music, desktop publishing, AMOS, AmigaDOS, Amiga Advocate, ARexx programming, C programming, Video applications, the Amiga on TV, public domain and more

future
PUBLISHING
Your guarantee of value



The BBC Radio 1's
TV and Radio presenter



INDI DIRECT MAIL
Proudly Presents
THE
JAKKI BRAMBLES COLUMN

DMA ENSURES HIGHEST PRACTICE

As with most industries, the UK's personal computer industry has its share of cowboys operating in the mail order sector and at the receiving end a line up of despairing consumers who have suffered at their hands.

A personal computer is a sophisticated and expensive item and provided the purchaser is dealing with a reputable and accredited supplier, buying a computer by mail order can be a perfectly safe and cost effective exercise. The Direct Marketing Association (DMA) was set up in April 92 to set and maintain high standards for the sake of the industry and society at large, and to ensure that we can continue to regulate our own activities on the basis of proper professional responsibility.

Membership of the DMA is not conferred lightly - it is a privilege which entails responsibilities, to the consumer as well as to the industry. The foundation for this must be good practice. DMA members are required to abide by the highest standards as laid down in the DMA's code, enforced on members by The Authority of the DMA a separate body with an independent Chairman, and which is an assurance of vigorous self-regulation and professional responsibility.

DMA members also agree, as a condition of membership, to abide by The British Code of Advertising Practice and The British Code of Sales Promotion Practice: to apply the Mailing Preference Service file when appropriate; and to subscribe to the Advertising Standards Board of Finance (ASBOF) and to the Mailing Standards Levy as applicable.

The DMA symbol can only be used by members. Printed on stationary, advertising and other promotional material it demonstrates that these companies conform to the Association's high standards and are subject to the DMA's Code of Practice, thus enhancing the companies credibility with customers, suppliers and of greatest importance, the consumer.

Since the symbol was introduced last June, it has become synonymous with quality, professionalism and responsibility. While it cannot be shown in any way which will become a sign of best industry practice and of strict adherence to DMA codes of conduct. The symbol represents authority for members and reassurance for consumers. It has been a high valued mark of confidence signifying to the consumer the truly professional edge of the industry.

Alison Slan

Alison Slan
(Director of Public Relations, DMA)

Hi,

Commodores decision to reduce the price of the Amiga 600 took everyone by surprise and really positions the A600 as the perfect entry level computer.

Of course the problem with new technology is that something has to be left behind and in Commodores case it's the poor old 500.

Now Indi tell me that Commodore are taking back all old A500's when you buy a new state of the art Amiga 1200. So dust off that old A500 make sure that it is in full working order and you still have the mouse, modulator, manuals and power pack. Give Indi a call on **0543 419999** and ask for "Amiga 500 Trade in Desk", Indi will send Securicor to your home and pick up your A500 at their cost and then deliver a superb new Amiga 1200 with **£100 off** the advertised price. Remember this is a limited offer What's a PCMCIA slot I ask? Indi explained to me that its Commodores way of ensuring that both the Amiga 600 and 1200 can remain future proof. Credit card style memory cards are already available from Indi but thats just the beginning, faxes, modems and network cards are on their way and who knows what else. If you need to know more about PCMCIA why not drop me a line.

On the subject of letters I have been swamped. It's absolutely great and I promise each one will be responded to and get a signed photograph so keep them coming! Last months winning letter came from **Adrian Simpson of County Down** Northern Ireland who gave a very well informed comparison between Amiga and less useful consoles.

I was absolutely knocked out with all the details he sent me concerning the music capabilities of the Amiga. Adrians letter was far too detailed to reprint but a big thankyou to him for writing it. Adrian the prize is on its way.

WHAT DOES THIS SYMBOL MEAN



Finally I received a few important letters asking what is the DMA and why is it important to consumers that Indi is part of it. On this page you will find a letter from the Chairman of the DMA, it's well worth a read.

Jakki Brambles

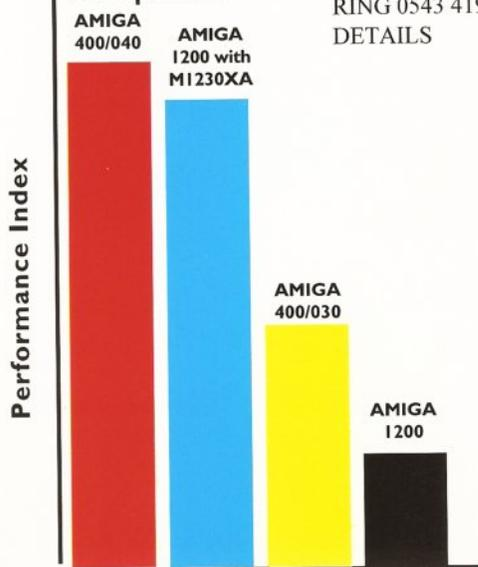
NEW MEGA A1200!

Due to the shortage of A4000 / 030 INDI are now offering a mega A1200 configuration. Just look at this spec A1200 * 4 MEG RAM * 80 Meg HD * M1230 XA 50 Meg HZ .Runs @ 1.5 times faster than a standard A4000 / 030. Now look at the price **£939.99** (save £100 with A500 trade in) Credit terms available. PHONE 0543 419999 FOR DETAILS

INDI LAUNCH NEW MULTI MEDIA CLUB

Indi have just launched "The Indi Multi media Club". Members will be offered a complete range of Amiga Software covering Professional, Games, Utilities, CDTV, and CD Audio and video and selected PD. Membership costs £10 per annum with a free offer on joining. Members will then receive a monthly catalogue giving incredible discounts on all products listed. RING 0543 419999 FOR MORE DETAILS

Performance Comparison



IN THIS ISSUE

News 5

Details of some dramatic and unsettling changes for Commodore PLUS the collapse of Direct Marketing International

US News 12

A report on the sorry state of Commodore America

The Amiga Exposed 26

This month we look at how your Amiga deals with addressing and registers, then examine the six principal methods of accessing data in memory

Education 32

A step-by-step guide to using video with the Amiga to make an excellent learning environment

Subscriptions 36

This is absolutely your last chance to take out a subscription at the bargain price of £17.95

Amiga Answers 37

Nine pages packed solid with solutions to your Amiga hassles – whether they're elementary or advanced. Our expert panel awaits your missives

Code Clinic 46

A C program struggling to use the printer has its internals rearranged, leaving a healthy program



Desktop Publishing 58

A review of the entry-level page layout system PageSetter 3 PLUS reviews of three collections of CompuGraphic fonts and some clip-art

Emplant 61

Emplant makes your machine pretend to be an Apple Macintosh, but how well does it work?

Hardware Project 64

It's time to dust down your soldering iron – this month we show you how to build a virus detector

AMOS 68

How to create menus in AMOS PLUS a guide to getting your masterpieces published

Amiga Advocate 74

Protect yourself from an unscrupulous world with our guide to the law and your rights.

Reader Ads 76

Turn here to pick up those bargains

ARexx 81

ARexx makes friends and influences other programs – how to use it for total control



Video 84

The latest version of image processor Art Department Professional is examined, along with scenery generator VistaPro 3

C Programming 87

It's down to the nuts and bolts with the first real code segment for our address book application

Directory Opus 89

Is this the sort of file management program that's going to make using the Shell a thing of the past?

Interview 92

We talk to Crystal Haze, the people behind the TV graphics illustrating Terry Pratchett's new book

Letters 93

This month's debate covers CDs, last month's Upgrade article, the devaluation of kit and more

User Groups 94

Contact like-minded users with our regional guide

Music 95


More tips on getting the most from OctaMED – this month we take a look at chords

Window Shopper 98

Short but sweet reviews of the computer crime book *Approaching Zero*, the video *History Of The Amiga*, Pandora's CD and Gasteiner's mouse

AmigaDOS 100

Delve into the subterranean world of devices with our guide to the Amiga's systems software



Public Domain World 103

Our monthly look at low-cost and no-cost software takes in the latest haul of Fish disks and a range of disk magazines

Back Issues 116

It's the only place to turn to if you're missing that all-important back issue of *Amiga Shopper*

Product Locator 117

Your at-a-glance guide to getting hold of those hardware peripherals and gadgets for your Amiga

Safe Shopping 120

Don't take any chances – turn here to make sure you get a fair deal from suppliers

Next Month 121


You've already devoured this one? Okay, we'd better tell you what's in store for you next month

Competition 122

We have a two Canon BJ-10sx Bubble Jet printers to give away – all you have to do is send in your answers to the three easy questions

MAKING MONEY 14

The recession's officially over, so join the recovery with the aid of our eight-page feature on using your Amiga to make money. You'll find all sorts of ideas, from basic typing to advanced video work. Whatever you use your Amiga for, you'll find some relevant advice here. PLUS, there's loads of practical hints and tips on setting up a business, so now there's no excuse for not putting your Amiga to work.



SOFTWARE DEMON

38-40 QUEENS CHAMBERS, QUEEN STREET, PENZANCE, CORNWALL TR18 4HB

ORDER HOTLINE 0736 331039



AMIGA A4000/030

85 MB	£899
107 MB	£969
250 MB	£999
340 MB	£1150
426 MB	£1300

ALSO AVAILABLE FOR THE AMIGA A4000 SERIES

25MHZ 68882 MATHS CO PRO PLC EASY PLUG IN TYPE	£79
40MHZ 68882 MATHS CO PRO PLC EASY PLUG IN TYPE	£139
4MB SIMMS MODULES	£139

AMIGA A1200 £349

ALSO AVAILABLE WITH THE FOLLOWING HARD DRIVES

40 MB	£99
85 MB	£169
120 MB	£239
170 MB	£269
250 MB	£329

We can also pick up your A1200 by courier, fit it, guarantee for 12 months and return it by courier for the measly price of £29.

For a wide range of hardware and software please visit our shop at 38/40 Queens Chambers, Queen Street, Penzance, Cornwall or just visit our game zone and have a go at all the latest games.

Please make all cheques payable to Software Demon Ltd
or include your credit card no. and expiry date



All prices subject to change without notice. E&OE. All trademarks acknowledged. All cables and processes Pat. pending.

Commodore in crisis!

Commodore International Ltd, the parent company of various subsidiaries including Commodore UK, announced a loss of \$177.6 million for fiscal quarter ending 31 March 1993. This contributes to a net loss of \$273.6 million for the nine month period up to that date.

Sweeping changes have been made in an attempt to keep the company profitable. These, along with the financial results themselves, have precipitated a torrent of rumours, with some people wrongly believing that Commodore have

INDUSTRY REACTION

The opinions of just some of the key players in the Amiga market:

Jeremy Rhyll, Digita International's Managing Director – "Out of difficulty comes opportunity. Commodore have always performed best when their backs are against the wall. As far as the UK is concerned, they couldn't have a better man in charge than David Pleasance."

Gerry Garnick, GVP's Vice President of Sales and Marketing – "This is a trend we're seeing in the US with all big companies. From our point of view it doesn't make us happy, but we're optimistic that the market is still viable. Our sales are down but we're still very actively developing for the Amiga. From the users' viewpoint they shouldn't get too concerned. We think some of the new products Commodore have got planned are viable."

Andy Leaning, Silica Systems' PR Manager – "Commodore would seem to have difficulties. But they are not from sales of the Amiga in the UK, rather from overheads of the worldwide organisation. From our own sales records the Amiga, in the UK, is doing better than at any other time in its history. Based on our knowledge and experience, we have no doubt that they will quickly return to profit."

already declared bankruptcy.

The reality is less dramatic, but only just. \$42 million of the quarter's losses is down to the company's poor operating performance. David Pleasance, Commodore's joint UK general manager, told *Amiga Shopper* that the reason for this is a "softening" in Commodore's markets, particularly Germany, once a Commodore stronghold. Asked if this loss was due to Commodore's attempts at penetrating the PC market, Pleasance replied, "Our PC sales were 30% up in volume, but we made the same amount of money on them. Although we didn't lose any money on PCs, I don't think we made any money either."

Of the remaining \$135 million of losses, \$65 million is accounted for by write-downs – the term for a re-evaluation of assets held by Commodore, in particular a large stock of A600s, which in the UK are now to be sold at £199.99 to keep them competitive.

The cost of restructuring accounts for the final \$70 million. David Pleasance says: "We have to realise that we're a 500 to 600 million dollar company, not a billion dollar company." To this end, Commodore has been severely pruned. As we reported last month, Commodore US made its entire sales force redundant. A distributor network takes over its responsibility, coordinated by a much smaller central US office. One rumour has it that Commodore have applied for Chapter 11, an American form of bankruptcy that enables a company to continue trading without their creditors demanding monies owed and forcing the company into liquidation. Pleasance assured us that this was not the case, but said that Commodore would have had to apply for Chapter 11 if the restructuring had not taken place. By avoiding Chapter 11, he said, Commodore executives were able to do the restructuring rather than

After a net loss of \$177.6 million in the last quarter, Commodore International are restructuring to stay afloat. Cliff Ramshaw gets the inside story from Commodore UK's joint general manager.

someone else.

Sweeping cuts have been made among the European subsidiaries too. The offices in Benelux, Sweden, Norway, Spain and Portugal have all been closed down. Operations in Sweden and Norway will be handled by the Denmark office, while the rest will be controlled from the cut-down German office.

In the UK, four people have already been made redundant, and a further four are to go within the next two months. Pleasance explained that the UK subsidiary has been less affected by the changes than others because of its relative strength.

With their share prices dropping

takeover bid." Would a financial partner would be a viable option? "Certainly a suitable proposal would be considered, but it's not true that one has been made."

Ironically, Commodore's new 32-bit machines have sold far more than the company could have hoped. Commenting on A4000-030 supply problems, Pleasance said, "Demand has gone crazy. We've never had this sort of uptake on an up-market machine before." Orders are four times greater than predicted, but *Amiga Shopper* was assured that outstanding orders would be fulfilled by the time you read this. What about the rumours that some chip

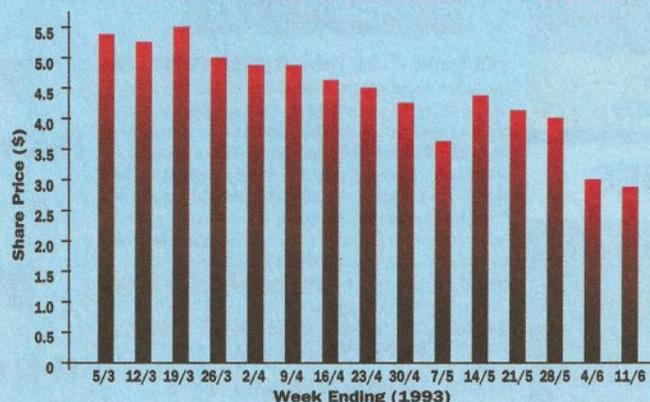
suppliers have put Commodore on credit hold? "There's probably some truth in that," Pleasance said. "Cash flow is very important to us. Just as we've asked our creditors, we've asked some suppliers to go easy on us. We should not have a problem getting components."

Pleasance says the next two months will be the tough ones. We believe it is during this time that the rumoured Amiga CD console will be launched. Obviously

Commodore hope its success will bolster creditors confidence in them. We asked Pleasance how important it is to Commodore's survival. He replied guardedly: "If such a product exists, it will be important. Any new product we release is important."

What message does Pleasance have for *Amiga Shopper* readers? "To assure them that they should look at this move positively. This restructuring makes us leaner and meaner and therefore more competitive. I'd tell people to hang in there. We're the leaders in home computer technology and we intend to stay that way." **AS**

COMMODORE SHARES TUMBLE



The value of Commodore International's shares has been falling pretty consistently for well over a year – and the decline has continued over the last 15 weeks (at the time of going to press).

steadily for more than a year now, hitting an all-time low of \$2.875 at the time of writing, the question has to be asked: have Commodore got a long-term future? Pleasance replied: "Well, I hope so. I think [after our restructuring] we're in very good shape. The tough time will be the next couple of months."


With the company in such a position, there's the obvious danger of a takeover bid, but Pleasance says, "There is no risk of us being bought out. A large portion of the shares is held by the Chief Executive Officer. He and his friends own enough to block an unwanted



**DEFERRED CREDIT ON ALL ORDERS OVER £200.
*PAY 10% NOW AND NOTHING MORE FOR 3 MONTHS***

AMIGA A1200

ALL NEW 32-BIT AMIGA



INDI ADDED VALUE FREE

COMIC RELIEF PACK

The event may be over but the fund raising still goes on. If you're looking for the latest Amiga technology then this is the starter pack for you. Based around the outstanding A1200, this pack also gives you sleepwalker, a most addictive platform game from Ocean software. You'll be pleased to know that every one of these packs purchased raises another £10 for Comic Relief.

A1200 STANDARD FEATURES.

- * 68020 Processor * PCMCIA Slot * 2MB Chip RAM * 3.5" Inter Drive * AA Chipset * Built in TV modulator. * Alpha numeric keypad.
- * 12 Months at home maintenance.

INDI PRICE

£379.99 or from **£14.47*** per month

*(Credit price based on 36 monthly payments APR 29.8%. Total repayment £520.92 and 90 day deferred payments.

A1200 60 MEG HD INDI PRICE £569.99

A1200 80 MEG HD INDI PRICE £599.99

A1200 120 MEG HD INDI PRICE £679.99

INDI A1200 ACCESSORY PACKS

Pack Contains:

- * International Games Challenge. * The Cool Croc. * Paradroid 90. * Zapsac and Zappo T - shirt.

INDI PRICE £19.99

OFFICIAL A1200 HD SYSTEMS

The Amiga 1200 supplied by Indi Direct Mail now includes the official (legal) Commodore installation disk and hard drive utility manual. Indi are proud to be an official supplier of Amiga 1200 Hard Drive systems, that include the official software, documentation and on - site warranty.

A500 TRADE IN!!

£100 for your old Amiga 500 against any A1200 from Indi Direct. Must be in full working order, complete with mouse, manuals and P.S.U

60 / 80 Hard Disk upgrades available on any A1200. Upgrade includes full Wang warranty on A1200 and Hard Disks. Phone for a quote.

CUSTOMER CHARTER

INDI Direct Mail is original and very exciting. Before you buy mail order you must first be confident that you will receive the product you've ordered and that the supplier will be still be there in the future, should you need them.

A mail order purchase from INDI is a safe and secure decision, and here's why. INDI is a wholly owned subsidiary of a public company now in its tenth year of trading and specialising in the supply of computer products.

With a turnover approaching £30 million per annum, we have the resources and the purchasing power to offer you the best deals, deliver them next day nationwide and always be around when you need us.

SALES AND SUPPORT

The INDI sales team have been trained to take your order with the utmost care and efficiency. All stock offered for sale is held in stock, centrally at our group ware house complex and is available for next day delivery, direct to your home or business. If at any time we are out of stock your money will not be banked until the product is available (a point worth checking should you be tempted to purchase elsewhere)

General information regarding product is available from our sales team, however technical support is always on hand should you need assistance.

All prices quoted are inclusive of VAT.

INDI TELESales
TEL 0543 419999 FAX 0543 418079

CREDIT FACILITIES

INDI are now able to offer competitive credit facilities on all orders over £200. All credit facilities are subject to status and applicants must be over the age of 18.

If you would like a quote simply call our sales line where acceptance can normally be notified within the hour. We are also able to offer Credit Insurance to cover repayments in the event of sickness or unemployment.

AMOUNT OF CREDIT	12 MONTHS		24 MONTHS		36 MONTHS	
	MONTHLY PAYMENTS	TOTAL PAYABLE	MONTHLY PAYMENTS	TOTAL PAYABLE	MONTHLY PAYMENTS	TOTAL PAYABLE
200	£22.00	£264.00	£12.00	£298.32	£9.31	£335.63
500	£54.99	£659.88	£31.06	£745.44	£23.27	£837.72
1000	£109.98	£1319.76	£62.13	£1491.12	£46.54	£1675.44

APR 29.9% WRITTEN QUOTATIONS AVAILABLE ON REQUEST *After deposit paid

AFTER SALES AND SPECIALIST SERVICE

All products are guaranteed for 12 months. Some products carry a 12 months at home service and repair guarantee (where indicated). In the unlikely event that any product purchased from INDI arrives at your home faulty, we will collect from your home and replace the product completely free of charge.

As part of our policy of continual product development and refinement, we reserve the right to change specifications of products advertised. Please confirm current specifications at the time of ordering.

Prices are valid for month of publication only.

AMIGA A4000

NEW MONITOR RANGE

THE NEW DUAL SYNC1942 Monitors have been specially designed for the New Amiga 1200 and 4000 computers. Both monitors feature built - in stereo speakers.



It's here - The new Amiga 4000/030

The NEW Amiga 4000/030 features a EC68030 processor running at an incredible 25Mhz, and upgradable at a later date to a faster processor. The 4000/030 has a powerful 4 Mb of 32 - bit RAM (2Mb chip & 2 Mb fast) expandable to 18 Mb using industry standard 32 - bit Simms module. In line with the Amiga Flagship 4000/040 the 4000/030 features the new AGA graphics chipset, giving you a massive pallet of 16.8 million colours. A range of hard drive options are available from 80 - 240 Mb and includes a SCSI option.

4000/030 80 Mb HD INDI PRICE £939.99

Other Drive Options

4000/030 120 Mb HD INDI PRICE £1039.99

4000/030 240 Mb HD (exclusive to INDI)

Phone for price

4000/030 120 Mb SCSI HD (exclusive to INDI)

Phone for price

A full range of approved upgrades are available for the 4000/030, including additional memory modules, hard drives, PC bridge boards, FPU's (68881 & 68882) and the 24 - bit Opal Vision graphics and video system

INDI PRICE

1940 Monitor £279.99

14 inch screen size - 0.39 mm dot matrix

INDI PRICE

1942 Monitor £379.99

14 inch screen size - 0.28 mm dot matrix

Parnet Adaptor for CDTV

Connect a CDTV player to any Amiga, and access the vast range of CD - ROM software. The Parnet interface and software will allow the Amiga CDTV to be used as a CD - ROM drive with any Amiga and will give any Amiga owner access to the vast range of CDTV software currently available. The CDTV player offers excellent value for money when compared with a standard CD - ROM drive and interface. Most CD - ROM drives will set you back over £400. CDTV will cost you less than £300 and will play audio in addition to CD - ROM / CDTV disks your Amiga, interface cable and PD disk with driver software for your CDTV player.

INDI PRICE £39.99

A4000/030 PLUS CDTV + 1960 MONITOR INDI PRICE £1599.99
CDTV + PARNET. INDI PRICE £329.99

AMIGA A600 PRICE CRASH



THE WILD THE WEIRD AND THE WICKED A600 is an ideal starter pack containing a considered mix of software, making the most of the Amigas capabilities.

PACK CONTAINS:

- * A600 Single Drive
- * Built in TV Modulator
- * 1 Mb Memory
- * Pushover: Grandprix
- * Silly Putty: Deluxe Paint III
- * Mouse and Manuals

NEW LOW LOW PRICES

~~£289.99~~

£215.99

A600 - SD A single drive Amiga for those of you requiring a basic A600 at a very competitive price.

PACK INCLUDES: A600 single drive, built in TV modulator, 1 Mb memory, 12 Months home service

- INDI VALUE ADDED FREE * Kick Off 2 * Pipemania * Space Ace * Populous * Microswitched Joystick

INDI PRICE

~~£289.99~~

£189.99

A600 EPIC PACK (40 Mb HD) PACK INCLUDES:

A600 Hard Disks (40Mb) * 1 Mb Memory * Epic * Rome * Myth * Trivial Pursuit * Amiga Text * Deluxe Paint III * 12 Months at home service. PLUS INDI ACCESSORIES PACK AS LISTED COMES WITH AN EXTRA 512K RAM EXPANSION FREE.

INDI PRICE

~~£395.99~~

£379.99

INDI A600 ACCESSORY PACK

- * Microswitched Joystick * Lockable Disk Box * Disk Wallet * 10 Blank Disks * Kick Off 2 * Pipemania * Space Ace * Populous * Zapsac Carry Case * Zappo T - Shirt.

INDI PRICE

£26.99

WANT THE BEST IN PROFESSIONAL AMIGA. WHY NOT TAKE ADVANTAGE OF THE CREDIT DEALS AVAILABLE (SUBJECT TO STATUS). CREDIT AVAILABLE ON 6, 12, 18, 24, 36 MONTHS. WHY NOT RING NOW FOR A QUOTE. SAME DAY RESPONSE.




AMIGA RECOMMENDED PERIPHERALS & ACCESSORIES

NEW FROM MICROBOTICS!!! MI230XA ACCELERATOR LAUNCH!!!

Microbotics beats the competition in price/ performance/ features and configurations. INDI is very pleased to announce the availability of the new 68030 accelerator product for the A1200: the microbotics MI230 XA (call it the "A" for short). 50 Mhz as standard! Huge 128 MB memory design is standard (the biggest memory space in any A1200 peripheral) just look at these specifications and prices!

- MI230 XA W/40 MHZ EC 030 0MB **INDI PRICE £299.99**
- MI230 XA W/40 MHZ EC 030 4MB **INDI PRICE £399.99**
- MI230 XA W/40 MHZ EC 030 8MB **INDI PRICE £499.99**
- MI230 XA W/50 MHZ MMU 030 0MB **INDI PRICE £399.99**
- MI230 XA W/50 MHZ MMU 030 4MB **INDI PRICE £499.99**
- MI230 XA W/50 MHZ MMU 030 8MB **INDI PRICE £599.99**



MBX1200.

The original and best floating point unit and memory upgrade for the Amiga A1200. Available with 0,4 or 8 MB of 32 bit Fast RAM and a choice of floating point units. Now complete with real time clock (RTC)

- IMBX1200Z 6881 14 MHZ 0MB **INDI PRICE £149.00**
- MBX1200Z 6881 14 MHZ 4MB **INDI PRICE £299.00**
- MBX1200Z 6881 14 MHZ 8MB **INDI PRICE £399.00**
- MBX1200Z 6882 25 MHZ 0MB **INDI PRICE £199.00**
- MBX1200Z 6882 25 MHZ 4MB **INDI PRICE £349.00**
- MBX1200Z 6882 25 MHZ 8MB **INDI PRICE £429.00**
- MBX1200Z 6882 50 MHZ 0 MB **INDI PRICE £399.00**
- MBX1200Z 6882 50 MHZ 4MB **INDI PRICE £499.00**
- MBX1200Z 6882 50 MHZ 8MB **INDI PRICE £599.00**

MEMORY UPGRADES AND ACCESSORIES

501 The original 0.5MB battery backed upgrade for the A500.

INDI PRICE £29.99

502 The original HI MB battery backed upgrade for the A500.

INDI PRICE £49.99

Up memory board. Designed for the A1500/A2000. Memory upgradeable to 2/ 4 or 8MB

INDI PRICE £69.99

Hard frame suitable for A1500/ A2000. Allows for the interface of a SCSI hard drive.

INDI PRICE £110.99



AUDIO VISUAL

MEGAMIX. Low cost, hi spec digital effects cartridge plugs into the printer port of the Amiga. Allows stereo sampling from almost any musical source.

INDI PRICE £29.99



VIDI AMIGA 12. The ultimate low cost colour digitiser for the Amiga. "The best value full colour digitiser on the market" AMIGA FORMAT.

INDI PRICE £75.99



TAKE 2. Animation package is a must for computer artists and enthusiasts of all ages. As used in Rolf Harris Cartoon Club.

INDI PRICE £37.99



ROCTEC ROCGEN

Entry level Genlock for all Amigas. Record stunning Amiga Graphics into standard video or overlay text and graphics onto a video signal.

INDI PRICE £69.99

ROCTEC ROCGEN PLUS.

As above but with extra features such as tinting and signal inversion. Allows for real time editing of graphics. Compatible with all Amigas.

INDI PRICE £133.99

ROCTEC ROCKEY.

The ultimate accessory for Amiga / Video fans. Separate RGB controls to chroma key on any colour.

INDI PRICE £249.99

PYRAMID SCANNER.

A total hand held scanning package for all Amigas complete with interface and software.(mono)

INDI PRICE £99.99

AMIGA PERIPHERALS



2MB SMARTCARD. The original and still the only fully PCMCIA compatible memory card for A600/ A1200. Comes with lifetime guarantee. Beware of cheap imitations.

INDI PRICE £129.99

4MB SMARTCARD. Same as above but maximum 4MB.

INDI PRICE £199.99

ZAPPO 601.

Doorstep upgrade for the A600. 1MB with RTC.

INDI PRICE £49.99

ZAPPO 601 INC. As above only

2K no clock: **INDI PRICE £29.99**



DISK DRIVES




ZAPPO EXTERNAL FLOPPY

You've seen all the reviews on this popular and affordable second Amiga drive. Compatible with all Amigas.

INDI PRICE £59.99

"Quality: 9 out of 10." Exceptional value for money.
AMIGA COMPUTING JAN 93

MONITOR



1084ST MONITOR.

Commodore's original and best selling colour stereo monitor. Now includes swivel and tilt stand for total ease of use.

INDI PRICE £189.99

(£179.99 if purchased with A600 / A1200 / A1500)



Third Party OpalVision Software

(Available now or coming soon)

addin 4D, Amilink Video Editing Products, Art Department Professional, Caligari 24, Cine Morph, Fractal Pro, Image FX, Imagemaster, Imagine, Michtron Entertainment Products Morphus, Real 3D, Scala Multi media 200, Texture City Image Libraries, 3D Professional, Transporter, Tv Paint, Vista Pro, Video sessions and more!!!

The NEW OPAL VISION system (Rev.2)

The amazing OpalVision 24-bit graphics board and software suite has been updated and is now even better value for money.

The software suite now includes:

- Opal Paint V2.0** - Now includes full magic wand implementation and Alpha Channel that allows photo compositing with selectable levels on a pixel by pixel basis. The new Chrominance effect allows absolute, real time control of image contrast, brilliance and re-mapping of colours.
- Opal AnimMATE V2.0** - offering real time play back of animations created by ray tracers, landscape generators, morphers and all other 24-bit software.
- Opal Hotkey V2.0** - Display OpalVision graphics anytime with key combinations.

Opal Presents - Comprehensive, icon-driven presentation package.

Special Limited offer

IMAGINE V2.0 for only **£59.99** when purchased with OPALVISION. Imagine 3D is the most popular 3D rendering software, that now supports OpalVision. This is a full version that would cost £300 if purchased separately.

"Quite simply, it's a spectacular product - Amiga Computing

"Undoubtedly the finest, most professional paint program to arrive on the Amiga" - Amiga Format

"Professional quality at this Price can't be turned away" - Amiga User International

"The verdict was unanimous - brilliant" - Amiga Shopper

INDI PRICE £599.99

OpalVision NEWS FLASH

At Last - OpalVision Upgrade Modules!

OpalVision Video Processor - Plugs into the OpalVision mainboard and adds a wealth of additional features * 24 Bit real-time frame grabber from composite or S-Video. * Professional quality genlocking * VLSI microcode processor "Roaster Chip" for Digital Video Effects. * Luminance & Chroma Keying * 256-level "Alpha Channel" (transparency) key. Management Software

Full specification available on request

OpalVision Video Suite - An advanced external rack mounted video and audio switching device with its own internal computer. Includes 9 video and 10 audio inputs, 24-bit frame store and a host of special effects triggered manually or automatically. Full specification available on request

OpalVision Scan - Rate Convertor - For 31 KHz non-interlaced output of Amiga graphics, OpalVision images and any Pal or NTSC source. Time Base Correction adds to the list of professional features of a unit that simply plugs into the OpalVision main board. Full specification available on request

Amiga 4000 OpalVision Systems

Complete Amiga 4000 / OpalVision systems are available for a range of applications

* Graphics/ Fine Artists * Multimedia * Videographers * Animators * Desktop Publishing * Designers

TERMS AVAILABLE OVER 6, 12, 24, & 36 MONTHS SUBJECT TO STATUS. WHY NOT RING FOR A QUOTE. SAMEDAY RESPONSE. (SEE EXAMPLE)

Panasonic Quiet Colour Printing



We researched the colour printer market at great depth to find a colour printer good enough to cope with Amiga's powerful output, yet at an affordable price. We found the perfect printer in the KX - P2180 and KX - P2123 quiet printers. We then considered that if you were going to buy a Panasonic printer you would probably need a quality word processing package to use with it. We found that too, with 'Wordworth' yet at a retail price of £129.99 we thought that might be a little too expensive on top of your printer purchase! So together with Panasonic we decided to give a copy of 'Wordworth' free with every Panasonic printer. How's that for added value?

Panasonic KX - P2180



***WORDWORTH COMPLETELY FREE! WITH PANASONIC QUIET PRINTERS.** The writers choice. The ultimate word processor for AMIGA computers. Wordworth is undoubtedly the ultimate word / document processor for the full range of AMIGA computers. The graphical nature of WORDWORTH makes producing documents faster and easier, with the enhanced printing fonts (including full Panasonic KX - P2180 and KX - P2123 colour printing support), Collins spell checker and thesaurus, no other word processor comes close. "Without doubt this is one of the best document processors for the AMIGA, Today" (Amiga Format)

INDI PRICE
£189.99

- The new Panasonic KX - P2180 9 -pin quiet printer. Produces crisp clear text in mono or in 7 glorious colours with new quiet technology. THE new KX - P2180 is typically 15dBa quieter in operation, than the competition.
- * **Fast Printing Speeds** 192 CPS NLQ
 - * **Colour Printing** 7 colour palette (blue, red, green, yellow, violet, magenta, black)
 - * **Quiet printing** Super quiet 45 - 48 dBA sound level (most matrix printers are typically in excess of 60 dBA)
 - * **6 Resident Fonts** Over 6,100 type styles using Courier Prestige, Bold PS, Roman, Script and Sans Serif Fonts.
 - * **3 Paper Paths** Paper handling from bottom, top and rear for total flexibility
 - * **1 Year Warranty** for total peace of mind

Panasonic KX - P2123



INDI PRICE
£239.99

The new high performance Panasonic KX - P2123 24 pin. Quiet colour printer offers leading edge quiet printing technology at an affordable price

- * **Fast Printing Speeds** 192 CPS draft, 64 CPS LQ and 32 SLQ.
- * **Colour Printing** 7 colour palette (blue, red, green, yellow, violet, magenta, black)
- * **Quiet Printing** Super quiet 43.5 - 46 dBA sound level (most matrix printers are typically in excess of 60 dBA)
- * **7 Resident Fonts** Over 152,000 type styles using Super LQ, Courier Prestige, Bold PS, Roman, Script, and Sans Serif Fonts.
- * **24PIN Diamond Printhead** High performance and high quality output
- * **1 Year Warranty** for total peace of mind.

Panasonic LASER PRINTER

KX - P4410 LASER PRINTER



WORDWORTH COMPLETELY FREE WITH PANASONIC LASER PRINTERS. The writers choice. The ultimate word processor for AMIGA computers. NORMAL RRP £129.99 inc VAT

KX - P4430 LASER PRINTER



Once again INDI have joined together with Panasonic to offer all Amiga owners the most outstanding Laser Printer offer ever. We are now able to offer high quality, professional laser printing at affordable prices. We are also giving away a copy of Wordworth with every Panasonic Laser Printer purchased (RRP £129.99). Whether you are looking for a laser printer to handle word processing, DTP, presentation or complex graphic applications - the Panasonic range offers you the power to meet your requirements.

- KXP - 4410**
- * 5 pages per minute
 - * 28 resident fonts
 - * Optional 2nd input bin (total printer capacity 2 x 200 sheets)
 - * Low running costs
 - * Parallel interface
 - * Optional memory expansion to 4.5 Mb (0.5 as standard)
 - * HP laserjet II Emulation

INDI PRICE
£499.99

inc. VAT
Imminent price increase. This price while stocks last.

WORDWORTH COMPLETELY FREE WITH LASER PRINTERS



- KXP - 4430**
- * Satinprint (optimum resolution technology)*
 - * 5 Pages per minute
 - * HP Laserjet III Emulation, PCL 5
 - * 8 Scalable fonts & 28 bitmap functions
 - * Optional 2nd input bin (total printer capacity 2 x 200 sheets)
 - * Optional memory expansion to 5.0 Mb (1 Mb as standard)

INDI PRICE
£699.99
inc. VAT

Imminent price increase. This price while stocks last.
*(Satinprinters use optimum resolution technology to produce truly outstanding print quality. This software technique smooths away traditional jagged edges on curved characters and lines by varying the printed dot size)
WORDWORTH COMPLETELY FREE WITH LASER PRINTERS

Panasonic PRINTER ACCESSORIES



- 1) PANASONIC AUTOMATIC SHEET FEEDER**
Automatic sheet feeder for KXP 2180/ KXP 2123 holds 80 A4 sheets. **INDI PRICE £89.99**
- 2) PRINT DUST COVER**
Specially tailored quality dust cover for Panasonic KXP 2180/ KXP 2123 printer. **INDI PRICE £8.99**
- 3) PRINTER STAND**
2 piece printer stand. **INDI PRICE £9.99**
- 4) PAPER PACK**
500 sheets quality A4 paper. **INDI PRICE £9.99**
- 5) CONTINUOUS PAPER**
2000 sheets 1 part listing paper. **INDI PRICE £19.99**
- 6) PARALLEL PRINTER CABLE**
To be used when connecting Amiga to Panasonic printers. **INDI PRICE £8.99** (£5.99 if purchased with a printer)
- 7) PANASONIC COLOUR RIBBON**
Colour ribbon for KXP 2180/ KXP 2123. **INDI PRICE £18.99**
- 8) PANASONIC BLACK RIBBON**
Black ribbon for KXP 2180/ KXP 2123. **INDI PRICE £9.99**

SAVE ££££ ON THE FOLLOWING ACCESSORY PACKS


- PACK 1 PANASONIC COLOUR RIBBON PACK**
Contains 6 colour ribbons for the KXP 2123 RRP £119.99. **INDI PRICE £34.99 SAVE £30!!!**
- PACK 2 PANASONIC RIBBON PACK**
Contains 2 black and 4 colour ribbons for KXP 2180/ KXP 2123. RRP £99.99. **INDI PRICE ££69.99 SAVE £30!!!**
- PACK 3 PANASONIC DELUXE ACCESSORY PACK**
Contains automatic sheet feeder, 2 black ribbons, 2 colour ribbons, 1 dust cover, 2 piece printer stand. RRP £169.99 **INDI PRICE £139.99 SAVE £30**

Add £2.50 carriage to all printer accessories or combinations thereof

2 MONTHS INTEREST FREE CREDIT AVAILABLE ON CDTV EXTERNAL HARD DISK SUBJECT TO STATUS. LOW INTEREST CREDIT AVAILABLE ON ALL ORDERS OVER £200



AMIGA CDTV THE MULTIMEDIA COMPUTER TOTAL HOME ENTERTAINMENT SYSTEM



MONITOR NOT INCLUDED



The problem with any new product is that it always takes time for everyone to realise its full potential. CDTV is no exception and in our opinion everything we have read does a pretty poor job of explaining just what CDTV can do and why it is so exciting.

THE INDI GUIDE TO CDTV

IT'S A CDTV PLAYER - Yes, it will play all your Primal Scream, Pavarotti, Pink Floyd and any other CD you care to mention in superb high quality stereo, with infra red remote control.
IT'S AN AMIGA - Plug in the keyboard, switch on the external disk drive and the colossal range of inexpensive Amiga Software can be used on CDTV.

A MULTIMEDIA SYSTEM - Just imagine, stereo sound, images and text all on screen. It asks a question, you respond, it responds - truly interactive! Each CD disk holds hundreds of megabytes of data with instant optical access. The whole of Hutchinsons encyclopaedia fits on to one disk. This interactive system is a unique aid for Education, Business or Leisure. The future is here!

PACK CONTENTS AS STANDARD * Amiga CDTV Player * CDTV Keyboard * CDTV 1411 3.5" Disk Drive * CDTV Infra Red Remote Controller * CDTV Wired Mouse * CDTV Welcome Disk * Manuals * Fred Fish CDTV Disk

INDI VALUE ADDED FREE * Lemmings CDTV (£34.99) * Blues Brothers (£12.99)

Pipemania, Populous, Kickoff 2, Space Ace.

PRICE CRASH £399.99

PACK AS SHOWN £329.99

MULTI MEDIA PACK WITHOUT INDI VALUE ADDED £329.99

INDI PRICE

CDTV CONNECTS DIRECTLY TO YOUR TV SET

AMIGA CDTV ACCESSORIES



THE BRICK - ETTÉ
Just plug in the brick - ette and use any wired Amiga compatible joystick, mouse or trackball device on the Commodore CDTV. The built - in 8 - bit Micro Processor gives the Brick - ette big smarts in a tiny package and makes it easy to use just plug into the remote port and it is ready to go with real time mouse or joystick movement on your TV. No loading of driver programs or software. No switches for mouse or joystick. Special settings (with remote) allow you to blast away with three rapid modes & dual fire buttons. Comes complete with Amiga Micro switched joystick.
INDI EXCLUSIVE £49.99 (with two joysticks £59.99)



AMIGA CDTV EXTERNAL HARD DISK DRIVE

You've got the CDTV, you've got the keyboard and the floppy disk drive - for a total computer solution all that's needed is an ultra fast hard disk drive. The CDTV - HD unit boasts a massive 85 Mb of hard disk storage with lightning fast access times through its SCSI interface. The unit comes complete with Workbench 1.3 and all necessary cables.



If you are thinking of buying CDTV or already own one you'll be pleased to know that INDI stock all CDTV accessories and software that are available from manufacturers. We believe in CDTV and we therefore continue to support this exciting product. You will always have a source of product for your CDTV from INDI.

- L to R**
 CDTV Encore SCSI Controller + Internal Mount **£109.99**
 CDTV Internal Genlock **£149.99**
 Black 1084S Colour Stereo Monitor **£189.99**
 (When purchased with CDTV Multi - Media Pack) **£179.99**
 CDTV Remote Mouse **£49.99**
 Scart TV / Monitor Lead **£14.99**
 (inc Stereo Phono Lead)
 Megachip - 1Mb Upgrade Chip RAM Upgrade for CDTV **£159.99**
 CDTV Trackball **£69.99**

INDI PRICE

£299.99



BLACK 1084S MONITOR
At last the CDTV Monitor you have been waiting for. The original and best selling colour stereo monitor from Commodore is now available in black to complement your CDTV.
INDI PRICE £189.99 (or £179.99 when purchased with CDTV Multi Media pack)

AMIGA CDTV SOFTWARE

SEE THE JAKKI BRAMBLES PAGE FOR DETAILS OF THE INDI SOFTWARE CLUB

EDUCATION AND LEISURE	Mud Puddle £34.99	Classic Board Games £34.99	Guy Spy £29.99
Advanced Military Systems £29.99	My Paint £29.99	Dinosaurs for Hire £14.99	Cover Girl Poker £24.99
Men in Motion £29.99	North Polar Expedition £49.99	Hounds of the Baskevilles £29.99	Logical £25.99
Guinness Disc of Records £34.99	Paper Bag Princess £34.99	Psycho Killer £29.99	Prey £34.99
Animals in Motion £29.99	Scary Poems for Rotten Kids £39.99	Sherlock Holmes £39.99	Curse of Ra £24.99
Amateur Fine Arts £34.99	Tale of Benjamin Bunny £39.99	Consulting Detective £29.99	Space Wars £29.99
Fruits & Vegetables £34.99	Tale of Peter Rabbit £39.99	Sim City £29.99	MUSIC
Flowers & Shrubs £34.99	Thomas's Snowsuit £34.99	Trivial Pursuit (PAL) £49.99	Music Maker £34.99
Indoor Plants £34.99	Moving Gives me Stomach Ache £34.99	Wrath of the Demon £29.99	Remix £29.99
Outdoor Plants £34.99	Barney Bear Goes Camping £29.99	Team Yankee £34.99	Karaoke Fun Hits I £14.99
EDUCATION	Asterix English for French I £34.99	Raffles £34.99	Voicemaster + Microphone £39.99
Primary School - Under 5's £24.99	Japan World (PAL) £49.99	Prehistorik £34.99	Voice FX £19.99
Primary School - 6 to 7 £24.99	NASA, the 25th Year £19.99	Snoopy £34.99	REFERENCE
Primary School - Over 7's £24.99	Fractal Universe £34.99	Town with No Name £29.99	American Heritage Dictionary £49.99
Other Hits her First Home Run £34.99	ENTERTAINMENT	Lemmings £34.99	Complete Works of Shakespeare £29.99
Other Hits her First Home Run £34.99	Battlechess £39.99	European Space Simulator £34.99	Illustrated Holy Bible £29.99
Other Hits her First Home Run £34.99	Battle Storm £29.99	Fantastic Voyage £34.99	New Basic Electronic Cookbook £39.99
Other Hits her First Home Run £34.99	Fred Fish (CD PDI) £19.99	Global Chaos £29.99	Timetable of Business £39.99
Other Hits her First Home Run £34.99	All Dogs Go To Heaven/Electric Crayon £34.99	Turrican I £29.99	Timetable of Science £39.99
Other Hits her First Home Run £34.99	Ultimate Basketball £29.99	Turrican II £29.99	World Vista Atlas £54.99
			Dr Wellman £54.99

TEL 0543 419999 FAX 0543 418079

DESPATCH

All orders received by 6pm Monday to Friday are despatched sameday for delivery using our national courier - Securicor. (UK Mainland only). Saturday deliveries are available at a small surcharge. If you are out when we deliver, a card will be left at your home giving you a contact telephone number to arrange a convenient re - delivery.

Delivery queries can be resolved immediately using our on - line computer. Cheque orders are despatched immediately on cheque clearance, usually 10 working days from receipt. A delivery charge of £5.00 is made per item unless otherwise stated.

WE ALSO ACCEPT B.F.P.O. ORDERS (DUTY FREE) CARRIAGE CHARGE AT UK POSTAL RATES.

HOW TO ORDER

BY POST - Simply fill in the coupon below.
BY PHONE - phone lines open 9.00am - 7.00pm Mon - Fri, 9.00am - 4.30pm Sat. - where your call will be answered by one of our INDI sales team. After 7.00pm each day your call will be answered by answerphone. If you would like to place an order have all the details at hand including credit card. All offers subject to availability. Prices correct at time of going to press. May we suggest you call before ordering.

SEND YOUR ORDER TO:

**INDI DIRECT MAIL
1 RINGWAY INDUSTRIAL
ESTATE,
EASTERN AVENUE,
LICHFIELD
STAFFS. WS13 7SF**

AS0793

Please send.....
 1).....
 2).....
 3).....
 4).....

Price..... + Delivery.

I enclose cheque/ PO for £.....
 or charge my Access/ Visa No.....

Expiry...../...../.....

Signature.....

Name.....

Address.....

Deliver to if different.....

Daytime Tel.....

Postcode.....

WELCOME



The editor, Cliff Ramshaw, gives his penny's worth...

Bad news is in no short supply this month. On page 5 you'll find full details on Commodore's dire troubles, along with an explanation from UK main man David Pleasance, who remains steadfastly optimistic about the company's future.

For DMI, better known to us as HB Marketing, the future is a thing of the past. The tale of the demise of one of the biggest distributors of Amiga software is told in the story to the right.

But, hey, it's not all bad! Our main feature this month gives practical advice on how you can make real money with your Amiga (perhaps you'll have more success than Commodore), and gives valuable hints and tips on dealing with the tax man and your bank manager.

Keep your comments on the mag and the Amiga coming – it helps us to keep improving.

Direct Marketing down

Direct Marketing International PLC has gone into liquidation.

DMI PLC was the parent company of HB Marketing, long-standing distributor of serious Amiga software. DMI PLC was put into liquidation on 21 May following a shareholders' meeting. A creditors' meeting on 3 June ratified the appointment of Begbie Norton as the liquidators. HB Marketing itself then went into liquidation on 11 June.

Former managing director of DMI Keith Howell told *Amiga Shopper* that one of the primary reasons for the company's failure was a major

accounting problem in the company's leisure development area. DMI, he said, was working in a contracting market. The entry of Micro-PACE into the Amiga peripheral and software distribution network only served to offer more competition to the beleaguered DMI.

Howell assures us that not too many customers will have lost money – the liquidators put the figure at around 50. Customers who have sent money to DMI but not received their goods should contact the liquidators Begbie Norton on ☎ 071 430 2321 as soon as possible.

Howell himself is starting a new company, Visual Products. Among other things, the company is to represent RocTec in the UK, and will be distributing their video graphics products. The first of these is to be the new version of the *RocGen Plus*, which is now compatible with the A1200. Visual Products assure us that more exciting developments are on the way. Visual Products can be contacted on ☎ 0494 890601.

Products previously distributed by DMI or HB may now become available through other companies such as ZCL, Silica, Meridian and Mico-PACE.

Clip art rides into town

Diskotech have released a two-disk collection of clip-art entitled *Western Movies*.

The collection contains 2,300 individual graphics and ready-made animations for use in packages such as *Deluxe Paint*. Its images are presented in the correct scale, colours and detail to enable the user to create miniature Western "movies". The company claim that just about any scene from your favourite Westerns can be created from the supplied graphics. *Western Movies* costs £15 from Diskotech ☎ 05912 242.

Western Movies – a collection of graphics and animations bound to appeal to American cowboy Bob Liddil.



A600 AT ROCK-BOTTOM PRICE

Commodore has dropped the price of the stand-alone A600 to £199.99.

The two packs in which it is also sold have both been reduced too. *The Wild, Weird & The Wicked* pack, containing *Deluxe Paint 3* and three games, is now £229.99, while the *Amiga 600 HD Epic* pack, with *DPaint*

3, *Trivial Pursuit*, a word processor and three other games, is £349.99.

David Pleasance, Commodore's General Manager, Sales and Marketing, commented: "For hardly any more cash than a console you can have a brilliant games machine with genuine computing power."

The price puts the A600 very much in the position of C64 of the '90s – a cheap and cheerful entry-level computer. The price drop also forms a significant part of Commodore's recent \$65 million stock write-down (see story, page 5).

Commodore ☎ 0628 770088.

CD TITLE FROM ALTERED IMAGES

Altered Images have released a CD title that aims both to entertain and educate.

Based on the book *Alistair In Outer Space*, the CD of the same name will work with both the CDTV and Amigas fitted with the A570 CD-ROM drive.

Rather than going for a disc that relies heavily on digitised still images, the makers have included a number of animations as well as a narration facility. Features of the disc include: 26 animated pages, an illustrated index, interactive pages with hidden educational games, the facility to speak words and sentences, square puzzles, a colouring book and a card game.

Alistair In Outer Space is aimed at 5 to 9 year olds and costs £24.99. For more information call Altered Images ☎ 0234 340722.

Also available from the company is a set of AMOS routines to enable programmers to control a connected CD player. The routines provide facilities to play and halt tracks, pause tracks and control the CD player's volume. Also included is a program which acts as a conventional interface to a CD player, demonstrating the use of the



Alistair In Outer Space on CD – you've read the book, now's your chance to play the computer game.

The AMOS routines are available on disk for £4.95 from Altered Images.

Omega sound

DIY hardware buffs will be pleased by Omega Projects' move to release their Amiga peripherals in kit form.

Omega Projects' products include *Sound Trap* (a sound sampler), *Mini-Midi*, *Mix-It* (audio mixer), a 512K RAM expansion, a ROM switcher and *Sound Enhancer Plus*.

The first of these to be released in kit form, coming with all necessary parts, a printed circuit board and full documentation, is *Sound Trap 3*. It costs £19.99 plus postage and packaging, and is available from Omega Projects ☎ 0942 682203.

One stop CD shop

Capri CD Distribution have committed themselves to selling every single CDTV title available.

The company, based in Marlow, Buckinghamshire, is headed by Richard Gandy, chairman of the National Association of Specialist Computer Retailers. A full catalogue of titles is available on request. Capri ☎ 0628 891022.

Alleged cyberpunk nicked

A computer user has been arrested for allegedly distributing pirated software via a bulletin board.

The arrest follows a raid by New Scotland Yard's Metropolitan Police Computer Crime Unit in conjunction with FAST, the Federation Against Software Theft. New Scotland Yard issued the following statement: "Officers of the Metropolitan Police Computer Crime Unit in association with FAST and with assistance from computer companies Nintendo, Sega and Commodore this morning executed a search warrant under the Copyright, Designs and Patents Act 1988 at an address in Cheshunt.

"A 19-year-old man was arrested in connection with the alleged unauthorised sale of computer software. The allegation concerns the unlawful sale of computer games software through a computer bulletin board. It is alleged

that the pirated software was of a sort not yet generally released in the UK.

"A large amount of computer equipment and documents were seized. The man is being held in custody at Cheshunt Police Station. Enquiries continue."

FAST's chief executive Bob Hay added: "Bulletin boards have been responsible for creating an open forum for computer users to share a wealth of information and ideas. Unfortunately as with all great ideas, there's always a group of people with a 'vandal' mentality that will look to ruin things. Blatant abuses of bulletin boards in terms of introducing offensive material, illegally copying other people's work and spreading viruses only serve to degenerate the quality of service for everyone else."

FAST ☎ 0628 660377.

STARS FALLING IN PRICE



Star have announced price reductions on two of their low-cost colour dot matrix printers.

The reductions form an attempt by Star to consolidate their position as leading manufacturers of colour dot matrix printers in the UK, and to enable their colour printers to

compete more effectively against monochrome dot matrix printers.

The two machines affected are the 9-pin LC-100 Colour, falling from £257.33 to £233.83, and the 24-pin LC-200 Colour, falling from £410 to £391.28.

Star Micronics ☎ 0494 471111.

AMIGA HELPLINE MOVES

The Amiga helpline, a four-year-old organisation that aims to solve members' Amiga problems, has moved to new premises.

The move comes as the organisation opens up another membership section, the 24-bit Club, which is for people working with true-colour cards. Membership costs £20, for which you get free access to over 10,000 backdrop and texture map images. Free access is also given to the club's 3D object library and advice service.

Membership of the Amiga Helpline also costs £20. It provides free access to PD software, clip art and fonts, as well as replies to technical queries. You can join both clubs before 1st September for £35.00. Send a stamp to Amiga Helpline & 24-bit Club, 6 Skirsa Square, Unit 1, Glasgow G23 5DW.

ARK's jungle



High-quality plant images from ARK.

Applied Research Kernel are to sell a range of high-quality plant images, digitised at 18 bits in resolutions up to 1,200 x 800 pixels.

The images are available in a variety of graphics formats, including IFF, HAM and JPEG. They can be used independently, or in conjunction with the company's *Plants For All Seasons* database system. Each image costs between 20p and 60p, depending on quality. Contact ARK ☎ 0983 551 496.

Subtitles on every page

Zen Computer Services have launched an Amiga-based subtitling system.

Euro-Titler, as it is known, has already seen service with Granada TV, in the programmes *Disappearing World* and *World In Action*. Now it is available to the public.


The subtitle captions can be edited on the Amiga, and, with the aid of a genlock, previewed over the source video. When it comes to the on-line stage, the captions can either be output directly from the Amiga or downloaded to an Aston 4 caption generator which is controlled from the Amiga.

Timing can be accomplished by a software pseudo-timecode generator, or via hardware. Either an external card or Zen's VITC/LTC timing card can be used.

Euro-Titler can import and export ASCII text, and produces one- or two-line captions which can be boxed if

required. Standard Agfa Compu-Graphic fonts can be used and anti-aliased. A superior version of *Euro-Titler*, called *Euro-Titler Broadcast*, also has Aston 4 support

and external keyer control. It costs £380, whereas *Euro-Titler* costs £180. The VITC Internal Reader Card for £450. Zen Computing Services ☎ 061 793 1931.



If I had one of these in the office, perhaps I wouldn't have to write this myself.

Cheap typefaces available

A CD-ROM containing 1,000 typefaces has been released by CD Enterprises. Called *Serials Typecollection Version 3*, the disc contains typefaces in PostScript Type 1 and TrueType formats.

The price of the disc is £410, meaning the fonts cost 41 pence each. Alternatively CD Enterprises will sell you typefaces on floppy disks: a minimum of 12 for £60.

The collection contains Serif, Sans Serif and Decoratif faces, as well as 64 TopTypes for headlines and titles. Both screen and printer fonts are included. Call CD Enterprises ☎ 0457 865971.

STATESIDE

Amiga Shopper's own American cowboy, Bob Liddil, follows up last month's story about the finances of the Big C in the US.

Rumors concerning Commodore America's impending demise are flying like bats on a warm summer night. One story even has Commodore filing bankruptcy in Pennsylvania. Another rumor, that Commodore is cutting costs at every opportunity, seems to be true, as witnessed by the sacking of its sales force, reported last month, and its recent "invisible man" imitation at America's premier consumer electronics and computer showcase, CES.

The mega-giant Consumer Electronics Show in Las Vegas saw long time Amiga manufacturers such as Gold Disk and others show up without a single Commodore support product, old or new. Anyone interested in the Amiga who attended CES would have gone home with the distinct impression that our favorite computer is headed for extinction. The only Amiga to be found on the floor was in the NewTek display and it was not sporting a Commodore emblem, but a NewTek label. Commodore had a very small office type meeting room, but not much else in the way of visible presence.

In fairness, many of Japan's giant consumer electronics manufacturers such as Toshiba and Panasonic were also either absent or dramatically scaled down in booth space. But how can Commodore ignore one of the largest Consumer Electronics shows in North America?

Good common sense, actually, if one examines the facts. And the facts are: the outfit's losing money,

and it needs to find ways to conserve a diminishing cash flow.

Here's how the America OnLine commercial bulletin board service's financial news wire described Commodore in crisis.

On May 28, Commodore International Limited reported a net loss of \$177.6 million, or \$5.37 per share on sales of \$120.9 million for the third fiscal quarter ended March 31, 1993.

This compares with earnings of \$4.1 million, or \$1.12 per share on sales of \$194.6 million in the year-ago quarter.

For the nine months ending March 31, 1993, the net loss was \$273.6 million, or \$8.27 per share, compared with net income of \$49.5 million, or \$1.47 per share in the same period of the prior year. Sales for the nine months were \$517.2 million, compared with \$770.3

million in the year-ago period.

Overall, the sales decline of almost 40 percent for the quarter was primarily due to prevailing economic softness in all of the company's major markets, especially Germany. There was also significant pricing erosion for the company's older Amiga models and PC products. Unit volume of Amiga products declined 25 percent, while Amiga revenues declined over 45 percent. PC unit volume increased 30 percent, but revenues increased only slightly from the prior year. C64 computer sales were nominal in the quarter. The unit sales decline and severe pricing erosion during the quarter, primarily in the month of March, had a substantial adverse effect on profitability for the March quarter.

In light of this significantly changed business environment, the company re-evaluated projected inventory values and determined that writedowns of \$65 million were required to reduce inventory, including the older Amiga products, to current estimated net realizable value. In addition, the company made a

provision of \$70 million for special pricing and promotional allowances, additional restructuring costs, and asset writedowns.

Not that Commodore is in a state of panic over this. Irving Gould, chairman and chief executive officer, stated: "We are extremely disappointed with our results for the first nine months of this fiscal year. We believe Commodore's technology, brand name and distribution network continue to have significant value and we are exerting all of our efforts to restructure the company to take advantage of these values during this period of severe difficulty."

All this was backed up by accountant's sheets and such [see main story, page 5].

business. Somebody has messed up, but nobody knows who.

It's all a tangled mess of financial reports and figures. It's enough to make a cowboy's hat fall off trying to figure it all out. Attempts to contact Commodore for comment, as usual, were an exercise in futility. What does all this mean? Is the Amiga about to join the Dragon and the TRS-80, the Sinclair, the ADAM, and countless other machines in that great computer pasture in the sky?

Probably not, the reason being, in America, at least, that NewTek and the Video Toaster are married to the Amiga. The Toaster support industry with all its paint programs and font programs and rendering programs is the heartbeat of American Amigadom. No matter how many times Commodore seem to have shot themselves in the foot, it should be remembered that the USA

is in the grips of a major recession right now and high-powered graphics-oriented computers are a low priority with the average consumer, who is probably more interested in a passive Super Nintendo, or Sega Genesis, than in an interactive

system. With the Amiga game base eroding daily to virtual non-existence, and the business base not there at all, it makes perfect sense for Commodore to show a minimal face at CES (saving \$50,000 or so) and concentrate on the stronger markets. That strategy concentrates funds on targets that have the highest potential to return a profit.

An old Texas cowpoke once told me, concerning ranching, that if you want to be successful, you have to feed the cattle on the greenest grass and bring them to the market where the prices are the highest. Well, the green grass is the new chipset and the Amiga is held in highest regard as a graphics generation platform here in the USA. So maybe Commodore have been listening to my friend Tex.

As for filing Chapter 11 (protective bankruptcy in the US), I don't believe a word of it. As a matter of fact, I've bet against it. So if they file for reorganization, it's going to cost me enough Dr Pepper (standard betting unit among Amiga cowboys) to float the QE2.

Well, it's time to go. We're going to skip the "whoopie ty yi yay" this time. Math and economics give me a wicked headache. (Exit, strolling off into the sunset, swilling Dr Pepper and chewing aspirin.) See you next month - with better news, I hope. **AS**

"Is the Amiga about to join the TRS-80 in that great computer pasture in the sky?"

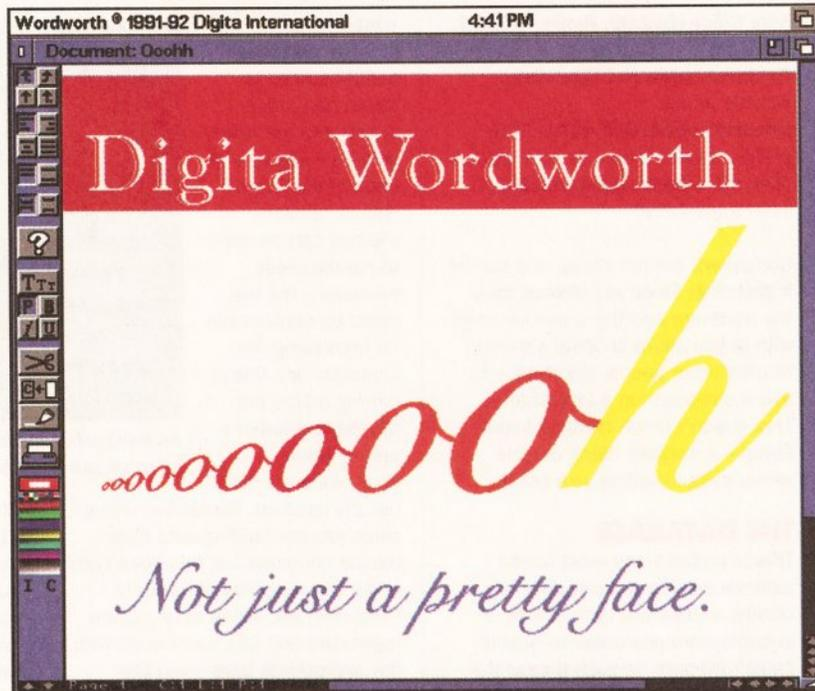


The CES show in Las Vegas, probably the biggest computer show in the US, had nary an Amiga in sight.

You have to realize, of course, that all this was designed to provide information to someone wishing to buy Commodore stock at a local broker's. Still, one has to wonder. A loss of \$273 million in nine months of one year versus a profit of \$49 million from the same period a year ago is a major malfunction even in "big"

AGFA
VERSION

Nine reviewed One winner*



* Word processor roundup, Amiga Shopper, May 1993

(Just thought you'd like to know)

If you want to know more
about award-winning Wordworth...



Voted Best Word Processor
"A good length clear of the field"

"The ultimate in word
processing power"

Voted Best Word Processor
"Inspirational, that's the word"

or Agfa Compugraphic
font and clip art collections...

Genuine Agfa Compugraphic Font Collections			
AGFA	Pride And Presentation	20 fonts	29.99
	Classic Collection	25 fonts	39.99
	The Reference Library	50 fonts	69.99
IntelliFont			
Each collection includes the Digita font disk creator for WB2.04+			

call 0395 270273 or write to Digita FREEPOST Exmouth EX8 2YZ England



Digita International Limited Black Horse House Exmouth EX8 1JL England Telephone 0395 270273 Facsimile 0395 268893

—A member of the Digita group—

Digita, the Digita logo, and Wordworth are registered trademarks of Digita Holdings Ltd. Scalable type outlines are licensed from Agfa Division of Miles Inc. Agfa is a registered trademark of Agfa-Gevoert, AG. IntelliFont is a registered trademark of Miles Inc. Digita Holdings Ltd acknowledges that all registered and other trademarks used in the text of this advert are the properties of their respective companies. Whilst every care has been taken to ensure that the information provided in this advert is accurate, Digita Holdings Ltd cannot be held liable for any errors or omissions that may have occurred. Sold subject to standard conditions of sale. E and OE.

MAKING

Your Amiga is not just for fun. Put it to work for you and your hobbies or interests, whatever they are, could start making you money. The ideas covered here are realistic businesses you can run as either a second job or as full-time work.

If you're starting out in business, of course, the last thing you want to do is spoil a good idea by being badly prepared, so we've got some advice on the business side of things too – raising finance, surviving debt and coping with tax, plus the pitfalls you might face and how to overcome them. Don't forget to take advantage of any local opportunities as well – your Job Centre will put you in touch with a local TEC (Training Enterprise Council) where you will get more advice on grants, free training and the Enterprise Scheme.

So, what profitable and rewarding market niche is waiting for your talents to make money out of it?

Business Services

Required software: Spreadsheet, Database, Document processor

Recommended: *The Works Platinum* (£69.99, Silica ☎ 081 309 1111); *Gold Disk Office 2* (£49.95, Silica);

Whatever you want to use your Amiga for, it could be making money for you! Mark Smiddy explains how, then profiles people who are already doing it.

Mini Office (£42.99, Profile ☎ 0295 252422)

Required hardware: Hard disk, reliable printer

Recommended: GVP 42Mb SCSI (£299, Silica); 24-pin or laser printer (See the adverts in this issue for what's available)

Computers are not cheap and can be frightening. Since you already have the hardware and the expertise to go with it, you are in an ideal situation to offer other people the chance to use a computer on a time-share. That doesn't mean hiring out your setup – it involves hiring out the whole thing including your brain.

THE DATABASE

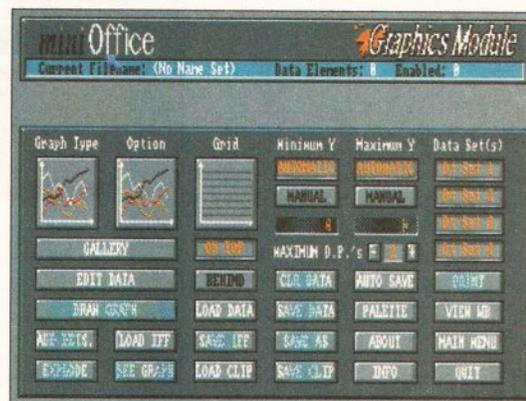
This is probably the least useful external service you can offer to clients, unless you tie it in with a suitable word processor to handle basic mail-outs. In such a case the service you could offer your clients would be to hold each of their customers' details on file, perform the mail-merge, supply and address the envelopes and handle the actual

posting out.

The database could be used to target just those customers the client wanted – say by area code or customer type. A similar method can be used to handle press releases – but you could be responsible for organising the contacts, and this is drifting a little into the Public Relations arena, where specialists are more usually involved. Remember though, since you are holding data about people on computer, this does come under the auspices of the Data Protection Act. Make sure you are registered and fully conversant with the appropriate laws – you can contact the Data Protection Registrar on ☎ 0625 535711.

THE WORD PROCESSOR

Word processing is central to any



An integrated business package like Mini Office may have all you need to set up an integrated business...

business – no matter how small it is. Business flyers, headed notepaper and advertisements are covered under DTP, but more down-to-earth things spring to mind. As already mentioned, there is a possible tie-in with the database to mailshot a lot of people. But what about just basic secretarial duties? Your client could dictate a letter by telephone, you could record it on an answering machine, then you could type it,

DOWN TO BUSINESS

Before even thinking about starting up in business you should first consider your current situation and what you have to lose. Even if you're already out of work, going into business is a bold step which you should think long and hard about. Listening to some of the real-life success stories (and the occasional banking advert) can make you think it's easy. It's not.

Many small businesses fold within their first 12 months and many more after just two years. Those early days are so crucial, anyone who can survive them is likely to survive a stock-market crash. It doesn't just happen to the smaller business either – examples like Alan Bond, Robert Maxwell and the Tyneside-based Swan-Hunter shipyard prove it can happen to anyone who gets lackadaisical, greedy or just plain unlucky.

Being self-employed and running your own business takes time and commitment. Many

employed and unemployed people think the self-employed have it easy because they can set their own hours, work when they choose and claim everything back in tax. There is a certain amount of truth in this – but a lot depends on the type of business, and on the whole, to make a success of your business you've got to work at least as hard as in a "normal" job.

One-time self-employed programmer Toby Simpson explains candidly: "I nearly went bankrupt because I couldn't get out of bed in the morning. I just didn't have the drive to put the hours in." Toby, now head programmer for Cambridge-based software house Millennium, finds the 9-to-5 rigidity of full-time work more suitable for him. You've got to be a self-starter to go it alone.

THE BANKS

Just about any bank will offer some sort of financial support – but the range of services varies considerably. (So does what you get charged for them!) Your business accounts need not be held at the same branch or even the same bank as your private accounts, but it helps. However, just because the high-street banks are in competition

with each other doesn't mean they don't talk to each other. Make sure you keep your private accounts in order for at least six months before you approach the manager with a great money-making scheme. No matter how worthwhile your suggestion may be, a good credit record is an essential starting point.

Bank managers have a dreadful reputation, but in reality they are just human beings. (I have this on the best authority – one of them assured me it was true, and they're never wrong.) The secret of their power is... psychology! Bank managers, like many high-powered professionals, like to exude an air of superiority. They worked hard to get where they are and they want you to know it!

When you stroll into the manager's office, you will be met by a huge, well-organised desk and a small, very uncomfortable chair to sit on, in marked contrast to the manager's huge, cosy one. All this is designed to make you feel small. The desk is a barrier – the larger and bulkier the desk, the bigger the statement of superiority. It keeps you that much further away and makes the person sitting behind it feel safe and secure. The manager's close-fitting chair is – quite seriously –

MONEY

check spelling and grammar and send it out the same day. Probably the best way to charge would be by the word (plus a small amount for low-volume work), and postage costs.

This service may seem esoteric, but you may be surprised how many folk could use a part-time secretary – if only they could afford one! This is, of course, a good way to sell the idea to potential clients. A low-cost fax machine is handy to have, so that you can enable your customers to check copy – and you could even offer a fax service as well.

THE SPREADSHEET

Two of the most important parts of business planning are the cashflow projection and the profit-and-loss account. If a business does these on paper, a simple calculating error is tricky to spot and more difficult to fix. Such items can easily be fed into a spreadsheet, reducing the chance of error and making planning easier. This service is invaluable to new and existing businesses alike. It's also quite straightforward to cost out – a cashflow spreadsheet can be charged on a fixed amount for each cell entry. This also gives your customer a good guideline of how much the job will cost in advance.

It doesn't have to stop there though. You can offer to give the

customer more than one example sheet with slightly changed variables to see how things pan out given different scenarios. Since the spreadsheet is simple to update, it's much quicker for you to do – and you can make a killing with each different projection. These could then be offered as plain-paper printouts with a graphing option available at extra cost – or as part of a package price. Don't forget though, these extras cost in printer consumables such as ink cartridges, toner or ribbons, so don't undercharge.

SELLING THE IDEA

You could start by advertising in the local TEC and possibly at your local Chamber of Commerce. After that, you could spread your wings further afield by mailing local small businesses and possibly advertising in the local papers. Be professional and you will attract a lot of customers. Premises are not essential in the early days because you can operate the service by mail –

if it takes off, a small office in a government-run Business Enterprise Centre should be sufficient.

Presentation is a key to success here. For instance, answering the phone with a staccato "Hello, yes?"



If you're offering database or DTP services, a hard drive like this GVP 42Mb SCSI drive is a definite plus.

projects the image of a two-bit outfit. You mean business, so try to sound pleasant and friendly: "Western Business Services, Mark speaking. How may I help?" If you're in a rush, just give the company name or initials: "WBS. Can I help?"

Warning: since you are offering a professional service, you are legally

responsible for any errors and may be held liable. Get insurance to cover you for this, just in case.

Desktop Publishing

Required hardware: Any Amiga with 2Mb RAM; high-spec printer
Recommended: 68030-based machine (that is, A4000/'030 or accelerated machines) with 4Mb RAM; Canon BJ10ex Bubblejet printer (£299, Canon ☎ 081 773 3173) or Oki OL400 Laser printer (£549, Oki ☎ 0753 31292)

Required software: DTP package
Recommended: Pro Page 4 (£199, Silica ☎ 081 309 1111)

It has to be said few people consider the Amiga a machine worthy of being called a DTP engine, considering the more traditional Macintosh. Andrew Hinton of the DTP Bureau in

Nottingham disagrees: "I've been a printer for 16 years. When we made the change to computer hardware a Macintosh system cost over £18,000 and the Amiga just £1,500 – which would you choose? Besides, the Apple Centres were less than helpful when compared to the patient

Win a brand-new Canon BJ-10ex bubblejet printer! See page 122

reminiscent of the womb and gives a comfortable feel. You on the other hand are in totally unfamiliar surroundings and probably feeling very nervous – so your presentation will be instantly shattered.

To be fair, many larger banks now make themselves at least seem more accessible and employ a "Business Adviser" at their larger branches. This person is trained to be sympathetic and will probably greet you in a sectioned-off area of the main lobby. In this way the bank are meeting you on common ground and will most likely do so without any visible barriers such as tables; if a table is used, it will probably be positioned off to one side. Of course, if you want more privacy, they will be only too pleased to accommodate.

When you make the initial approach, let the adviser know you mean business by dressing smartly. A new suit, however, is extravagant, totally unnecessary and, if anything, counterproductive. Remember, this isn't a job interview – so don't treat it like one. If you have a great, money-spinning idea, the bank will want your business as much as you want an account.

Give yourself a few minutes to get settled in.

Chat about something unrelated at first – a banal cliché about the British weather is a good way to start. At the first meeting, you'll probably be given some brochures about the bank and its services; at a second meeting you should discuss these first and clear up any questions. Once you feel at ease, study the adviser's posture. This is an ideal time for you to "size up" the adviser – so take the opportunity. You don't need to be an expert on body language to look for a few tell-tale signs – like the ones just described with furniture. If you have the adviser's attention, he or she will sit forward and study you. You should relax and try not to cross your legs or arms – this is a defensive posture which may be interpreted as lack of confidence. (If you feel like crossing your arms, that interpretation may not be so wrong.)

If you feel the adviser is trying to give you a casual brush-off, get in a bit closer. If he's using a desk as a barrier, lean on it, or better still make an excuse to get on the adviser's side – perhaps to point something out. This will put him on edge, and therefore make him more alert. Use this as a last-ditch ploy to make yourself heard – used wrongly it will destroy any confidence. Never use this method on a bank manager or assistants, and

if you're male don't use it on females – the line between psychological power games and sexual harassment is all too easy to cross without meaning to.

FINANCE

Financing any business is an essential part of getting started and expanding on what you already have. If you can afford to get the business going with what you already have, then do so. There's no point going out and treating yourself to a new Amiga 4000, PostScript laser printer and 104Mb hard disk if your existing setup will do. But no matter how well prepared you are, be wary of the unexpected and have something set aside to cover it. For instance, if your machine suddenly breaks down you could find yourself stumped until it gets repaired – or worse still, have to replace it.

The old Enterprise Allowance Scheme – with the £1,000 floor – has now been replaced by a much fairer, if more complex, scheme, and you won't necessarily have to borrow anything. Details of this scheme and other options are available from your local TEC, but for now let's look at a few ways of raising capital – cheapest first.

continued on page 16

and friendly Amiga dealers.

"Until very recently we used Amigas for all the colour separation work – because they were better at it than the Mac. However, we had a rethink when some nice person waltzed off with all the hardware. These days the Mac is actually better than the Amiga – but that's only because of the bugs in *Pro Page 3* and *4*. We still use *Pro Page 2.1* for a lot of the work, because although it lacks features of the later versions it is more reliable – I don't know what Gold Disk are up to."

If professionals think *Pro Page* is better than a system costing almost £1,000 for the software alone, it must have something going for it. The team producing *Junior Sports Report* (see page 20) lacked the budget and expertise to use the Mac, but on a minuscule budget managed to produce a viable, good-quality magazine. You could do it too. How




Any business where you have to produce finished products demands a good printer like Canon's BJ-10ex.

many times have you walked into a local shop and seen those awful handwritten or stencilled notices? The average shopkeeper can't afford to employ a professional printer who specialises in large print runs – and that's where you can come in with typesetting to order. The hard fact is, the average person could not tell the difference between the 360 DPI (dot-per-inch) resolution of a Canon Bubble Jet and the 4,000 DPI of a Linotronic imagesetter. Even if they could, they probably wouldn't care.

This works in your favour because there is a good market for made-to-order typesetting. Cafés, shops, pubs and restaurants need everything from notices to menus, and they will be prepared to pay. A menu for instance is most expensive to set up, but once it is saved, minor changes are easy to make.

If you are offering a bespoke typesetting service, it is an advantage if you can give your customers a complete job. Short-run orders (reproduced on a photocopier from master artwork) may be used on counters or even hung on the wall. But paper tears and gets dirty very quickly under such circumstances, so find someone to laminate the final sheets in plastic. Smaller local printers may do this for you – it doesn't cost much and only takes a matter of minutes in a custom-built machine.

Business cards and letterheads are something for the more professional customer – but remember, there are machines in most city centres and even motorway service stations where Mr Average can get a 100 cards for a fiver (or so – the price varies widely). Inside many of those machines... is an Atari



The Amiga boasts DTP packages like Pro Page that rival those available on much more costly platforms.

ST! Your Amiga can do at least as well – but you'll need to be cheaper and better at it. The machines only offer a few standard designs, so your design expertise can be the major selling point. Look at other people's business cards and see what you can come up with. As for pricing: remember, you'll probably have to pay to get the artwork printed on heavy card and guillotined. A local "instant print" shop is a good place to start – provided you don't give them the impression you're trying to steal their business!

SELLING THE IDEA

The key to success here is in the quality of your advertising and production. Everything you do says something about how good you are – and in the case of a menu, say, a lot of people are going to see it. Try offering a couple of local cafés or restaurants the service at a discount if they let you pop a *small* advert somewhere on the page.

A personal approach is a good way to start. You'll be surprised how

easy it is to convince people if you have something they want and they think they're getting it cheaply. Don't walk in cold though – take some samples of different designs and perhaps with various clip-art. Make up a dummy menu in a plastic lamination and show them the advantages it has over their existing system.

Video post-production

Required hardware: Genlock

Recommended: (Check the adverts in *Amiga Shopper* for one in your price range)

Required software: Titling system; art package

Recommended: *Alternative Scroller 2* (£50, Alternative Image ☐ 0533 440041); *Deluxe Paint 4* (£90 Zone Distribution ☐ 081 7666564)

Others: 8mm or Hi-8 video recorder; VHS or Super-VHS video

Home movies shot on 8mm are a thing of the past. The format is expensive and messy to use – but home movies haven't died out! If anything, they are more popular than ever before, thanks to the invention of the camcorder and some mesmerising TV shows. We love to see each other fooling about – burying grandad at the seaside, catching granny having a nap after dinner with the cat in her lap, junior

Grants: A grant is a gift. It is not a loan and does not have to be paid back. Grants may sound wonderful, but they are deliberately difficult to come by and you will have to fulfil a number of obligations before you can get started. A typical example is a scheme called the Prince's Youth Business Trust, named after its patron, HRH Prince of Wales. Although the Trust's entry conditions are very stringent, they offer discretionary grants up to £1,500 and low-interest loans. To apply you must be unemployed and under 25 or disabled and up to 30, although the rules are being revised all the time.

Overdraft: This is the cheapest form of short-term borrowing. Banks will allow you to overdraw by up to an agreed amount for up to a specified period of time. Such a "facility", although convenient, has its drawbacks though. On top of the interest charges, you may also have to pay bank charges at around 60p to 70p per transaction. In addition, there will probably be a one-off "arrangement fee" (to cover administration), which may be linked to the amount of overdraft required – expect upwards of £50. Overdrafts are short-term loans offered at the branch's discretion, and usually only run for 6

to 12 months at a time. One other thing too: interest is calculated on a daily basis and interest rates can vary a lot in the course of a few months.

Career Development Loan (CDL): This idea was a joint venture between Barclays and two smaller banks. Basically, the banks agree to lend you up to 80% of the cost of training for work. During the time you are on the course and up to three months afterwards, you pay nothing back and the government pays interest charges. After the three month "holiday" expires, you start paying the loan back at the full rate. CDLs are a nice idea, but carry a very high degree of risk since you might not get a job or be able to start business in the specified time. Further information is available from Job Centres, but my advice is give them a wide berth if you're planning self-employment.

Bank loans: These are probably the best way to get started if you are short of capital but have a good idea. A bank loan will usually be offered over a period of months or years and the interest calculated on the sum borrowed at the current rate. This means you know in advance how much you'll be paying back each month, and that makes

budgeting far easier. If you are registered for VAT, you will be able to claim back the VAT on anything you buy straight away.

Leasing: This term applies to the business variation of hire purchase, and for all practical intents and purposes the two are just the same. Leasing sounds great, but the only people who really benefit are the lease companies themselves. The APR (Annual Percentage Rate) on leasing is astronomical – 33% or more is not unusual. The way it works is this. When you sign a lease you in effect borrow the money from the lease company, who in turn pay the supplier. You then "hire" the goods for the terms of the lease – typically 24 or 30 months.

At the end of this time you can either hand the goods back or carry on paying. The advantage of this system is you can claim income tax and VAT back on the payments. On the down-side, you never own the items leased, are usually responsible for insurance and maintenance on them, and cannot modify or sell them. A system called Lease Purchase, as opposed to plain leasing, traces a thin red line bordering on the illegal – it is an unwritten agreement for the hire

taking those first tentative steps, or just loved ones tying the knot.

Camcorders are great at taking the pictures, but let's be honest, who can afford a top-of-the-range Sony Hi-8 with wipes, fades and diddies? The fact is, most folk are perfectly happy with the results from low-cost camcorders. They don't care about colour strobing on Dad's tie – they just want to have some fun with a cheap, re-usable format that will last a lifetime.

But think of the appeal of all the extras that really make video an advance over 8mm. Features such as jog, shuttle and search depend on the VCR, but what about extras

package to add them. *DPaint 3*, supplied with many Amigas, is capable of good animations. Even without this facility, you can even add fluffy borders around the happy couple for a wedding, or some filigree around the star at a christening. It's polish – the finishing touch so many home movies lack.

How two 20-year-olds are using an Amiga to make money from television – see page 92


SELLING THE IDEA

This service can be sold on two levels. First there is the service to existing companies who might lack the relevant hardware or expertise. Professional photographers often double up with a video service – but many have very limited mixing and

someone's treasured master tape! (Like film developers, you'd do well to add a clause on the agreement your clients sign, saying something like "Our liability is limited to the cost of replacement film".)

Advertising is another necessary expense, but it must be carefully planned.

Approach local photographic outlets to see if they will let you leave some flyers in the shop. If you do a door-to-door letterbox drop, keep to middle-class and upper-middle-class areas – the people most likely to have such equipment.



Deluxe Paint is capable of excellent animation or graphics suitable for video title screens and the like.



Modern video recorders like the JVC S6800 EK give you many of the facilities you need for video editing – just add an Amiga for the post-production frills!

added to the video recording itself? We've all seen the kind of video where everything is going well at the wedding reception, when suddenly, during the best man's speech, someone trips, cannons into the bride and brings the whole table down. Wouldn't it be a bonus to add a little on-screen pointer to imply "keep your eyes on this man here..."? Even if you know what's going to happen, it adds to the comic moment.

In addition there's your titling and scrolling credit screens – and you don't need a high-cost software

titling facilities. You can also sell the service to private individuals who have blown everything on the camcorder. Since 8mm video is not compatible with VHS, you can also charge for transferring the film to the full-size format.

This business is expensive to set up – at least in the early days. Video equipment is not cheap, and professionals will expect you to be geared up for Hi-8mm and Super VHS formats. Don't forget your insurance – you could be in deep water if a faulty machine destroys

Music Production

Required software: MIDI sequencer
Recommended: *OctaMED* (v2 was yours on the cover disk of *Amiga Shopper 27* – see page 95); *Dr T's KCS Level 2 v3.57* (£279, Zone ☎ 081 7666564)

Required hardware: MIDI synthesizer, MIDI interface

How much do you think it costs to hire a commercial music studio's services for a few hours – £50? £100? Start at £1,000 and work up from there. This is the predicament facing many would-be music stars. Many lack the talent to succeed in the big time, but some just need a way to make themselves heard, aside from blasting the neighbours

on a Sunday afternoon's practice.

Hippie-favourite Mike Oldfield played every instrument on his hit '70s album *Tubular Bells*. With today's high-tech MIDI synthesisers, you no longer need to actually play more instruments than Roy Castle. All that's required is a good sense of rhythm and a lot of luck.

You can use the Amiga as part of a group, but a less conventional approach is to market backing tapes for solo singers. Stockton-based Microphlyic Music use an Atari ST for their work, but Amiga software is cheaper and easier to use. The idea works like Karaoke: you supply the music on a high-quality, short-play cassette – say 15 minutes per side, with six tracks which the singer can mix and use on stage.

SELLING THE IDEA

A useful suggestion comes from a soloist using pre-mix tapes like these: "I need to be able to find tracks quickly and easily, so it would help if I could flip the tape over at the end of one track to get to the

company to sell you the goods when the lease expires for a small payment.

Secured Loan: A secured loan is only available to homeowners and is probably the worst way imaginable to borrow money – apart from going to a "loan shark". A secured loan will be available at a much lower APR than an unsecured loan – indeed it may be the only way to get the required sum – but there is a catch. Your home is the lender's security. If you don't keep up the payments, you lose your home. Make no bones about it – you and your family will be out on the streets. Treat as you would a school of piranha.

In my opinion, small businesses and those new to the area of self-employment should stay clear of leasing and secured loans. Stick with the bank – the devil you know... In any case, before signing anything, get your accountants to check the details and take any advice they offer.

SURVIVING DEBT

If you see a crisis looming or get into money trouble, tell the bank straight away. A phone call is usually sufficient, but the personal touch helps to

show you're not frightened. Be completely honest. Cashflow problems are a major cause of bankruptcy – under the umbrella term of insolvency – but you'll be out of work and out of pocket just the same. Provided things haven't already got out of control, the bank may be able to give you breathing space. Think of it this way: if you do go bankrupt, the bank and any other lenders will have a harder time recovering any monies you owe them.

Several leaflets on debt and debt survival are available from libraries and the Citizen's Advice Bureau. Although you should always look on the bright side, you may find these a worthwhile read in case the worst does happen. Remember also, you may be able to claim certain benefits (including Income Support, would you believe) if times get really hard.

THE VAT TRAP

VAT is a tax charged on luxury items, goods and services at a percentage rate defined by the government (currently 17.5%, but you never know...). Certain items, such as children's clothes, are "zero-rated" (VAT is charged at 0%) and others are exempt altogether.

Any computer service industry will attract VAT if it meets certain earnings-related conditions. If your business turns over more than £37,600 at the end of any 12 month period, you must register with HM Customs & Excise by law. However, you may also register for VAT on a voluntary basis if your turnover does not reach these limits. Turnover is the amount of money moving through your business, not the amount of profit you are making – and the two can be vastly different.

VAT is a fairly simple tax split into two parts: Input and Output. You charge VAT to your customers at the current rate and claim VAT back from the government on anything you buy for the business. Purchases include things like computer equipment and even the telephone bill. You may also claim VAT back on any equipment you bought before registering, provided it is less than two years old – including your Amiga.

Registration has two main advantages. First, you will save a lot of money because you will not have to pay VAT on anything for the business (strictly speaking, you pay it, then claim it back at the end of each VAT quarter). Second, any VAT you "collect" – that is, charge your customers – can be

continued on page 18

start of another." Of course, it's not always that easy to make sure every track starts at the same point, so timing is a major consideration here. A database could be used to locate songs of similar length from your library and make sure you get the best use of time available.

Cactus Rain's Tim Tucker has another suggestion: "Why not market songs as MIDI files on disk? Once you've done the hard work of mixing and entering the data, less talented folk with better hardware will be able to enjoy them just the same."



MIDI synthesizers like Roland's JX-10 enable you to create music which your Amiga can then manipulate.

PD Software House

Required software: None

Required hardware: Extra disk drive(s)

This is one occupation that's worth it only if it's a hobby you'd be pursuing whether you make money at it or not. At first glance it looks very easy to set up in business and wait for the

orders to come in. All you have to do is obtain a good library of disks – just buy them from other libraries? – and book some advertising. What could be simpler? Well, this is a classic case where bad planning and rose-coloured spectacles cause instant failure. The major problem is competition – the market is already bursting with well-known names all vying for the customers.

In a situation like this, only the large libraries will survive. They can buy their raw materials – blank disks – in bulk, by the thousand, where you

have to make do with a few hundred, and pay more per unit. Similarly, you will have to advertise for a long time before you will convince anyone you are not just a "flash in the pan". So the secret is to offer something the others can't, like the hottest new PD software from overseas. Here again, though, the big established PD libraries have the

advantage, with contacts among Europe's and America's developers and user groups. If you're involved in comms, you might find some goodies on various bulletin boards that haven't been widely distributed yet – but with PD it's only a matter of time, and you need to be familiar with the comms scene to know where to look in the first place.

SELLING THE IDEA

Advertising is very expensive, and it

will make a very large dent in your budget. Remember, if you can only make 50 pence gross profit on each disk, a small monochrome ad in a national magazine costing £100 will require a return of 200 unit orders before the advertising costs are covered. Add to that the cost of telephone, postage, packing and so on, and pretty soon you'll be looking at selling 300-plus disks for every advert before you can even afford to pay yourself.

Remember also the added complication with PD: programs are sometimes released on the condition that the distributors do not make a profit on them – after all, the programmers have done all the work and given it away for nothing. Of course you have to cover your costs and you're entitled to some return for the service you provide, but PD won't make you rich, especially with all the competition out there.

Commercial programming

Required software: Programming language

Recommended: SAS C v6.2 (£329, HiSoft ☎ 0525 718181); AMOS Pro (£69.95, Europress Software ☎ 051 357 1275); Devpac 3 (£70, HiSoft)

Required hardware: Second disk drive

If there is one thing that's certain, it's that the days when lone professional programmers worked feverishly away in attic rooms are long since past. Today, a typical games programmer is no more than

a cog (albeit a very important one) in a massive machine geared to turn out a product. Even major application programs are rarely the work of a single individual these days – although some are still largely credited as such.

A modern game may come on three 880K disks, packed with superbly detailed graphics, sound and music, in hundreds of K of intricate machine code. It has to be said, some programmers are still brave enough to work on their own, but they are few and far between. Nick Brown, for instance, wrote *Pro Flight* for the Amiga on his own time.

The Tornado flight simulation marketed by HiSoft is a superbly accurate simulation of the real thing in terms of flight envelope and behaviour but it lacks the polish a commercial games house would add – and the majority of buyers demand.

So where does that leave the would-be programmer? Forget about games – although they may seem like fun to write, a top-selling game could take five person-years to complete. In the big nasty world of commercial games you will be competing against the likes of Ocean and Team 17 – people with enough clout to knock out Mike Tyson with a feather duster. Fortunately, games aren't the only option. There are over one million Amigas out there, but not everybody is playing games. Create something that fits a niche and you're in with a good chance of making some real money. Niche markets have distinct advantages:

- The big houses are not interested in them because they are a small percentage of all Amiga users.

How you can make money from programming in AMOS – see page 68

used (very carefully) as short-term capital. Voluntary registration should be avoided unless the majority of your income comes from other VAT-registered businesses – it does not affect them. Private individuals have to pay the VAT and that makes you effectively 17.5% more expensive than you would be otherwise.

The following leaflets may come in useful: "Should I Register for VAT?" (700/1/90); "The Ins and Outs of VAT" (700/15/90) and "Filling in Your VAT Return" (700/12/90). All are available from your local branch of HM Customs & Excise.

DOs and DON'Ts

Do identify your strengths and use them.

Do make sure you charge enough for your services. Analyse what your service costs to run, including all the hidden costs such as rent, heating, lighting and telephone rental. If you find yourself charging more than the competition, ask yourself why.

Do look closely at other people competing in your market. Can you improve on their services or give a better rate?

Do think carefully about where you advertise. Local papers can be effective, but are useless if your service is countrywide. Newsagents and local shops, while cheap, are usually a dead duck. Remember too, a business phone line gets a free entry in Yellow Pages – but the line is more expensive to rent. You can always "adopt" your private line rather than go to the expense of having another one installed.

Do get the right insurance. Shop around – business insurance is never cheap, but a public liability suit (if your recklessness causes a death, for instance) could cripple the business and leave you owing for the rest of your life.

Do make a business plan which is flexible enough to leave several "escape routes" – alternative arrangements if the first does not behave as well as you expect.

Do make a cashflow and keep it up to date. Try to identify possible trouble spots in advance.

Do be aware of "seasonal variations". For instance, most marriages take place during the

warmer summer months and a cold winter will be a long one for a specialist video firm.


Don't try anything you are not fully qualified for. There are no second chances.

Don't take on more work than you can comfortably manage. A full order book may look impressive, but if you can't meet the deadlines you could find yourself with cancellations or even fines for breach of contract!

Don't overstretch your budget. You may be able to get a short-term loan or an overdraft, but if an order is cancelled you might find yourself unable to pay it back, and that could mean the whole business going down – or worse, bankruptcy.

Don't re-mortgage your home or get a loan secured on it. If you default on the payments you may lose your house. The security is for the lender's benefit – not yours. If you need a large loan (more than £5,000), ask your bank for advice. There are alternative methods to raise large amounts of cash (business capital) – see your accountant for advice.

Two Smart Masterpieces in Colour



The DL1150 Colour and DL1250 are two smart masterpieces from Fujitsu – the second largest computer manufacturer in the world. Thanks to a unique design, these printers will save you a lot of valuable desk space.

The DL1150 is the smaller model and prints in colour on a A3/portrait or A4/landscape. If you need larger printouts, the DL1250 is the perfect choice – it prints on A2 format.

The DL1250 is monochrome but can easily be upgraded to a colour printer by use of an optional colour kit.

The 24-pin dot matrix technology offers high resolution. Many

resident fonts provide a multitude of printout options. You can easily connect your computer with our printers, thanks to Fujitsu's unique DL-menu. Drivers are available, both for Windows and Amiga. For further information please contact your Fujitsu representative, Amiga-Warehouse, Tel. 0753-554338, Fax 0753-551211 or FUJITSU PRINTER PRODUCTS OF EUROPE, Tel 081-573-4444, Fax 081-813-7371 directly.

**CALL FOR
NEW LOW
PRICES!**

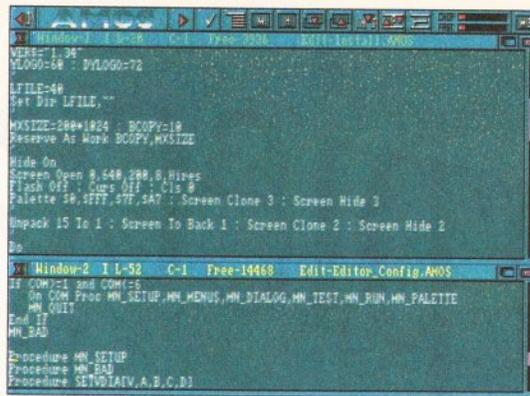
FUJITSU

COMPUTERS, COMMUNICATIONS, MICROELECTRONICS

• Users in those areas are continually on the lookout for something to suit their needs, and they will be prepared to pay for it.
 • People in such niche markets tend to stick together and the message will spread by word of mouth. There will be no need for expensive, glossy advertising – they will come to you.

One of the best inroads into niche marketing is the public domain and shareware scene. This has more sub-divisions than a large orange, but all follow broadly similar lines. Certain PD libraries specialise in certain areas. Since these libraries have become commercial concerns in their own right, they handle all the necessary advertising for you – along with thousands of others.

If you release your software into the public domain, you're allowing it to be copied and distributed for nothing and making nothing from it. Large software houses often place fully-working (but Save-disabled) versions of their applications in the



It doesn't much matter whether you program in AMOS Pro or any other language. It's the result that counts.

PD so people can see it for themselves. Small companies can use the PD to advertise themselves and their products by releasing, say, a small utility, as PD.

New authors are often attracted to the shareware route – but the UK Amiga shareware scene is poor at the best of times. Shareware is like PD, but if users keep the software

they are supposed to pay a "registration fee". Shareware is very popular in the USA, but in the UK and Europe people tend to treat it like PD. Several methods have been tried to encourage people to register and of these the most successful seem to be version upgrades and manuals. In other words, give people something for

registering – a complex shareware program will sell itself if the manual and user-support is good.

As a last resort in self-marketing, you can always try to get the program published on a magazine's cover disk and ask users to register the program if they like it. Although the initial payment will not cover the amount of work involved, you are

guaranteed a wide audience, and with luck the takeup may be enough to cover your costs eventually.

People using the AMOS BASIC system have another option – Licenseware. This is really just a commercial system operating under the auspices of shareware. However, putting cynicism aside, most programmers seem happy with the system. It does, at least, allow part-time programmers to get an inroad into commercial software.

Professional writing

Required software: Word processor
Recommended: Wordworth 2 (£129.95, Digita ☎ 0395 270273); Protex 5.5 (£150, Arnor ☎ 0733 68909)
Required hardware: a printer
Recommended: Star or Citizen 9-pin models (Check the adverts in this issue for prices)

GOING FOR IT!

Junior Sports Report

Take three people and add one Amiga 600. Now throw in a dash of idea and liberal amounts of determination and enthusiasm, and mix thoroughly. Simmer slowly for three months and you have a magazine. *Junior Sports Report* says it all – most of the real businesses here are already thriving and self-sufficient. Here is a story of how one business operates on a shaggy shoestring – without plush office accommodation or even a decent chair between them.

Junior Sports Report is a local sports paper with young people in mind. With the primary focus on football (a North-Eastern tradition) it covers everything from cricket to athletics and judo. Even though the weekly paper is distributed over a wide area, the first issues were produced on nothing more than an Amiga 600 running *Pro Page 3* and printed on a Canon BJ10e.

Latest addition to this surprisingly low-cost setup was a second-hand A500 Plus complete with 20Mb hard disk, on which writer Kerrie Beckett generates all the copy. Kerrie, who has an A-level in English, has no previous experience of computers but is a true sports fanatic. "I threw discs for the county team when I was at school and I love writing," she says. It shows too: *JSR* is a chatty, friendly read, without being twee or condescending – just right for its target audience of teenage athletes.

Production Designer Dave Wilkinson and Photographer John Davis handle getting the copy into the computer. Says John: "Neither of us had a lot of experience with the Amiga. Dave's the brains – he got into it two years ago for its video side. I bought an A600 when they first came out and I was really impressed. Up until then I had done some work in Z80 assembler on the Spectrum [roars of laughter abound] and now I'm experimenting with 68000 using Devpac. I have BASIC and I'd like to try a C compiler but I

trusty Canon T70. "I don't really know much about photography," he says, "I just let the camera do all the work." Still, John does all the developing and printing in-house – his house in fact, in a converted broom cupboard.

The tamed perfectionists are still less than happy with the final results. "We have a Power 16-shade scanner, but the software is tricky, so in the first issues we've tried using a traditional paste-up. The latest idea is to use a custom grid during the developing stage to emphasise the dots and make it look more like a newspaper. 53-degree, 60-LPI halftone: what's that?"

How does the finished magazine get from the Amiga to the shops? Being local, it's difficult to tie up distribution deals or even get an affordable printer/binder. Says Dave: "We generate all the pages on the Canon and pack them off to a local newspaper in Middlesbrough. They print them for us very cheaply on a high-volume photocopier – although I think Kerrie has spent next week's budget on a new pair of trainers."

Collating and binding the 16 pages (4,000 copies worth) is a team effort back at base. Then it's into the van to make deliveries in a 40 mile radius themselves. Every delivery point is marked with a pin on a huge map over the A500. "We made that from a couple of A-Zs – cut-and-paste at its finest."

The team show an impressive determination to succeed. Without heavy financial backing or high-powered machinery, they use what they have to deliver a marketable product, and all on a basic setup. As Dave comments: "I can remember every page – that one [he grins, grabbing a copy off the floor] took three hours to print – then *Pro Page* threw a wobbly on me. But I got it in the end."

T.J.F.A. UNDER 13 LEAGUE MATCH. GUISBOROUGH VS KADER Y.C.

Within a minute of this game, Guisborough had stamped their authority on us!

Neil Roth got their first goal after 1 minute, then, at the 11th minute, Russell Hutchinson scored off a corner from Glenn Dolan - only 2 minutes gone, and Guisborough were already 2-0 in front.

Michael Dalton - the Kader keeper - saved brilliantly to prevent Brian Comblett from making the score 3-0 in the fourth minute. Kader's Craig Ellis put a great ball forward, but nobody was in the box to put it in the net. Peter Bradley got well to Mike Kinnon for Kader, but Kinnon's shot was saved by Simon Hood.

Brian Comblett scored Guisborough's third on 15 minutes - 3-0. Timmy Hood then brought the ball all the way himself for Guisborough, and had a shot which was well saved by the keeper. Comblett got his second after 25 minutes - 4-0. He tried again a minute later, but Michael Dalton made an excellent save - diving at the foot.

HALF-TIME SCORE: 4-0 to Guisborough.

At the beginning of the second half Michael Smith broke for Kader, but was well tackled by Russell Hutchinson. John Stewart got Guisborough's fifth goal after 33 minutes, then Neil Roth had a go, but he hit just to the right of the post. Guisborough then made two substitutions - Tim Hood and Richard Taylor went off, to be replaced by Craig Jackson and Mark Hollingworth.

Neil Roth got Guisborough's sixth goal on 36 minutes - 6-0. Brian Comblett got his hat-trick to make the score 7-0. There were no goals in the last 20 minutes of the game, this was mainly thanks to some hard work by Chris Reiph, and some brave goal-kicking from Mike Dalton.

FINAL SCORE: 7-0 to Guisborough.

This was a close match to watch. Guisborough passed and finished well, Kader battled hard and never gave up.

The *Junior Sports Report's* 'Man of the Match' was Kader's keeper Michael Dalton for a very good and courageous performance!

SCORERS: Brian Comblett 3, Neil Roth 2, Jake Stewart, Russell Hutchinson.

KADER Y.C. UNDER 13s: Back row: Chris Moody, Mark Hanchen, Craig Bondie, Jonathan Garcia, Chris Reiph, Jason Atkinson & Terry Walker. Front row: Michael Dalton (man of the match), Peter Bradley, Michael Smith, Craig Ellis & Michael Kinnon.

PROFILES

Hollingworth, Neil Roth, Russell Hutchinson, Michael Dalton. Front row: Matty Waldman, John & Craig Jackson.

Junior Sports Report shows what can be done with just a very basic Amiga DTP set-up.

can't find an affordable one yet." To which Dave adds, "We'll write it in Devpac then."

But where would a sports paper be without pictures? John Davis handles all that on his

Other hardware: Monitor

Recommended: CBM 1084; Philips CMM1083 (Check the adverts in this issue for prices)


Writing for a living is a bit like acting – there are a lot of wannabes and a few real pros who are widely sought. If you have a natural gift for storytelling and a way with words, you could make a career writing fiction, or, if you have specialist knowledge of any subject and can write reasonably well, technical journalism may be for you.

The basic requirements are a good command of English and an idea. Approaching any editor with high hopes and no idea what you want to write about is not likely to win you a commission. Similarly, if you turn in “copy” written in laborious, grammatically incorrect or badly spelt English, it will go straight in the bin. So will anything written in longhand – a good word processor and printer are essentials here.

STYLE

All writers develop an individual style over the years, and you will develop your own – don't force it. Read a lot of books and magazines – in your target area (fiction or non-fiction) and other areas too. Whatever you do, read a lot of different authors and beware of becoming a clone of one favourite author, even by simply reading nothing else.

All newspapers and magazines have a style which separates them from the rest. This is called “house style” and covers elements such as whether they use double quotation marks or single, whether they refer to *disks*, *discs* or *diskettes*, and so on, as well as what level of expertise they assume, whether they are



Professional writing means using a pro-standard word processor like Wordworth (above) or Prottext.

formal or “chatty” in tone, and so on. Some publishers will supply a style guide on request, others will urge you to look at the current issues and glean as much as you can from that. Also study sentence and paragraph length – if your word processor has analytical facilities it may help to copy in 1,000 words or so and get some statistics from there. But don't

feel that writing for a given magazine means you have to write sentences of average length 17 words with a Flesch Reading Ease score of 64 – identify in your own mind what it is that enables you to identify any article as coming from a given magazine and try to capture that flavour in your own writing so that it will fit in to that magazine.

MAKING CONTACT


The first approach should be in writing only. Editors are busy people and will not have time to read through an unsolicited manuscript. Send in a synopsis – a broad outline of the work you propose. It should be short and to the point – don't waffle – and make sure your spelling, punctuation and grammar are impeccable. First impressions last, and it is stupid to blow it all just by not bothering to run a spelling-checker over your copy.

If the editor is interested, you'll probably be asked to submit a fuller

GOING FOR IT!

Cactus Rain

If you're a fan of synth music, you might have heard Cactus Rain on the Virgin label a few years ago. Writer/musician Tim Tucker explains: “The Amiga formed a central part of my work. I composed on a sequencer [Dr T's KCS] at home and played everything back via MIDI. In the studio, we could take



Tim Tucker, in his Cactus Rain days...

advantage of their more sophisticated MIDI instruments without having to start from scratch. This saved an enormous amount of studio fees where time is money.”

Cactus Rain were one of a number of bands dropped when Virgin sold their music business to EMI. However, during the time they were together, the band racked up three singles and an LP. Even though the music business was in a lull, Tim reckons he personally earned over £15,000 in just 12 months. All this, plus going on tour and getting paid for his passion – lucky guy.

GOING FOR IT!

Real Time Graphics


Are Amigas really good enough to be used in broadcast television? The answer from at least one team is a resounding “why not!” Simon Dunston's Real Time Graphics specialises in producing graphics for the major independent television companies. As far back as 1987, Simon was working on an Amiga 1000 for Network 7. Since then he has produced still and animated graphics for a variety of projects on Channel 4, including the *Star Test* and some pretty spiffing stuff on *GamesMaster*.

Most recently RTG have been working on Sky Television's nightly computer games show *Games World*. The House of Games is run completely by Amigas, and Madam Pixel – the pink tipster – is a lip-synced 32-colour animation drawn in *DPaint*. Simon explains: “The situation is not perfect at the moment. We had to write some software to perform the syncing – and we still spend a lot of time getting it just right. Every word Ms Pixel speaks is broken down into phonemes, which determine which lip set we use.”

What made RTG pick the Amiga in the first place, over other machines? “In the first instance I was given an Amiga 1000 as an advance on some work. (The company I was with went on to produce Max Headroom – although the technology available then did not perform well enough to make Max, so he was shot using conventional means by a specialist studio.) These days we're running eight Amiga

2000s and four Amiga 4000s. We aren't called Real Time Graphics for nothing – the Amiga was, and still is, the easiest machine to do double-buffered animation on.”

Is training necessary for this kind of work?



Would you take a tip from this (er...) person? Sky TV's Madam Pixel was created on an Amiga in *DPaint*.

“Actually,” Simon reveals, “none of us had much knowledge of computers – we came into it through the back door after being involved with the media. My training is specifically in conventional design work – but I think that's what gives us the edge over people who only know computers. These days we're getting more involved with multimedia work for business presentation.”

Real Time Graphics ☎ 071 721 7577

Alternative Image

Graphics and video are the Amiga's strongest area, so it is not surprising that here is where we find its real potential being exploited. The name Alternative Image should be familiar to *Amiga Shopper* readers: the company's Henri Bujko produces those stunning pictures

continued on page 22

sample of your writing. Have something prepared to the same high standards – and then make sure you stick to them in whatever you end up submitting. That's what professionalism is all about. You'll normally get paid by the word – but that's words published, not words submitted, and you'll win no friends by writing reams of wordy waffle that someone will have to take the time to cut. Keep it concise and entertaining.

What should you write about? Any specialist magazine is always on the lookout for interesting articles and new ideas, especially ones which benefit a large number of people. Perhaps you have a favourite hobby, be it AmigaDOS programming, macramé or model aircraft. If you have something to say, whatever your area of interest, don't be frightened to say it.

GETTING INTO PRINT

Don't imagine that the *Times* is just



Writers need dependability, not laser quality, so a reliable 9-pin printer like Citizen's Swift 90C is ideal.

waiting for you to knock on the door. Specialist magazines are your best bet initially – newspapers are tied to their own in-house people and a small number of trained journalists. *Amiga Shopper* is a good example: a lot of the freelance work is done by

people with little writing experience at all, but a wonderful grasp of the subject.

Don't be put off if you get a polite refusal. Unless you were given a reason, never try to find out why your manuscript was turned down: bite your lip and accept it. It may be that the editor has already commissioned or received something along similar lines.

PAYMENT

In the case of magazines, you will have a long time to wait before you actually see a return for your work. Your deadline will typically be about 8 to 12 weeks before the magazine is due in the shops. After that, you may have to wait another two or even

three months for payment. In other words, it may take up to six months before the money starts to trickle in. Even then, a novice writer should only expect about £50–60 per 1,000 words published. Part-time work is a great way to maintain a livable kitty, so keep your options open. Full-time writing is a difficult but rewarding pursuit, although it can be hard to make enough to support yourself.

If that sounds a little off-putting, consider that a book may take a year or more to write, plus another year after that before the first royalty statement arrives. Only then will you know how much you've earned. A top-selling, general-interest computer title can make the author £10,000-plus per year. Specialist titles often make a lot less, although they can take longer to write. However, all that said, writing about something you're interested in is like getting paid for breathing – and, like making your money out of any hobby, your Amiga makes it all a doddle. **AS**

GOING FOR IT!


adorning the front covers of recent issues.

AI's Yuri Large is well versed in computers – he used to sell PC and Macintosh systems, but finally found a permanent resting place with the Amiga nearly five years ago. Today, Yuri and his three partners run a company which turned over in excess of £350,000 last year and already looks like beating that this year.

Says Yuri, "We started things on a small scale and built it from there. The first machine was an Amiga 2000 with *Pro Video Plus*, then we moved on through *Video Scape*, *Sculpt* and most recently *Real 3D*. We've stayed with the trusty A2000s though – we have seven at the moment and most of those are accelerated with Progressive Peripherals 040 cards.

"There wasn't any point moving to the A4000 – although their board is only 3MHz faster, the A2000s run the same jobs 20% quicker and time is money here. Besides, we don't really need the HAM-8 because we're already running a true 24-bit card and HAM-8 is not as good – close, but not quite good enough. Even so, a lot of the video work we do is still just 16-colour high-res."

So why did AI choose Amigas rather than the more traditional professional machines such as the PC and Macintosh? "Macs are a lot cleaner – the user interface is nice – but the software is just too expensive. The top two packages for the Amiga cost less than £400, whereas the same thing for the PC or Mac costs over £2,000 – it's all a question of economics. More importantly though, the Amiga doesn't suffer the compatibility problems of the PC. When you plug a card in an Amiga it tends to work in spite of anything else you may already have. Do the same thing on a PC and out comes the screwdriver."




Henri Bujko's cover for Amiga Shopper 24 – high-tech Amiga graphics meet MC Escher.

Today, Alternative Image do corporate video work, producing everything from training videos to colour slides for companies as diverse as Crookes Healthcare and Walkers Crisps. For slide production, Yuri and Co found a particularly interesting solution to a common problem. "We produce the slides on *Pro Page*, then send them to a bureau for printing. However, when you mention the Amiga, bureaus either give you a

blank look or fret about the possibilities. So now we give them a PostScript file on a PC disk and ask them to print it – what the eyes don't see..."

As a closing comment, Yuri has this advice for new businesses: "spend as little as possible." Although he admits this won't guarantee success, it will go a long way to keep things on the move in the early days.

Alternative Image ☎ 0533 440041



the latest AMiGA technology from the acknowledged experts

THE GOLD SERVICE
SEE PAGE 3 FOR FULL DETAIL

HARWOODS AMiGA A600/A1200 Options

AND REMEMBER... When you buy an 'Options' pack from Harwoods you'll SAVE MONEY over buying individual product lines!
Just look for the *Options* Logo in this ad.

At Harwoods YOU decide the configuration of your NEW AMiGA! Do you want an A600 or A1200? Do you need a Hard Drive, and if so will it be a 40Mb. or an 120Mb. capacity? Would you prefer serious software or a terrific games pack [see our PowerPlay Option]? Would you like to add memory to the computers capacity? Will you need a monitor or printer? Would you like the peace of mind of a LIFETIME warranty?
ALL THE *Options* ARE THERE FOR YOU TO TAKE!!!

AMiGA COMPUTER ▼ MODEL TYPE ▼	SOFTWARE INCLUDED ▼	HARWOODS PRICE FOR STD UNIT	HARD DRIVE <i>Options</i> [see page 2]				
			40Mb.	60Mb.	80Mb.	120Mb.	210Mb.
A600 Stand Alone Pack [No Software]	NONE	£194.⁹⁵	£329.⁹⁵ SAVE £15	£379.⁹⁵ SAVE £15	£399.⁹⁵ SAVE £25	£469.⁹⁵ SAVE £15	£569.⁹⁵ SAVE £15
A600 Wild, Weird and Wicked Pack	MICROPROSE GRAND PRIX, PUSHOVER, SILLY PUTTY DELUXE PAINTIII	£224.⁹⁵	£354.⁹⁵ SAVE £20	£404.⁹⁵ SAVE £20	£424.⁹⁵ SAVE £30	£494.⁹⁵ SAVE £20	£594.⁹⁵ SAVE £20
A600 Epic Pack with 20Mb. Hard Disk Drive	EPIC, MYTH, ROME, TRIVIAL PURSUIT, MULTI LANGUAGE DICTIONARY, AMIGA TEXT WP, DELUXE PAINT III	£294.⁹⁵	£344.⁹⁵ SAVE £100	£419.⁹⁵ SAVE £75	£439.⁹⁵ SAVE £85	£509.⁹⁵ SAVE £75	£629.⁹⁵ SAVE £55
A1200 Stand Alone Pack [No Software]	NONE	£379.⁹⁵	£514.⁹⁵ SAVE £15	£564.⁹⁵ SAVE £15	£594.⁹⁵ SAVE £15	£654.⁹⁵ SAVE £15	£754.⁹⁵ SAVE £15
A1200 Comic Relief Pack with Sleepwalker	SLEEPWALKER RED NOSE COMIC RELIEF GAME	£384.⁹⁵	£519.⁹⁵ SAVE £15	£569.⁹⁵ SAVE £15	£599.⁹⁵ SAVE £15	£659.⁹⁵ SAVE £15	£759.⁹⁵ SAVE £15
A1200 PROPACK with 80Mb. Hard Drive (See details below)	SEE BELOW	£919.⁹⁵ SEE BELOW	£869.⁹⁵ SAVE £35	£889.⁹⁵ SAVE £65	£919.⁹⁵ SAVE £65	£989.⁹⁵ SAVE £55	£1079.⁹⁵ SAVE £65

Don't forget to consider your *Options* and **SAVE!**

AMiGA MULTI PURCHASE DISCOUNTS

MULTI-PURCHASE DISCOUNTS
When you buy more than one hardware item from Harwoods:
BUY A PRINTER WITH YOUR NEW AMiGA AND GET UP TO £15 OFF!
BUY A MONITOR WITH YOUR NEW AMiGA AND GET UP TO £20 OFF!
Phone for prices when buying more than one hardware item!

AMiGA MEMORY upgrades

Why not add **EXTRA RAM** to your Amiga with one of the following...
Amiga A600 1Mb. **£44.95**
PCMCIA CARDS for A600/1200
PCMCIA, 2Mb. **£114.95**
PCMCIA, 4Mb. **£169.95**
Please note the above prices only apply when upgrades are purchased WITH AN AMiGA!!!

AMiGA POWERPLAY PACK

Buy a Harwoods PowerPlay Pack for **EXTRA ADDED VALUE!!!**
Comp. Pro 5000 Microswitched Joystick, Amiga Dust Cover, 10 - 3.5" Blank Disks, Mouse Mat, Disk Storage Box, plus some great games: Xenon 2 Megablast, TV Sports Football, Hostages, Jumping Jackson, Stir Crazy, Bubble Plus, Bloodwych, TinTin On the Moon, Krypton Egg, Purple Saturn Day, Eliminator, Skychase, Safari Guns, Lombard RAC Rally, CaptainBlood, Strike Force Harrier, Sky Fox II & Lancaster. **£34.95**
Excellent Value... £34.95
...when purchased WITH AN AMiGA. Buy for just £39.95 if purchased separately. Please note Xenon 2 Megablast, Strike Force Harrier and Eliminator are NOT compatible with Amiga A1200/3000/4000 computers.

AMiGA ZOOL PACK

Buy a **ZOOL PACK** and get both **Business and Games software!**
• ZOOL - Great Sonic style game!
• PINBALL DREAMS - 4 Tables!
• STRIKER - Fantastic Football!
• TRANSWRITE - Easy to use Amiga WPI!
Super Low... £14.95 *Purchased WITH AN AMiGA, or £19.95 separately*

HARWOODS AMiGA4000 030 & 040 Versions

Phone Us Now For Details!

HARWOODS AMiGA1200 PROPACK AMiGA A1200+Printer and More!

Everything you'd expect from a 1200 AND then LOTS MORE!
AMiGA A1200 COMPUTER FITTED WITH 80Mb. HARD DISK DRIVE and supplied with... **CITIZEN 240C COLOUR PRINTER** including all leads required and Citizen Print Manager 2 program PLUS... A1200 Dust Cover, 240C Dust Cover, Mouse Mat, Printer Paper and Labels AND the brilliant new Final Copy II Word Processing package.
HARWOODS NEW LOW PRICE!!!
Add just £5 and get the Comic Relief Red Nose Game, SLEEPWALKER too!!!
only: £919.⁹⁵
Ask about Hard Drive *Options*

stop press stop press

AMiGA A500 Super Trade-In Offer
Bring us ANY A500/500+ [Complete Pack] as originally purchased and in Full Working Order...
AND get up to **£100 off** the rrp of ANY Amiga A1200 or A4000 computer package from Harwoods!
PHONE US NOW AND ASK FOR DETAILS OF THIS GREAT OFFER

MICROVITEC 14" TRUE Multisync

AT LAST... A monitor that can claim to be a **TRUE MULTISYNC!**
The NEW Microvitec will work with all Amigas and its specification is very impressive. The display is a 14" Colour with a maximum resolution of 1024 x 768 [interlaced], has a .28 dot pitch, and the built-in DMS [digital memory system] enables the Amiga and monitor to retain adjusted settings for each screen mode when changing between them.
The new Microvitec is compatible with all Amigas, Atari ST/Falcons, IBM PC's, Apple Macs and Acorn Archimedes.
THIS MUST BE THE ONE FOR ALL SERIOUS AMiGA USERS! £439.95
NEW BJ230 Mono, A3, 360dpi, 248cps. **£399.95** (see page 2)
NEW 1940 & 1942 Colour Multisync Monitors (see page 2)


HARWOODS AMiGA LIFETIME WARRANTY PLAN

Harwoods are pleased to announce their new "LifeTime" Warranty *Options*
Backed by one of the UK's leading independent insurers, you can now add a Warranty to ANY Hardware item from Harwoods. You'll never be faced with an unexpected repair bill again!!! Take out up to 5 Yrs cover and at the end of that period you can extend cover annually... thus insuring your Amiga for a LifeTime. What's more the warranty IS fully transferable and so will help you to get the best possible price should you sell your computer at any time. 5 years warranty for a new Amiga A600 would cost just £45! This new scheme IS available now even if you have purchased your hardware elsewhere! Phone for details... And stop worrying straight away!!!

0773 836781

GORDON HARWOOD

ALL PRICES ARE INCLUSIVE OF VAT AT 17.5%



the extensive range of peripherals & software

AMIGA MONITORS & MONITOR TV'S

All our monitors and TV monitors are supplied to use right away with cable to your Amiga and a quality vinyl dust cover FREE OF CHARGE!!!

PHILIPS CM8833/II MONITOR
14" Stereo Colour, 12Months On-site Warranty plus FREE LOTUS TURBO CHALLENGE 2!!! **£224.95**

PHILIPS PRO 2000 SUPER-RES TELEVISION MONITOR
14" Colour, 2000 Character High Definition FST Tube, Direct SCART Connector, RGB/AD, Composite Video and Direct Audio Inputs, Full FastText Teletext, Headphone Socket, Infra-Red Remote, with Loop Ariel & FREE SCART Lead. **4WATTS MEGASOUND £239.95**

NEW COMMODORE 1084ST COLOUR 14" STEREO
Commodore's own MONITOR complete with a built-in Tilt & Swivel Stand (for ALL Amigas) **£199.95**

NEW COMMODORE 1940 MULTISYNC 14" COLOUR STEREO MONITOR [for A1200's, 3000's & 4000's]
Commodore's own multisync monitor with .39 dot pitch res, **£299.95**

NEW COMMODORE 1942 MULTISYNC 14" COLOUR STEREO MONITOR [for A1200's, 3000's & 4000's]
Highest res. CBM multisync monitor with .28 dot pitch!!! **£399.95**

CBM 1936 14" COL MONITOR
.28 dot pitch resolution **£PHONE!**

CBM 1960 14" MULTISCAN COLOUR MONITOR **£PHONE!**
.28 dot pitch resolution

TATUNG SVGA HIGH RES. MONO MONITOR
14" Mono for A1200/3000/4000's in High Res. Mode ONLY. Super quality display ideal for business applications etc. **£149.95**

MICROVITEC 14" COLOUR TRUE MULTISYNC MONITOR
This is for the REAL ENTHUSIAST!!! .28 dot pitch, built-in DMS, max res. of 1024x768 (interlaced). SUPERB...See "Stop Press" **£439.95**

AMIGA Memory/Accelerators

TRAPDOOR UPGRADES
Amiga A500 1/2Mb. **£32.95**
Amiga A500+ 1Mb. **£39.95**
Amiga A800 1Mb. **£47.95**
A500 & A600 RAM expansions inc. Battery Backed Real Time Clock

PCMCIA CARDS for A600/1200
PCMCIA, 2Mb. **£119.95**
PCMCIA, 4Mb. **£174.95**

GVP1230 40MHz, 68030ec, 32-Bit
1Mb. RAM Version **£289.95**
4Mb. RAM Version **£479.95**

MICROBOTICS MBX1200 RAM BOARDS
Including Clock & Maths Co-Processor
14MHz: 0Mb. RAM **£149.95** 0Mb. RAM **£214.95**
1Mb. RAM **£214.95** 1Mb. RAM **£279.95**
4Mb. RAM **£304.95** 4Mb. RAM **£389.95**

50MHz: 0Mb. RAM **£324.95 1Mb. RAM **£389.95** 4Mb. RAM **£479.95****
32-Bit SIMM Memory for MBX Boards: 1Mb. RAM **£69.95 4Mb. RAM **£159.95****

AMIGA PRINTERS

All our printers are supplied for immediate use including cable, paper & labels FREE OF CHARGE. Dot matrix models come with tailored dust cover. We also include specific Amiga driver disks with ALL printers FREE, (with Citizen models you get the excellent, new, improved Print Manager Version2) ALL Citizens have a 2 Year Warranty!!!
Please call for prices on any models not listed

CITIZEN Printers	120D+ Mono	£129.95
	NEW Swift 90 Mono	£164.95
	NEW Swift 90 Colour	£179.95
	Swift 200 Mono	£209.95
	Swift 200 Colour	£229.95
	Swift 240 Mono	£259.95
	Swift 240 Colour	£274.95
	LC20 Mono	£139.95
	LC100 Colour	£154.95
	LC200 Colour	£204.95
stair LASER Printers	LC24/200 Colour	£269.95
	XB24/200 Colour	£389.95
	SJ48 Mono Inkjet	£209.95
	BJ10sx Mono	£229.95
	BJ200 Mono, 250cps	£349.95
	Includes AutoSheet Feeder	
	NEW BJ230 Mono, 360dpi, 248cps, with facility to print on BOTH A4 AND A3 size paper!!!	
	Ideal for use with Final Copy II	
	510 Mono Deskjet	£359.95
	500 Colour Deskjet	£479.95
550 Colour Deskjet	£709.95	



NEW LOW COST LASERPRINTERS

Three SuperFast NEW LaserPrinters from Star which offer SUPERB QUALITY PRINTOUT and all have great standard features...
5 ppm, 14 Resident Fonts + 15 TrueType PC Fonts, LCD Display, Combined 300Sht Dual Paper Feeds, 1 Year On-Site Warranty and More...

Model	LS-5	LS-5EX	LS-5TT
Speed	5ppm	5ppm	5ppm
Memory	512K exp. to 4.5Mb.	1Mb. exp. to 7Mb.	2Mb. exp. to 8Mb.
Compatibility	HP Laserjet IIP (PCL 4)	HP LJ IIP (PCL 4), HP LJ III (PCL 5), HPLGL2	As LS-5EX + TrueImage (Microsoft Postscript), Apple Laserwriter+
Fonts	14 Std + 15 PC	14 Std + 15 PC + 8 PCL5 (Agfa)	As LS-5EX + TrueType + 35 Postscript
Interfaces	Auto-parallel & Serial	Auto-parallel & Serial	Auto-parallel & Serial + AppleTalk
Resolution	300 x 300 dpi	300 x 300 & 600 x 300 dpi	300 x 300 & 600 x 300 dpi
Price	£629.95	£749.95	£999.95

ALL STAR LASERS ARE SUPPLIED WITH FREE DUST COVER AND LEAD... Only from Harwoods!

Phone us now and ask for your FREE Guide to Stars NEW Lasers!!!

Harwoods amiga A600 A1200 HARD DISK DRIVES

Our internal A600/1200 Hard Disk Drives are all high quality industry standard units manufactured by the recognised Worldwide market leaders (eg. Conner, Seagate, Western Digital etc).

REMEMBER:	SIZE	PRICE
In the price we collect, install the hard drive, test, configure, & return your computer by first class courier FREE!!!	40Mb...	£149.95
	60Mb...	£199.95
	80Mb...	£229.95
	120Mb...	£289.95
	210Mb...	£389.95

Complete with Harwoods 1Year GOLD Warranty

Probably the BEST WARRANTY provided with ANY A600/1200 Hard Drive upgrade - 12 MONTHS!!! Should you have any problems, we will collect your Amiga, service or replace the hard drive and return the unit... COMPLETELY FREE OF CHARGE!

600HD Owners... Trade up your 20Mb. Drive - Phone us for full details/prices

GVP A500 and PLUS HARD DISK DRIVES

Simply plug into your Amiga sideport with 2yrs warranty

RAM	80Mb.	120Mb.
GVP HDB Hard Disk Drives	0Mb. £364.95	120Mb. £424.95
	2Mb. £419.95	4Mb. £474.95
	4Mb. £469.95	8Mb. £529.95
	8Mb. £629.95	120Mb. £684.95
A530 Combined Hard Drive and 68030 Accelerator	1Mb. £584.95	4Mb. £644.95
	2Mb. £649.95	4Mb. £704.95
	4Mb. £749.95	8Mb. £804.95
	8Mb. £914.95	8Mb. £964.95

PRINTER accessories

We only supply original manufacturers GENUINE replacement accessories!!!

PRINTER	PRINTER TYPE	BLACK RIBBON	BLACK RIBBON 'SIX PACK'	COLOUR RIBBON	COLOUR RIBBON 'SIX PACK'
CITIZEN 120D+	BLACK ONLY	£4.75	£22.95	N/A	N/A
CITIZEN 124	BLACK ONLY	£4.75	£22.95	N/A	N/A
CITIZEN SWIFT 9	BLACK/COLOUR	£4.75	£22.95	£16.45	£94.95
SWIFT 24/24E/224	BLACK/COLOUR	£4.75	£22.95	£16.45	£94.95
STAR LC10/20/100	BLACK/COLOUR	£4.45	£23.95	£5.95	£34.95
STAR LC200	BLACK/COLOUR	£5.95 ZX9	£32.95 ZX9	£12.45 ZX9CL	£64.95 ZX9CL
STAR LC24/200	BLACK/COLOUR	£6.95 Z24	£39.95 Z24	£12.95 X24CL	£69.95 X24CL
STAR XB RANGE	BLACK/COLOUR	£8.95 Z24	£49.95 Z24	£14.95 X24CL	£74.95 X24CL
STAR SJ48 INK CARTRIDGE	BLACK ONLY	Also compatible with Apple Stylewriter and Canon BJ10sx Bubblejet		£15.95ea.	
Citizen Accessories:		Hewlett Packard Original Consumables			
80 Column 9/24 Pin Printer Colour Kit [ALL models except the Citizen 124 model]	£37.95	DESKJET 500... Black Ink Cartridge (Double Life)	£21.95	PAINTJET... Black Ink Cartridge	£26.95
32K RAM Expansion [24Pin Citizens except 200/240]	£13.95	Colour Ink Cartridge (Standard)	£27.95	Black Ink Cartridge	£28.95
32K RAM Expansion [Citizen 200/240]	£19.95	Please phone for any item not shown in our listings		Single Sheet Paper	£18.95
128K RAM Expansion [Citizen 200/240]	£32.95	AUTOMATIC SHEET FEEDERS: ALL Star/Citizen 80Col. models		Z-Fold Paper	£20.95
				Transparency Film: (Pack of 50 Sheets)	£49.95
				Only...£84.95 (please state type when ordering)	

AMIGA EXTERNAL DRIVES

CUMANA 3.5"	ROCLITE 3.5" ANTI-VIRUS	POWER XL HIGH DENSITY
ThroughPort, Extra Long Cable, & Free Disk Head Cleaning Kit	External 3.5" Drive Built-In Anti Virus Checker & free Head Cleaner	3.5" High Density External Drive with a FREE Head Cleaner
£64.95	£67.95	£129.95

GVP 68882 Maths floating point unit for A530's **£219.95**

GVP A1500 A2000 INTERNAL HARD DISK DRIVES

RAM	80Mb.	120Mb.
GVP HC8 Internal Hard Drives	0Mb. £314.95	120Mb. £354.95
	2Mb. £369.95	4Mb. £404.95
	4Mb. £419.95	8Mb. £459.95
	8Mb. £524.95	8Mb. £564.95

HC8 & HD8 Drives add RAM in 2Mb. SIMM increments...
1Mb - £29.95 4Mb - £132.95
32-Bit SIMM for GVP Accelerators (min. 2Mb. increments, 32-Bit)
1Mb - £64.95 4Mb - £174.95

NB!!! Hard drives and memory may fluctuate in price due to the \$/£ exchange rates. Please confirm prices when ordering.

0773 836781

*Finance Facilities Available, please contact us for your personal information pack.

Before you choose from whom to purchase, please phone us. We are always happy to discuss your requirements and answer any queries you may have. And... remember Harwoods have always provided THE BEST service in the industry...

FREE GOLD SERVICE: Any computer, monitor or printer requires service in the first year is collected FREE OF CHARGE (Mainland only). Remember at Harwoods we charge no more for GOLD service. The fastest turnaround possible is GUARANTEED. **OWN SERVICE ENGINEERS:** Many items have In-Home Warranted **TECHNICAL SUPPORT:** You will be given our Exclusive Technical Support Phone Number to call should you require any help or on any aspect of the system you have purchased. **MINIMUM 12 MONTH HARDWARE WARRANTY:** Items purchased within 30 days of purchase are replaced with NEW unless otherwise stated. For the guarantee period, warranty will be completely FREE OF CHARGE (some items are 2 yr warranty). **YOUR SYSTEM READY TO GO:** All main hardware products with mains plugs and leads - just connect up and use straight away!

How to contact us...
BY PHONE: Phone our Order Hotline with your Amiga, Visa, Mastercard Switch or Lombard Creditcard, quoting number & expiry date (Most Dixons, NACS and other 'store' cards are Lombard Creditcard and are happily accepted by us).

BY POST: Make cheques, bankers building society or postal orders payable to GORDON HARWOOD COMPUTERS. (Personal/business cheques take 7 days clear from day of receipt whereupon your order is despatched). Please send Name, Address, and, importantly if possible, a Daytime Telephone Number with your order requirements. Please check your ordering from our latest advertisement before you phone (if you require confirmation). Please remember for example many September publications appear August, etc. therefore prices you see may have changed (either up or down!).

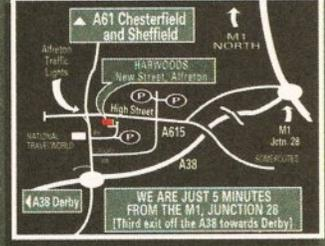
EXPORT: Most items are available at TAX FREE PRICES for non UK residents and service personnel. Please contact us for confirmation of export prices before ordering.

FREE DELIVERY: by Parcel Force, UK Mainland only. **SPEEDY NEXT WORKING DAY COURIER SERVICE:** just £6.95 per major item for guaranteed delivery (only for Saturday delivery). UK Mainland, most major towns (Despatch normally on day of order or payment cleared).

All listed prices are what YOU PAY, and there are NO HIDDEN FEES. VAT and postage are included, and prices are correct at time of going to press (Pack details may vary from time to time). Offers and Services subject to availability and to being the latest advertised products, prices. Please note goods are not supplied on a trial basis.

VISIT OUR SPACIOUS SHOWROOM
 Why not take a trip out to visit us and see our full advertisement and more, available at the SAME COMPETITIVE PRICES. (see opening times) There's plenty of FREE parking nearby too.

How to find us...



OPENING TIMES
 9.00 until 5.00 Monday to Saturday
 Wednesdays - 9.00 until 1.00

GORDON HARWOOD Computers
 Enquiries & Order Line
0773 83678

Finance Facilities Available*
 *Please phone us for information, your personal application pack and full written details

GORDON HARWOOD COMPUTERS
 DEPARTMENT AMS/H9, NEW STREET
 ALFRETON, DERBYSHIRE. DE5
 TEL: 0773 836781 FAX: 0773 836782

The Closer you look, The Better we

AMIGA accessories

- sound & graphic DIGITISERS**
- Colour Pic Plus £679.95
- Super Pic £579.95
- Rombo Vidi 12, V2.00 £79.95
- Vidi 12 & Sound & Vision
- MegaMix Master £99.95
- Amas 2 Sound Sampler & Midi Interface inc. Microphone £74.95
- Audio Engineer Plus
- Sound Sampler £179.95
- Technosound Turbo Sampler £32.95
- MUSIC**
- Miracle keyboard £299.95
- Music X full version 1.1 £24.95
- Midi interface 5port c/w cable £24.95
- Super JAM £79.95
- Bars & Pipes Professional £209.95
- ZYFI Stereo Speakers with separate power supply £39.95
- Clarity 16 £109.95
- Stereo Master £31.95
- Power Mono NEW V3.0 Hand Held Scanner £109.95
- Power Colour Hand Held Scanner £239.95
- Sharp JX 100 Colour Flatbed [A6 Paper size] £549.95
- ProGen - Perfect high quality entry level true video signal genlock £64.95
- Rocgen Plus £139.95
- Rendale 8802 inc switch and fader controls, A1200 £179.95
- SCANNERS**
- HQ Microswitched MEGA MOUSE excellent magazine reviews... £12.50
- NEW LOWER PRICE... £12.50
- HQ Microswitched mouse inc. Mouse Mat & Holder £19.95
- High Quality micro-switched Optical mouse £28.95
- HQ Microswitched Trackball £29.95
- Automatic Mouse and Joystick Switcher £17.95
- AMIGA MICE**
- GVP 286 PC Emulator for your GVP A500 HD8/530... Simply plugs into GVP drive mini slot (no DOS). Tap into a wealth of PC compatible software for the new low price of just... £149.95
- Premier Control Centre & Monitor Plinth with shelf: £39.95
- For Amiga A500 £34.95
- For Amiga A600 £39.95
- For Amiga A1200 £11.95
- Zipstick autofire £11.95
- Competition Pro-Star autofire, burstfire & slow motion £13.95
- Python 1M £10.95
- Full range of Quickjoy and other makes stocked - please call us for prices
- 10 Sony 3.5" DS DD £8.95
- 50 Sony 3.5" DS DD £34.95
- Certified Bulk Disks with labels: 10 with library case £6.95
- 50 Disks - only... £24.95
- 250 Disks - only... £94.95
- 3.5" Disk Head Cleaner essential for reliable loading £2.95
- IBMP C emulators**
- monitor STANDS**
- JOY sticks**
- BLANK DISKS STILL AT LOW PRICES!!!**

for MORE ACCESSORIES... Please Phone us!!!

The 90's with Syntronix

EXCLUSIVE! Harwoods will soon be supplying the full Syntronix Video Range. Phone us to arrange a demonstration of this advanced equipment

GENMAN GENLOCKS: A terrific range of equipment with an upgrade path that extends as YOUR requirements demand...
GL1 Composite In/Out
GL2 Comp. In/Out, RGB Loophthrough
GL3 As the GL2 plus Caption Fade
GX1 S-VHS/Hi8 Compatible, Y/C In/Out

EDITMAN EX300 2 VCR System
EDITMAN EX400 3 VCR System

Because Editman is packed with features, we've made a video to show you just how good it is!! Send us only £3.99 (including postage) for your own copy on a full £180 VHS tape. Then see how Genman and Editman give you THE POWER TO CREATE

REMEMBER!
 We will soon be supplying the full Syntronix Video Range. Phone us now!

NEW MOUSE MECHANIC
 Fantastic Universal Mouse Cleaning Tool
 Cleans in Seconds, Needs No Fluid
 Use again & again **£4.99** +50p p&hp

- AMIGA BOOKS**
- Amiga A1200 Insider Guide £14.95
 - Amiga A600 Insider Guide £14.95
 - Mastering Amiga Assembler £22.95
 - Mastering Amiga C £18.95
 - Mastering Amiga Workbench £18.95
 - Mastering Amiga DOS Vol. 1 £20.95
 - Mastering Amiga DOS Vol. 2 £18.95
 - Mastering Amiga AMOS £18.95
- ABACUS books also in stock please phone for prices!

AMIGA + x abc educational software

- mega maths - A level £19.95
 - ADI titles available for ages 11 to 12, 12 to 13, 13 to 14 or 14 to 15 (please specify) £18.95
 - ADI english (not 14to15 age group) £18.95
 - ADI maths [specify from ages above] £18.95
 - ADI french [specify from ages above] £18.95
 - micro science - to GCSE standards £18.95
 - micro maths - to GCSE standards £18.95
 - micro english - to GCSE standards £18.95
 - micro french - to GCSE standards £18.95
 - micro german - to GCSE standards £18.95
 - primary maths - 3 to 12's £18.95
 - compendium six [6 great programs] £27.95
 - reading and writing course - over 3's £18.95
 - fun school 2 - Ages 2 to 6, 6 to 8, over 8's £6.45
 - fun school 4 software: [choose from - under 5's, 5 to 7's or 7 to 11's, please specify] £18.95
 - noddy's playtime [3yrs and over] £19.95
 - NEW...Childs Play Activity Centre and Word Processor with SPEECH, 2 to 12yrs £24.95
- Lots More available... Please telephone us!!!

AMIGA software

- WORD PROCESSING AND PUBLISHING**
- Pen Pal V1.5 £49.95
- Final Copy II Release 2 £99.95
- THE BEST WORD PUBLISHER
- Kindwords 3 £37.95
- The Publisher £39.95
- Professional Page V4.0 £129.95
- Pagesetter III £49.95
- INTEGRATED TITLES**
- Mini Office FEATURING... Word Processor, Spreadsheet, Database and Disk Manager... FULLY INTEGRATED! £42.95
- DATABASE SOFTWARE**
- Homebase £19.95
- Superbase 2 Personal £29.95
- Gallery Pictorial Slide Show/DB £39.95
- CAD & Structured Drawing**
- X-CAD 2000 £109.95
- X-CAD 3000 £269.95
- Art Expression £149.95
- Expert Draw £49.95
- DATABASE SOFTWARE**
- Video Master £59.95
- Scala 500 £79.95
- Scala Professional £189.95
- Broadcast Titrer 2 £169.95
- MISCELLANEOUS SOFTWARE**
- GB Route Plus £37.95
- Voyager £54.95
- Turboprint 2.0 £34.95
- Mavis Beacon... Teaches Typing £24.95
- Workbench Upgrade Kit £79.95
- Action Replay III £54.95
- Softfaces 1 to 4 £39.95
- Softclips 1 to 4 £29.95
- Softwood Proper Grammar: Grammar checker, for ALL those Amiga Word Processors £49.95
- Deluxe Paint 4.1 £64.95
- Deluxe Paint 4 (AGA) £79.95
- 3D Construction Kit £49.95
- Adorage £54.95
- Vista Pro 2 £54.95
- Vista Pro 3 £99.95
- Art Department Prof. V2 £149.95
- DCTV Composite Video £529.95
- 24-Bit Graphics System (PAL Version) Morph Plus £149.95
- Quarterback V5 £44.95
- Quarterback Tools £54.95
- Cross DOS £29.95
- Easy Amos £24.95
- Amos The Creator £36.95
- Amos Compiler £23.95
- Amos 3D £25.95
- Amos Professional £49.95
- New SAS Lattice C V6 £239.95
- Devpac 3 £54.95
- Directory Opus V4 £54.95
- Can Do 2 £99.95
- Charts & Graphs £49.95
- AMIGA GAMES & ENTERTAINMENT**

Remember we supply the full range of Macintosh computers from a Classic* to a Quadra* for personal callers... Telephone: 0773 521606 now!

SEGA
 The complete range of SEGA hardware, accessories and software including the new MEGA CD
 Phone us now!!!

Authorised Reseller*

The inside story

This month we examine the way in which the Amiga's memory is organised and how the machine knows where to find or put things – the process of addressing.

In this month's "Amiga Exposed" we'll be taking a close look at the principles that lie behind the process of addressing. This doesn't mean that we'll be explaining what to call the Queen if she chooses to pop round for tea. For that matter, we won't even be exhorting you always to remember your postcode. What it does mean is that we'll be taking a close look at the way in which the Amiga's powerhouse, the Motorola 68000 processor, deals with the task of finding out where to get data from internally or where it needs to be put.

However, before we leap into a detailed explanation of the Amiga's various addressing modes – there are actually 11 of these – let's consider first how the Amiga's memory is organised and what the process of addressing actually is.

THANKS FOR THE MEMORY

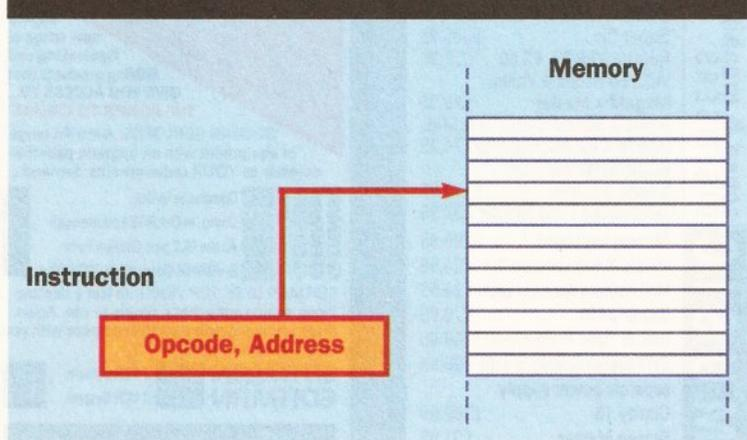
Whenever you want to seek out where some data is stored within the computer's memory or want to store something new, you need to know where it is to be found or where it should be put. Without wishing to

sound patronising to any grandmothers who are reading this by trying to teach them how to suck an egg, you'll find that the Amiga's memory consists of two distinct segments, ROM and RAM. The ROM (Read-Only Memory) is the computer's permanent memory, containing the bare bones of the operating system – you may have heard it referred to as the Kickstart chip – which is installed at the time of the Amiga's manufacture. Information that's stored in the ROM can't be altered – it can only be read. You may have heard of this type of memory described as "non-volatile". The RAM (Random Access Memory) on the other hand is "volatile" memory. This means that once the power has been switched off all of the information that was stored in the RAM is lost.

THE THEORETICAL POSTROOM

The most common analogy that's employed when describing how memory functions is to consider the workings behind a "theoretical postroom". In this "postroom" we have a wall that's covered in small "pigeonholes". These "pigeonholes"

ABSOLUTE DATA ADDRESSING



are used for holding the letters that come into the postroom. Our postroom has a restriction – we only allow the one letter to be stored in each of the pigeonholes. For the system to work, evidently each of the pigeonholes must have a unique name on it which is used to distinguish it from all of the other pigeonholes.

The way in which a computer's memory is organised follows a similar convention. Instead of "pigeonholes" however we have what are termed memory locations, and instead of letters we are storing information. Like the postroom, however, each of these memory locations has to have its own unique identifier. These identifiers are referred to as memory addresses.

The memory addresses are organised sequentially. The starting address is zero. The top address depends on the addressing scope of

the other numbers that the computer handles, it uses binary. Just to be awkward though you'll often find memory locations referred to in text books by their hexadecimal address (the same value as the binary number but expressed in base 16 instead). You can see this if you look at the memory map that we've shown for the A500's RAM.

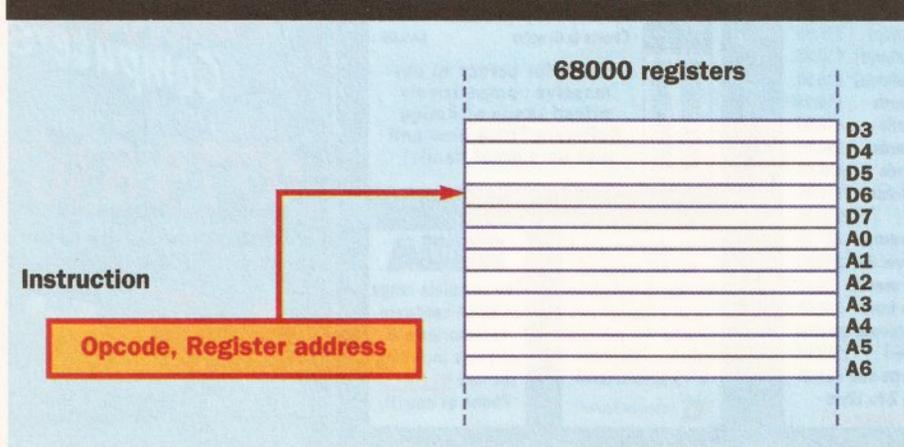
THE DIFFERENT 68000 ADDRESSING SCHEMES

As we said in the introduction, Motorola's 68000 processor boasts a collection of 11 different addressing modes. Don't worry though, to make things a little bit simpler these can be considered under five different functional categories. These are:

- register direct addressing,
- absolute data addressing,
- program counter relative addressing,
- register indirect addressing, and
- immediate data addressing.

All of these different addressing schemes share a common purpose. That purpose is to provide a "pointer" to the absolute address – that is, the precise memory location where the information that we want to access is stored. In many cases this will be the address of a RAM memory location, but it can also be the address of one of the 68000's internal registers – memory locations in the 68000 chip itself, which have the benefit that they can be accessed much more quickly. These are typically an address or data register or the program counter,

REGISTER DIRECT ADDRESSING



the particular processor – for the Amiga the largest address is 16Mb because the 68000 can only directly address up to 16Mb of memory. There is of course one other important restriction – and that's the amount of memory that is actually installed in the machine.

When the 68000 processor wants to access a memory location it has to know its unique address. As with all

A500 MEMORY MAP

The diagram that we have shown of the A500's internal memory organisation is referred to as a "memory map". The numbers down the left hand side of the map are the hexadecimal

addresses of the memory at each "boundary" point. (By convention we use hexadecimal – base 16 – as the notation for memory addresses.) The maximum possible extent of

accessible memory locations is 16Mb. This limit is imposed by the addressing range of the 68000 processor – it can only generate addresses in the range 0 to 16,777,215. By no means is all of this memory available for storing programs and data – much of the addressing range of the 68000 has to be reserved for dealing with the Amiga's internal operations.

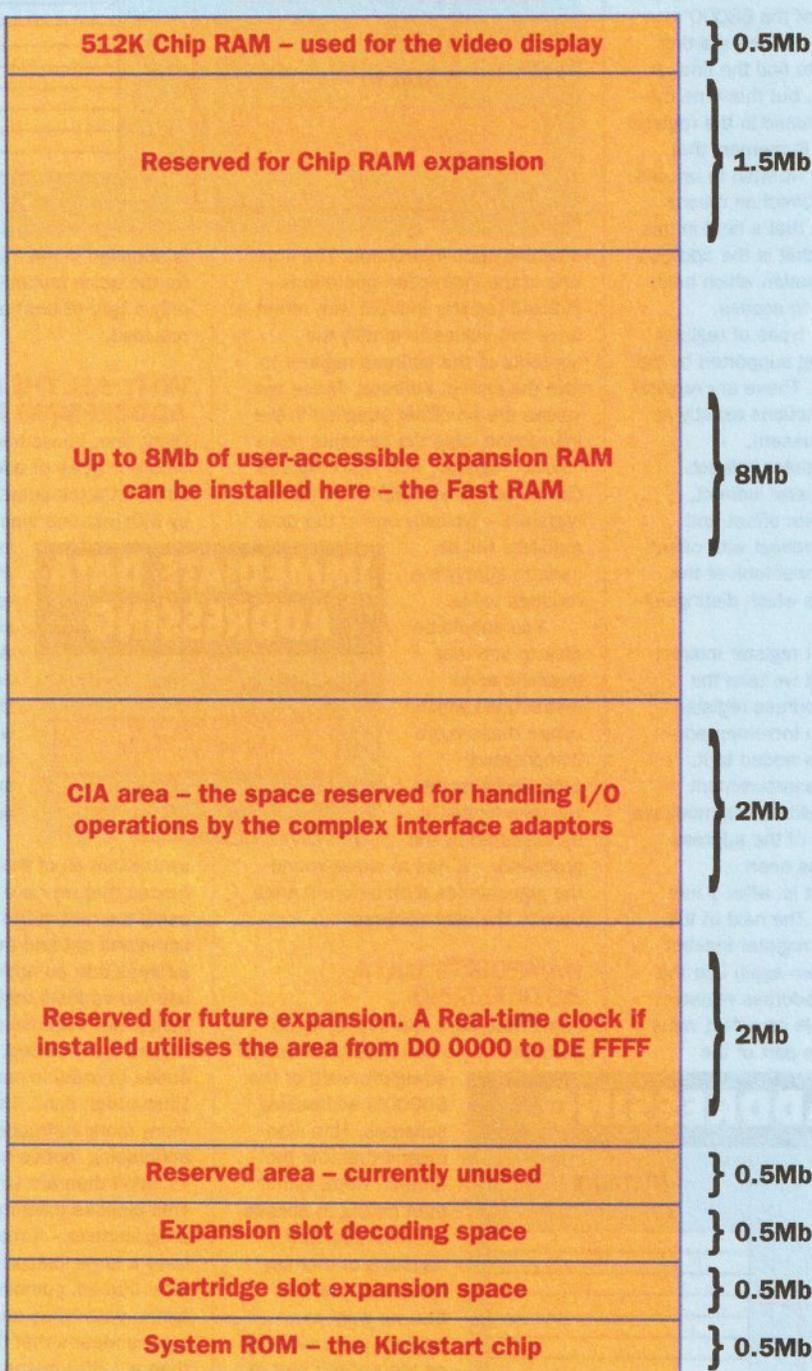
The bottom 512K is reserved for Chip memory – Chip RAM as it is generally called. Access to this Chip RAM area is slower than for other sections of the memory. That's because the Chip RAM is accessed not only by the 68000 processor but also by the Amiga's specialised chips – Paula, Agnus and Denise. This "slugs" the speed at which the 68000 runs when accessing these addresses. If the custom chips are reading or writing at these addresses then they will "cycle steal" from the 68000 – this means that the 68000 is "locked out" while the custom chips are using the Chip RAM.

Address space is provided for up to 8Mb of Fast RAM. It's called Fast RAM because only the 68000 has access to this area and so is never "locked out". Obviously you can only use this area of memory if your A500 has had some expansion memory fitted – if you try to use a memory address for which the memory doesn't exist, then you'll find that you simply end up with a Guru error.

Moving down to the next partition in the memory map you'll find that the two megabytes of addressing range between A0 0000 and BE FFFF are reserved for use by the odd and even CIA chips for handling the input/output operations such as the serial and parallel ports as well as the keyboard.

The next 2Mb of address space were reserved for future system expansions. If you have a real-time clock fitted then this utilises some of this space.

The final 2Mb in the 68000's addressing range are divided into four half-megabyte partitions. The first is a reserved area that is unused. The next partition is dedicated to the side expansion slot and the half Mb below this is utilised as cartridge slot expansion space. The "bottom" half Mb of the 68000's addressing range is reserved to allow access to the System ROM. This is the Kickstart part of the Amiga's operating system. When the machine is powered up it's the instructions that are contained in the ROM that enable the Amiga to boot AmigaDOS from disk. If you haven't put a disk in the drive then it's data from here that makes the screen flash an animated disk icon at you as a prompt.



which keeps track of what instructions are to be executed next.

REGISTER DIRECT ADDRESSING

In its register direct addressing mode the information that we want to operate on is already stored in one of the 68000's internal registers. The 68000 processor offers support for two different register direct addressing modes. These are address register direct addressing

and data register direct addressing. With address register direct addressing we operate on the data in one of the 68000's eight address registers. Similarly with the data register direct addressing mode we use the value stored in one of the eight data registers. In each case the identifier for the appropriate register is included as part of the machine code instruction that is being processed.

These register direct addressing

modes are a "quick" method for accessing information – no "intermediate" steps have to be performed to calculate the absolute address, unlike some of the other addressing schemes that we shall now consider.

ABSOLUTE DATA ADDRESSING

Again with absolute data addressing there are no intermediate steps to be performed before arriving at the

final address. With this method the address of the memory location is supplied in the instruction.

The 68000 permits two types of absolute data addressing. These are called absolute short addressing and absolute long addressing. The terms short and long refer to the length of the address which is supplied in the instruction. Short addresses are a word long – that's two bytes, or if you prefer 16 bits. A long address on the other hand occupies two words –

that's four bytes or 32 bits. Logically enough, short addressing is faster.

PROGRAM COUNTER RELATIVE ADDRESSING

Another one of the 68000 chip's internal hardware registers is the program counter. The processor uses the program counter to keep track of which program instruction is the next one to be executed – it contains an address that points to the position in memory at which this next instruction is stored.

We can also make use of the address contained in this register for performing two different types of relative addressing instructions. Before explaining these two addressing modes, we'll just examine what the concept of relative addressing itself is all about.

The absolute address that is required is obtained by adding two values. These numbers are called the base address and the offset. The base address is the value that is stored in the program counter – the address of the next instruction that's due to be executed – while the offset is the value that is supplied in the machine code instruction.

The two program counter addressing modes that are supported by the 68000 are program counter relative with offset and program counter relative with indexed offset. The first of these two modes functions exactly in the manner that is described in the previous paragraph. The latter however is just a tad more complicated. Instead of modifying the contents of the address register with one value it is modified by two – the offset supplied in the instruction and the contents of another register, which is referred to as an index register. This index register can be any one of the

68000's registers but most typically it will be one of the data registers. Adding these two values to the base address contained in the address register gives our absolute address.

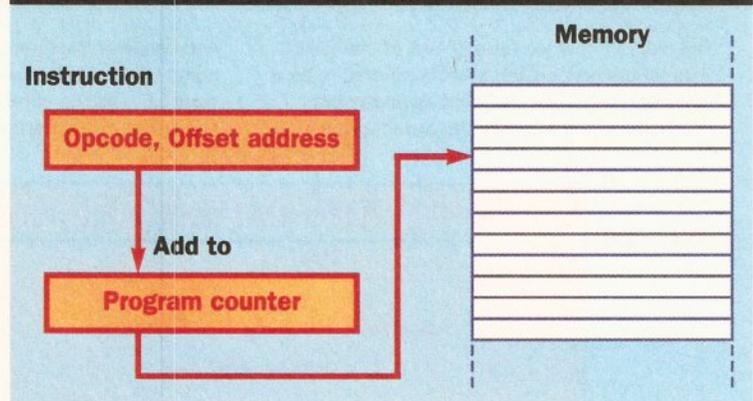
REGISTER INDIRECT ADDRESSING

With register indirect addressing we again utilise one of the 68000's hardware registers as the starting point on our trail to find the final or absolute address, but this time the value that is contained in the register isn't the address in memory that contains the data we wish to access. The process of indirection means that it's the value that's held in this memory location that is the address of the memory location which holds the data we want to access.

There are five types of register indirect addressing supported by the 68000 processor. These are register indirect (which functions exactly as we have just discussed), postincrement register indirect, predecrement register indirect, register indirect with offset and indexed register indirect with offset. Let's just take a brief look at the salient differences which distinguish the five modes.

Postincrement register indirect simply means that we take the contents of the address register before it has been incremented – that is, before 1 is added to it. Similarly, for the predecrement register indirect addressing mode we take the contents of the address register after it has been decremented (that is, after 1 has been subtracted). The next of the indirect modes is register indirect with offset. Here we again use the value held in the address register, but also add to this an offset value that is supplied as part of the

PC RELATIVE ADDRESSING



machine code instruction. The final one of the indirection operations – indexed register indirect with offset – uses two values to modify the contents of the address register to give the correct address. These two values are an offset supplied in the instruction, plus the contents of an "index" register. This index register can be any of the 68000's internal registers – typically one of the data registers will be used to supply the required value.

You should be able to see that machine code instructions which utilise these more complicated addressing modes will take longer to be executed by the processor – it has to chase round the pigeonholes a bit before it ends up with the right address.

IMMEDIATE DATA ADDRESSING

Immediate data addressing is, as perhaps the name implies, the most straightforward of the 68000's addressing schemes. This also means that it is the fastest. Here, rather than having to access internal hardware registers or memory locations, the data that we want to operate on is supplied as the second part of the instruction. Two types of immediate data addressing are supported. The first is called immediate data addressing and the second quick immediate addressing. The difference between the two is simple enough. In the immediate form a word of data (16 bits)

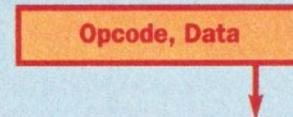
is supplied in the instruction while for the quick immediate instruction only a byte (8 bits) of data is provided.

WHY ALL THE DIFFERENT ADDRESSING MODES?

Okay, fine, so we have all of these different types of addressing modes, but what's the point? Couldn't we get by with just one type of address

IMMEDIATE DATA ADDRESSING

Instruction



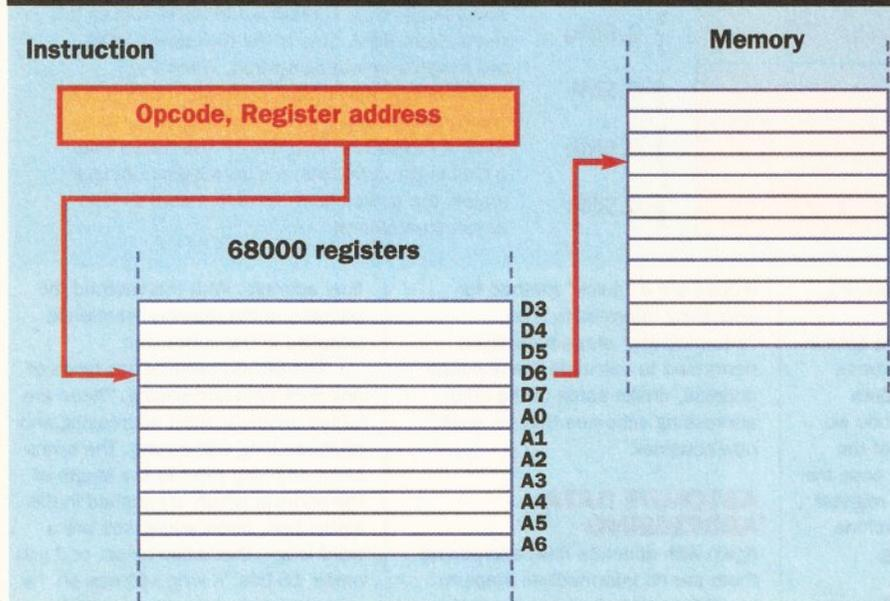
instruction, say the address register direct addressing one? Well, the simple answer is yes. But the result of this would be very restrictive on the machine code programmer. We could

synthesise all of the addressing modes that we have discussed by using the rest of the 68000's command set and then loading that address into an address register and use the address register direct mode. But because all of these other modes are provided, the 68000 series of chips is considered to be "instruction rich". This means that many more instructions and addressing modes have been included than are strictly necessary. This pleases machine code programmers – it means that they have a large instruction set to play with. Indeed, combining instruction types, data types and addressing modes means that there are more than a 1,000 instructions available within the 68000's command set – which offers a very great degree of flexibility. Take the program counter relative with offset mode – it permits a programmer to write position-independent code – and then only have to supply the offset value.

You may have heard the 68000's instruction set referred to as "orthogonal". Really all that means is what we have just explained – the different instructions, data types and addressing modes can all be combined.

AS

REGISTER INDIRECT ADDRESSING



OPEN ALL HOURS

WELL, NEARLY!
9am-10pm Mon-Sat
10am-6pm Sunday

AMIGA COMPUTERS

A500+ Cartoon Classics	£199.00
A600 Wild Weird Wicked	£229.00
A600 HD Epic Pack	£349.00
A1200	£389.99
A1500/A2000	£ phone
A3000	£ phone
A4000	£ phone
Monitor	£195.00

RAM & DISK DRIVES

External Disk Drive	£55.00
A570 CD Rom + software	£149.00
A500 int drive	£49.00
A500 512k no clock	£18.95
A500 512k + clock	£23.50
A500 + 1meg exp	£33.95
A600 1meg + clock	£44.00
A500 1.5meg	£79.00
A500 8meg, 4 fitted	£169.00
Star LC20	£133.00
Star LC24-10	£199.00
GVP 42meg	£299.99
GVP 80meg	£369.99

PRINTERS & RIBBONS

Star LC100 Colour	£169.00
Star LC200 Colour	£194.00
Star LC24-200 Colour	£274.00

LC100 mono ribbon	£4.50
LC100 colour ribbon	£6.75
LC24 200 mono ribbon	£5.50
LC24 200 colour ribbon	£13.50
LC20 mono ribbon	£4.50

LEADS & CABLES

Printer	£3.99
Null Modem	£5.99
Joystick Extender 3 metre	£3.99
Joystick/Mouse Extender	£3.99
Amiga to SCART	£7.99
4 Player + SPECIAL +	£2.99
Analog Joystick Adapter	£4.99

LOOK! LOOK! LOOK!

TRACTORFEED DISK LABELS

Now you can print your own professional disk labels!
500 Plain white disk labels on tractor feed, complete with FOUR disks of software and artwork.

Yours for **ONLY**
£9.95

1000 Labels with software
ONLY £13.50

SPECIAL OFFERS!!

AVAILABLE NOW:

AMIGA MODULATORS

ONLY £19.50

A500 POWER SUPPLIES

ONLY £29.99

4 PLAYER ADAPTERS

ONLY £2.99

HURRY WHILE STOCKS LAST

DISKS & LABELS

All disks are supplied with labels.
UNBRANDED DISKS are 100% error free.
In the unlikely event that any of our disks are faulty, then we will replace the disks AND reimburse your return postage!

3.5" DSDD	£0.37 each
3.5" Rainbow	£0.44 each
3.5" DSHD	£0.58 each

Why not try our BRANDED disks! Supplied in boxes of 10 disks.

3.5" DSDD Fuji	£4.90
3.5" DSHD Xerox	£8.90
5.25" DSDD Fuji	£2.50
5.25" DSHD Fuji	£4.90

1000 3.5" labels	£6.50
1000 3.5" tractorfeed	£8.50

STORAGE BOXES

Our high quality disk storage boxes are constructed from high impact plastic and have smoked perspex tops. Or for space saving economic storage of large disk collections, why not try our stackable disk drawers.

Most types are available for 3.5" or 5.25" disks.

10 capacity	£0.95
40 capacity	£3.49
50 capacity	£3.95
100 capacity	£4.50
80 capacity Banx drawer	£8.49
150 capacity Posso drawer	£14.99
200 capacity drawer	£22.50

MISCELLANEOUS

Mousehouse	£1.80
Mousemat 9mm thick	£2.50
Diskdrive cleaner	£1.80
A500 Dustcover	£3.50
A600 Dustcover	£3.50
A1200 Dustcover	£3.50
Monitor Dustcover	£3.50
LC20 Dustcover	£3.50
LC100 Dustcover	£3.50
LC200 Dustcover	£3.50
LC24-200 Dustcover	£3.50
Roboshift	£13.95
Amiga Lightpen	£32.00
Optical Mouse	£32.00
Megamouse	£12.95
Primax Mouse	£12.95
Itsa Mouse	£12.95
Altadata Trackball	£26.95
Crystal Trackball	£32.00
Zydek Trackball	£25.95
Zyfi Amp/Speakers	£37.50
Action Replay Mk III	£56.95
Technosound	£32.00
Midi Master	£26.00
Tilt/Turn Monitor Stand	£9.95
2-piece Printer Stand	£3.49
A4 Copyholder	£4.99
ROM Sharer	£14.95
V1.3 ROM	£25.95
V2.04 ROM	£35.95
Microperf Tractorfeed Paper: 500 sheets	£4.50
2000 sheets	£13.00

JOYSTICKS

All joysticks have autofire feature except those marked *

Trigger Grip Models	
Quickshot turbo	£6.95
Python 1M	£7.99
Jeftfighter	£12.00
Topstar	£19.50
Intruder	£21.50
Base Fire Button Models	
Maverick 1M	£12.95
Megastar	£21.50
Zipstick	£12.95
Comp Pro 5000*	£10.95
Comp Pro Extra	£12.95
Comp Pro Star	£12.95
Cruiser Multicolour*	£9.95
Comp Pro Star MINI	£14.95
Aviator 1 Flightyoke	£23.50
Handheld Models	
Speedking	£10.50
Navigator	£13.95
Bug	£12.00

ANALOG JOYSTICKS

These Joysticks will fit any Amiga

Warrior 5	£14.95
Sniper	£16.95
Speedking Analog	£13.95
Intruder 5	£25.50
Aviator 5 Flightyoke	£27.50
Adapter to use any PC analog joystick on an Amiga	ONLY £4.99

COMPUTER SUPPLIES

Direct

0782 206808 - Anytime
HOTLINES: 0782 642497 - 9.00am-5.30pm Weekdays
0630 653193/0782 320111 - Evenings & Weekends



BUSINESS HOURS

9am to 10pm Mon-Sat, 10am to 6pm Sun
All items and offers subject to availability. E&OE
P&P £3.30 All Prices inc VAT
We accept POs, cheques & credit cards



BUSINESS AND EDUCATION ORDERS WELCOME

DIRECT COMPUTER SUPPLIES 36 HOPE ST, HANLEY, STOKE ON TRENT ST1 5BS

power computing

technical hotline
0234 841882

PC880B POWER DRIVE

The award winning external disk drive which includes Anti-Click (cures that annoying click), Virus Blocker (prevents viruses) and built-in Backup hardware.

The PC880B is available with Blitz Amiga, Blitz and X-Copy or Cyclone compatible (this drive is only available to registered owners of X-Copy Professional. You must provide proof of purchase of X-Copy Professional). The drive comes in a choice of two colours, black or cream.

- PC880B WITH BLITZ AMIGA£60**
- PC880B WITH BLITZ, X-COPY ..£75**
- PC880B (CYCLONE COMPATIBLE)£65**
- PC880B IN BLACK CASE£65**

POWER DRIVES



- PC880E ECONOMY DRIVE ..£49.95**
- PC881 A500 INTERNAL£45**
- PC882 A2000 INTERNAL£45**

POWER DUAL DRIVE

Two high quality disk drives built into one compact unit, the drive includes the same features as the PC880B disk drive.

- POWER DUAL DRIVE£125**

BLITZ AMIGA

Backup disks at lightning speeds, and stop all external drives from clicking. Blitz does not let viruses from being written into the bootblocker. (The 1988 Copyright act applies)

- BLITZ AMIGA£15**

FLOPTICAL DISK DRIVE

The Floptical stores 20MB of data on a 3.5" disk (a SCSI interface is required).

- FLOPTICAL A2000 KIT£289**
- FLOPTICAL A500 EXTERNAL....£389**

POWERSCANNER V3.0

The awarding winning PowerScanner is able to scan from 100 - 400DPI in 64 greyscales. The scanning software included allows you to edit and manipulate any image you scan.

The scanner interface includes a through port for a printer.

- POWERSCANNER V3.0£99**
- POWERSCANNER INC. OCR ...£149**
- OCR SOFTWARE ONLY£49**

COLOUR POWERSCANNER

Scan 100 - 400 DPI in 4096 colours, with the Colour PowerScanner. The scanning software included allows you to edit and manipulate any image you scan.

The scanner interface includes a through port for a printer.

- COLOUR POWERSCANNER£239**

POWERSCAN UPGRADES

If you consider your scanner system to be inferior to the Power Scanner, we will upgrade your software and interface.

- V3.0 UPGRADE (INC INTERFACE) ..£49.95**
- V3.0 UPGRADE (SOFTWARE, SEND SAE) £15**

EPSON GT-6500

High resolution 24-bit colour flatbed scanning from Epson. Scan up to A4 in size on this 600 DPI scanner. Comes with PowerScan software.

- EPSON GT-6500 (INC SOFTWARE) ...£799**

EPSON GT-8000

High resolution 24-bit colour flatbed scanning from Epson. Scan up to A4 in size on this 800 DPI scanner. This is the ultimate in desktop scanning. Comes with PowerScan software.

- EPSON GT-8000 (INC SOFTWARE) .£1199**

TRANSPARENCY ADAPTOR

Scan up to 5"x 4" transparencies. Available for the GT - 6500 and GT - 8000 scanners.

- TRANSPARENCY ADAPTOR.....£589**

DOCUMENT FEEDER

Automatic 50-sheet document feeder for the GT-6500 and GT-8000 scanners.

- DOCUMENT FEEDER.....£399**

A600 MEMORY CARD

1MB RAM with battery backed clock

- A600 1MB RAM£39.9**

PC501+ MEMORY CARD

Our RAM board is designed especially for the A500+ computer and comes with 1MB of RAM on-board to expand your memory to 2MB of chip RAM (fits in the trap-door).


- PC501+ MEMORY CARD£35.9**

1.5MB RAM BOARD

Fully supports 1MB of chip RAM and is fully compatible with Fatter Agnu (requires Kickstart 1.3 and above, not compatible with A500+. Your Amiga needs to be opened, this may effect your warranty).

- 1.5MB RAM BOARD£8**

1MB WITH THRU'PORT



Expand your A500's memory up to a total of 2MB without disposing of your existing 512K upgrade (works with 1MB chip RAM, 512K RAM must be 4 chip type or not exceeding 9cm in length. Your Amiga needs to be opened, this may effect your warranty).

- 1MB WITH THRU'PORT£4**

A500 MEMORY CARD

4 Chip 512K RAM expansion with or without battery backed clock.

Free software included (A500+ compatible)

- A500 CARD WITH CLOCK£2**
- A500 CARD WITHOUT CLOCK ..£2**

A500 8MB POWERBOARD

Expand your Amiga from 2MB to 8MB of RAM. Plugs into side slot, full auto config and full through port.

- A500 2MB POWERBOARD£12**
- A500 4MB POWERBOARD£18**
- A500 8MB POWERBOARD£28**
- 1 X 4 ZIP£14.9**

A2000 8MB POWERBOARD

2MB to 8MB RAM expansion for the A2000

- A2000 2MB POWERBOARD£9**
- A2000 4MB POWERBOARD ...£14**
- A2000 8MB POWERBOARD ...£23**

COMMODORE AMIGA

A wide range of Amiga's are available.

A1200	£389
A1200 60MB HD	£569
A1200 80MB HD	£599
A1200 170MB HD	£754
A1200 212MB HD	£819
A4000 68040 120MB HD 6MB	£2329
A4000 68030 80MB HD 4MB	£1129
A4000 68030 80MB HD 2MB	£979

MONITORS

A wide range of monitors are available.

PHILIPS CM8833 MK2	£229
INCLUDES LOTUS 2, ON-SITE MAINTENANCE	
COMMODORE 10845	£199
MULTISYNC MONITOR	£POA

ICD PRODUCTS



ICD sole distributor. Trifecta is SCSI 2 or IDE compatible. (Trifecta EC is only IDE)

TRIFECTA 2000 LX BARE	£139
80MB HD	£239
60MB HD	£329
200MB HD	£399
TRIFECTA 500 LX BARE	£195
80MB HD	£295
60MB HD	£359
200MB	£459
TRIFECTA 500 EC BARE	£145
80MB HD	£279
60MB HD	£339
200MB HD	£419
AD IDE 2 PRIMA BARE	£70
80MB HD	£245
60MB HD	£309
200MB HD	£399
PRIMA 3.5" MOUNTING KIT	£29
AD IDE 2 NOVIA 60MB HD	£259
80MB HD	£299
130MB HD	£379
212MB HD	£499
NOVIA 2.5" MOUNTING KIT	£19
ADSPEED AMIGA	£119
CLICKER FREE VIDEO 2	£185

ELECTRIC FINGERS CLUB

The Power BBS is a bulletin board service. Phone 0234 841503. Speeds up to 16.8K

SUPRA MODEMS

SUPRA FAX MODEM+	£119
INCLUDING PSU, CABLE AND SOFTWARE)	
SUPRA FAX MODEM 32BIS	£249

HOME MUSIC KIT

HOME MUSIC KIT	£69.95
MIDI INTERFACE	£15.95

GVP A530 TURBO HD

A 40 MHz 68030 EC accelerator.

80MB HD 0MB RAM	£549
160MB HD 0MB RAM	£649
200MB HD 0MB RAM	£699
68882 UPGRADE KIT	£224

GVP SERIES 2 HD

External hard drive for the Amiga 500. Expand up to 8MB on-board.

80MB HD	£339
160MB HD	£409
200MB HD	£599
EACH 1MB X 8 SIMM	£30

CHIPS AND SPARES

We stock a wide range of parts and spares.

1MB X 8 SIMM	£30
4MB X 8 SIMM	£POA
SIMM 32 X 1MB-60 GVP	£59
SIMM 32 X 4MB-60 GVP	£179
SIMM 32 X 4	£159
SIMM 32 X 8	£369
256K X 4 DRAM	£5
1MB X 1 DRAM	£4.50
1 X 4 ZIP	£14.95
1 X 4 DIP	£19.95
PCMCIA 2MB	£149
V1.3 KICKSTART ROM	£24
V2.04 KICKSTART ROM	£32
FATTER AGNUS 8372	£30
BIG FAT AGNUS 8375	£40
HI-RES DENISE	£25
GARY	£19
PAULA	£25
6570-36 KEYBOARD CHIP	£19
CIA 8520	£9.95
DATA SWITCHES 2 WAY	£15.99
DATA SWITCHES 3 WAY	£17.99
DATA SWITCHES 4 WAY	£19.99
MODEM CABLE	£9.95
PRINTER CABLE	£6.95
SCSI CABLE	£9.95
IDE CABLE FOR A600, A1200 INC.	
INSTALLATION SOFTWARE	£15.95
A500 POWER SUPPLY	£39.95
WORKBENCH 2.04 KIT	£75

MISCELLANEOUS

POWERMOUSE	£15
OPTICAL MOUSE	£29.95
REPLACEMENT OPTICAL MOUSE MAT	£10
100 BRANDED DISKS + BOX	£69.99
10 BRANDED DISKS	£9.95
A1200 DUSTCOVER	£5
AVIATOR 1 JOYSTICK	£35
INTRUDER 1 JOYSTICK	£29.99
MAVERICK 1 JOYSTICK	£15.99
PYTHON 1 JOYSTICK	£9.99
APACHE 1 JOYSTICK	£7.99

POWER OPTICAL DRIVE

Fit 128MB on one Optical disk.

128MB OPTICAL INTERNAL	£849
128MB OPTICAL EXTERNAL	£999
128MB 3.5" OPTICAL DISK	£39.95
SCSI CONTROLLER A2000	£129

VIDEO BACKUP SYSTEM

Use a VCR as a backup storage device, 200 Amiga floppy disks fit on to a 4Hr tape which can be used for an alternative hard disk backup system. Whats more, you can watch television on your 1084S monitor.

VIDEO BACKUP SYSTEM

BARE SCSI HARD DRIVES

We can supply SCSI or IDE 3.5" drives in many sizes. These hard drives are suitable for GVP G-Force, GVP or ICD.

80MB	£179
160MB	£249
200MB	£349

2.5" IDE INTERNAL HD

Miniature hard drives for the A600/A1200 these drives come complete with a cable and installation software.

60MB INTERNAL HD	£179
80MB INTERNAL HD	£210
130MB INTERNAL HD	£299
170MB INTERNAL HD	£365
212MB INTERNAL HD	£430

GVP A2000 HARD CARD

High quality SCSI hard card.

BARE	£129
80MB	£279
160MB	£349
200MB	£419

AUTO ROM SHARER

One of the most advanced Rom sharers.

ROM SHARE	£19.95
ROM SHARE INC. V2.04	£50
ROM SHARE INC. V1.3	£39
ROM SHARE A600	£29
ROM SHARE A600 INC. V1.3	£55

Power Computing Ltd
Unit 8 Railton Road
Woburn Road Ind. Est.
Kempston Beds
MK42 7PN

Tel 0234 843388
Fax 0234 840234

Cheques payable to
Power Computing Ltd.

Goods are sold subject
to our standard terms
and conditions of sale
and are available on
request.

Specifications and
prices are subject to
change without notice.
All trademarks are
acknowledged.

All prices include VAT.

Tel 0234
843388

843388

8

8

delivery 24hr £4.50 48hr £2.50
parcel post £1 (UK mainland only
orders under £50)



Making movies

This month, Wilf Rees looks at how animations and video can easily be linked to produce a quality presentation cassette.

More and more, schools and colleges are using video to record information. Indeed, it's rapidly becoming the norm to present a demonstration or tutorial via television, rather than live. In my school, we use video with our Amigas for two different purposes – as an easily-retrieved bulk storage medium for animations, and as a means of giving video film a professional look, by adding titles and special effects.

The Amiga has proven to be first choice, among both amateurs and professionals, as the ideal machine for working with video, and the reasons for this are both the tremendous facilities the Amiga offers and the very reasonable cost of dedicated hardware to support it.

GETTING STARTED

If you have never tried linking your Amiga to video, it's probably time you did. Perhaps when you purchased your Amiga you bought a monitor at the same time, so the modulator never got taken out of the box. Well, this little device is extremely useful, if employed to take your animations from your Amiga over to video. What the modulator does is convert RGB linear signals into either RF or Composite colour video, which can then be plugged directly into either the aerial socket of a VCR or the video-In, respectively. Of the two options, going out of the Composite colour video-out socket on the modulator is by far the better choice – the quality of colour and image are far superior. It may be that you have a SCART socket on your VCR, in which case, both sound and Composite colour video can be connected directly. You will need to

investigate the manual of your VCR to ascertain the correct pin connections, or failing that, contact the manufacturer. SCART was introduced as a convention, but as happens with all conventions, some manufacturers go their own way.

Using your VCR in this manner has two benefits: first, big animations can be directly loaded down on to tape, and second, the limitations of your Amiga's memory can be overcome, by "daisy-chaining" animations, to create a much longer piece of work. Recently, the domestic video market has seen the introduction of machines with specific attributes particularly suitable for this kind of task. One such feature is the Flying Erase Head. This device enables the user to record to specific frames. If used in conjunction with a "jog-shuttle", which is a device for moving through the video frame by frame, the tape can be edited and amended without those horrible snowy glitches between the joins. Use the last


frame of one animation as the first frame of a new animation, and you can easily create an animation as long as a videotape will play.

Using the VCR to store and display animations is a really useful application, but by far the most popular use of your Amiga and a VCR is the linking together of video and computer graphics images. To do this you need a device called a genlock. There are numerous makes of genlock on the market, from about £100 upwards. Taking the application even further, a device called a chromakey allows all sorts of trendy special effects to be added, just like those you see on pop videos and science fiction films.

THE WAY AHEAD

Let's begin by doing some planning. When you make a video of any sort, the first stage is the development of a story-board. This is a sequence of

drawings illustrating the key action points in your video. Collated as pictures and notes, a story-board enables you to think through all of the important points, ensuring that you can get every detail and every shot just right. When you are entirely satisfied, then you move on to the shooting programme. This is the point where the famous clapper-board appears. Originally its function was to check that the soundtrack was properly synchronised with the picture and the clap sound occurred exactly at the moment when the clapper hit the board, but in video it is used to make a record of each shot, identifying its significance and location. The shooting programme is probably the most important part of your whole activity, simply because



In this Videoware animation, a cassette is inserted into the VCR before a hand with a remote control switches the VCR on. You could use the space on the screen to put a video image of your own.

LET VIDEOWARE DO IT FOR YOU

There are some exciting disks to support your video work from a firm in Cheshire that specialises in just that. Videoware offers literally thousands of animations, of all manner of subjects, to be imported directly into your work. Some of the examples are anim brushes, some are backgrounds adaptable into animations, and some are for special effects.



Volume 1 contains animations appropriate to weddings, anniversaries, parties, holidays,

festivals, and more. This collection requires a minimum of 1Mb of RAM to work, as well as DPaint 3 upwards.

Volume 2 is a bigger collection, with much more complex animations, again covering a broad spectrum of subject matter. Some of the animations in this package will need additional memory (2Mb or more) to make them go. There are also two animfont sets in this package, all in all totalling 12 disks.

I was particularly impressed by

the video effects package, which contains all manner of wipes, fades, dissolves and screen break-ups, all ready to be utilised immediately within any of your efforts. What's more, along with each pack purchased comes a tiny six-page booklet, brimming with really useful information on how to improve not just the quality of the end products but, equally important, the way in which you use both your hardware and software. It's a genuinely helpful package!



getting the order of shooting right can save hours of work, as well as allow specific effects to happen.

What is not always apparent when you watch a finished film is that the sequence which you see doesn't necessarily bear any relation to the actual order of shooting. Often, external influences determine the order. If you are making a film featuring an early morning railway station scene, for example, then you look at your time schedule and fit that scene in to correspond with an appropriate early train at your local station. And if your film starts and finishes at the same railway station, then only a wally would think of two separate trips.


Similarly, reversing the playback can produce an effect that would be impossible to achieve in reality. A good example is the advert for Carling Black Label featuring the glittering underwater sequence dancers and the knights. At the end of the advert, a hand rises from the water holding a pint of the said drink. Has it ever crossed your mind that if you start with a pint of lager underwater and slowly lift it out of the water, most of it would have floated away and you'd actually be drinking pond water? (Mind you, I could name a few pubs...) The simple answer is to slowly lower the glass into water, filming it until it is completely submerged, so when the film is played backwards, the desired effect is achieved.

A TOUCH OF CLASS

Making your videos look really professional needs the kind of attention to detail we see all the time on television. It really is a sensible idea to actually sit down and watch a programme, not from the point of view of the content, but to analyse the events on the screen. Look at how the titling is done, watch the way in which camera shots are used and cleverly switched. Observe the use of lighting, and how sound is used to emphasise specific events in the action.

WORDS INTO ACTIONS

Take a look at the example on these pages. It combines several



These disks provide an excellent opportunity for anyone looking at developing animation skills further, by incorporating them into your own work or developing the samples into something further.

processes to demonstrate what I mean. The animation of the humming bird flying towards the drip of liquid running over the bolt was created with *DPaint*. The finished animation was then transferred to video. Once the video was completed, the equipment was set up according to the pictorial representation (see 6), employing two VCRs, an Amiga and a genlock. I appreciate that one might normally use ordinary video for the main presentation, but in this case I have used a computer animation to demonstrate the principle of saving animations to tape. If you look at picture 6, you can see how I started with the animation playing from VCR 1. This was fed into a genlock, which in turn was plugged into the Amiga. *DPaint* 3 or 4 was loaded, and subsequently displayed on the monitor. The second lead out of the genlock went to VCR 2. A TV was plugged into VCR 2, and this monitored the original image from VCR 1, with the *DPaint* screen "locked" over the top of the first animation. Whatever I chose to produce on *DPaint* and then ran was automatically recorded over the top of the original animation.

GETTING YOUR ACT TOGETHER

This sequence of clips shows the stages I went through to produce the simple completed video.

1 I began by creating a black window on the screen. Background is white. The position of the window is

determined by a "dry run" of the original animation to determine the most appropriate location for viewing.

2 I created a few simple lines of varying thickness in different colours. It is important not to make the colours too powerful, or any text added later will not be easily read. A section of this was grabbed as a brush, and then I went to the right mouse

button on the **FILL** gadget and selected **FROM BRUSH**. This provided a complete fill of the screen, apart from my viewing window, based on a recurring, neutral pattern. You can if you wish add boxing lines to make the window look more professional.

3 Using the animation facility and text, I created the text I wished to use for the finished work. The text was then made to scroll upwards from the bottom, over possibly 40 frames. The more frames, the smoother the text flows. When I arrived at the final location of the text, I stamped several frames in the same position, to make the text appear to have stopped. I filled the text with one of the pattern colours, and saved a couple more frames, repeated the exercise a couple more times with a different pattern colour, and then ran the animation - the text appears to dissolve. Playing the animation once, starting with a screen with background pattern, without text, will cause the animation to return to the original text-free shot. The finished sequence appears to start, text moves up from the bottom, stays put for a period of time, dissolves, and then everything returns to the beginning.

4 5 I now began to make a second animation. This time our attention is turned to the black viewing window. I made the window slowly grow over a number of frames, and the original video animation from VCR 1 was exposed. The sequence of clips from

picture 6 show this process happening.

6 Once the completed animations were sorted, I then recorded on to VCR 2, capturing the two processes together: the animation of the bird from VCR 1, locked to the animation from *DPaint* of my viewing overlay.

Although a simple demonstration, it does give you the principles to begin thinking of ways in which you can make the overall presentation look much better. The secret lies in experimenting and trying different ideas out. There are no limits to the possibilities, only your own imagination. AS

SHOPPING LIST

- Videoware Collectionsall £29.95 each
- Tutorial£19.95
- All three special packs£69.95 (includes free video)

From Videoware
☎ 0952 851559

CHECKOUT VIDEOWARE

- Features** ●●●●●
Covers as many different subjects as you can imagine.
- Ease of use** ●●●●●
If you can animate using *DPaint*, you should have no problems with this.
- Documentation** ●●●●○
A rather tiny, cheaply-produced photocopied brochure, but the content is excellent.
- Quality of results** ●●●●●
Animations are first class, immensely varied, and well-drawn.
- Value for money** ●●●●●
Just amazing value - get them quickly if you want to make a quantum leap.
- Overall** ●●●●●
If you have a yen to try your hand at video applications, this is more than just a handy extra - it will lift you to a new level of Amiga use.





COMPUTER WORLD

Free FAST! UK DELIVERY • SAME DAY DESPATCH* • All prices INC. VAT

COMPUTER WORLD - WORKING TOWARDS BRITISH STANDARD BS 5750 FOR QUALITY & SERVICE

800 sq. ft. SHOWROOM

TOP NAME BRANDS AT LOW-LOW PRICES

FREE EASY CAR PARKING

EASY ACCESS FROM M1 M621 M62 A1

HOW TO FIND US!

Well Worth a Visit!

PHOENIX COMPUTER WORLD

OPEN 7 Days
Mon.-Sat. 9.30am-6.00pm Sun. 11.00am-3.00pm
Thurs. 'late till eight'

HOW TO ORDER

For Customers not able to visit our Showroom we offer one of the fastest and most complete mail order services available.

Next day delivery only £5.00
2 day delivery £3.50

To order by phone:
0532-350091
Quoting your Credit Card No.

By Post to:
**PHOENIX COMPUTER WORLD,
UNIT 2, YORK TOWERS,
383 YORK ROAD,
LEEDS LS9 6TA.**

Please make cheques payable to Phoenix. Allow 5 working days for cheque clearance.
*Same-Day Despatch on Credit Card Orders/ bankers draft/ building society cheques/Postal orders.

Customer Care/General Enquiries
0532-350652
FAX: (0532) 350702

AMIGA 4000

This has got to be the greatest development to the Amiga since its conception in 1985. The 4000-030's are packed full of features and truly represent a milestone in design and value for money from C.B.M.

WHAT YOU GET! • 68030ec processor • 25Mhz clock speed • Optional Chip and Fast RAM configurations (expandable to 16 Mb on mother board, 2 gigabyte max • 9 interfaces • 4-16/32 bit Zorro III expansion slots • 80/120 hard disk and lots more!!

WHAT YOU PAY

A4000-030 with 80/120Mb HD Memory options	Chip RAM	Fast RAM	
A4000-030 60Mb	1	1	£959.99
A4000-030 60Mb	2	0	£959.99
A4000-030 60Mb	1	0	£1019.99
A4000-030 60Mb	2	4	£1069.99
A4000-030 120Mb	2	4	£1160.99

All the above include FREE next working day delivery.
Prices are correct at the time of going to press

NEED EXTRA FAST RAM?
NOW AVAILABLE!! 32-Bit Memory Modules

1 Mb	£36.99	4 Mb	£139.99
8 Mb			£299.99

FPU's 25 Mhz/50 Mhz.....£POA

AMIGA 1200

FEATURES INCLUDE: 68020 Processor Running at 14 Mhz • 2Mb Chip RAM (expandable) 256 colours on screen from a 16.8 million colour palette • Full Amiga Key board (with Alpha numeric key pad).

CW PRICE£369.99

A1200 HARD DRIVE UPGRADE PACKS
All 2.5" IDE Hard disks offer ultra fast access time and are supplied from leading manufacturers such as western digital/Seagate. Pack also includes cable screws and software.

40Mb pack	£119.99	60Mb pack	£169.99
80Mb pack	£199.99	120Mb pack	£294.99

1 yr warranty on all models!!

GVP A1230 Turbo +£289.99
INCLUDES: the 40MHz 68030ec-accelerator chip, optional 40MHz fpu (68882) - up to 32 Mb

GVP A1230 AMB + GVP PRO
INCLUDES: the 40MHz 68030ec-accelerator chip, 40MHz fpu (68882) - up to 32 Mb for the most hungry applications, simply awesome!! (Both on demo)

CW PRICE£479.99

Memory 32-bit

1 Mb	£65.99	4 Mb	£179.99
16Mb			£POA

A1200-PCMCIA FAST RAM EXPANSION
Credit card memory now available

2Mb	£114.99	4Mb	£169.99
-----	---------	-----	---------

POWER-PC 1204 4Mb
Memory expansion for the A1200, features include: Zero wait state • Optional Ultra fast FPU (50Mhz) • Real time battery backed clock • Low power • Optional FPU disable switch

PC 4 Mb (no FPU)	£185.99
PC 4 Mb (20 Mhz 68881 FPU)	£259.99
PC 4 Mb (25 Mhz 68882 FPU)	£279.99
PC 4 Mb (33 Mhz 68882 FPU)	£289.99
PC 4 Mb (40 Mhz 68882 FPU)	£299.99
PC 4 Mb (50 Mhz 68882 FPU)	£339.99

includes real time clock.

A 1200 ACCESSORIES

CW A1200 real-time clock	easy to fit 1 yr warranty	£15.99
CW A1200 600 HD prep disk		£13.99
Control Centre (inc. FREE cables)		£36.99
Dust Covers		£5.99
Multi-Sync Monitor adaptor cable		£12.99

A1200 ACCELERATORS

The Microbotics M1230XA is available in a 40Mhz version & a 50 Mhz inc memory management unit. This peripheral can expand up to 128 Mb of FAST 32-bit memory. Existing MBX users can transfer their current memory and fpu and includes real-time clock

M1230XA 40 Mhz 0Mb	£269.99
M1230XA 40 Mhz 2Mb	£349.99
M1230XA 40 Mhz 4Mb	£428.99
M1230XA 40 Mhz 8Mb	£569.99
M1230XA mmu 50 Mhz 0Mb	£349.99
M1230XA mmu 50 Mhz 2Mb	£428.99
M1230XA mmu 50 Mhz 4Mb	£499.99
M1230XA mmu 50 Mhz 8Mb	£642.99

A 570 CD-ROM

Long awaited, superb performance, tempting but too expensive-NOT ANY MORE!!!! This excellent interface for A500/500+ owners is now at a price that YOU can afford. Use it to exploit stunning software packages or simply to listen to your favourite tunes

WHAT YOU GET!!!

• A570 CD ROM • Fred Fish Disks 1/660 • Sim City. NB you need at least 1Mb of chip ram check with telesales before ordering

WHAT YOU PAY£149.99

AMIGA'S

'CARTOON CLASSICS PACK'
It's Back and it's bad - the pack they tried to kill returns for its final mission - don't miss this golden opportunity to acquire one of the best ever home computers, features include: 1 Mb of RAM Workbench 2.04 • TV modulator • Lemmings • Captain Planet • The Simpsons • Deluxe Paint III

CW PRICE£194.99

'THE WILD, THE WEIRD & THE WICKED'
1 Mb A 600 as standard and includes the excellent value Software titles: Deluxe Paint III • Formula One Grand Prix • Putty • Pushover

CW PRICE**REDUCED!** £224.99!

A 600 2Mb (incl. above software).....£264.99

A600 Base Pack.....**NEW!** £194.99

A 600 2Mb (incl. above software).....£234.99

'EPIC • LANGUAGE PACK'
1 Mb A 600 as standard and includes 20MB HARD DRIVE the excellent value Software titles: Deluxe Paint III • Trivial Pursuit • Epic • Myth • Rome

CW Price**REDUCED!** £359.99!

A 600 2Mb + 20 Mb Hard Drive£399.99

(both include the above detailed software)

EXTRA MEMORY-Only £39.99 per Mb.

MONITORS

All monitors are supplied with a FREE cable for connection to your Amiga.

WHAT YOU GET!!!

COMMODORE 1942 14" Monitor
Ideal for A1200/4000 • AGA • 28mm Dot Pitch • Tilt 'n' swivel stand • Built-in Stereo Speakers • Works with ALL Amigas in most resolutions • 1 yrs on-site warranty

WHAT YOU PAY£379.99

COMMODORE 1940 14" Monitor
Specification as above, but this one has a 39mm dot pitch

£289.99

PHILIPS 8833Mk II.....**REDUCED!** £219.99
Col. Stereo Monitor inc 'Lotus Turbo Challenge', + 1 yrs on-site warranty.

COMMODORE 1960.....£394.99
Col. multi-sync monitor works in all A1200/4000 modes inc low-res.

ADD £29.99 if you would like **COMPUTER WORLD STEREO SPEAKERS** bundling with your order.

MONITOR ACCESSORIES-

14" dust covers	£4.99	14" tilt & swivel stand	£13.99
Anti-glare filter screen	£18.99	A4 copy holder	£12.99

MEMORY EXPANSION

A 500+
A RAM module can expand your chip RAM up to 2 Mb by using the trapdoor expansion port. All our boards carry a full 2 year no quibble replacement guarantee. It's never been cheaper to upgrade!

CW PRICE.....**£39.99**

1 Mb unpopulated RAM board	£16.99
----------------------------	--------

A 500

1/2 Mb inc. clock	£29.99
-------------------	--------

A 600

PA 601-populated-1Mb	£39.99
PA 601-unpopulated-0Mb	£24.99
PA 6020 2 Mb PCMCIA card	NEW LOW PRICE £114.99
PA 6040 4 Mb PCMCIA card	NEW LOW PRICE £169.99

HARD DRIVES

GVP IMPACT SERIES II Hard Drives, the fastest Hard Drive/Controller for the Amiga. Features Game Switch, external SCSI port, FAAASTR0M SCSI Driver, GVP's custom VLSI chip and internal RAM expansion up to 8 meg! Units use high specification fast-access QUANTUM Hard Drives coming with 2 yr. guarantee.

500/500+

A500-HD6 + 42 Mb	REDUCED! £244.99
A500-HD6 + 80 Mb	REDUCED! £342.99
A500-HD6 + 120 Mb	REDUCED! £389.99
A500-HD6 + 213 Mb	REDUCED! £564.99
A500-HD6 controller only	£179.99

1500/2000

Series II Hard Disk Controller/RAM card	£122.99
Series II 42 Mb Hard Disk and RAM card	£284.99
Series II 80 Mb Hard Disk and RAM card	£329.99
Series II 120 Mb Hard Disk and RAM card	£406.99
Series II 213 Mb Hard Disk and RAM card	£544.99

BOOST YOUR AMIGA'S PERFORMANCE WITH EXTRA MEMORY - ONLY £29.99

ACCELERATOR-HARD DRIVES

500/500+
GVP Combination Accelerators & Hard Drives-Th ultimate expansion product for the Amiga 500!

A530 Comb 40MHz + 42Mb	NEW LOW PRICE £474.99
A530 Comb 40MHz + 80Mb	NEW LOW PRICE £569.99
A530 Comb 40MHz + 120Mb	NEW LOW PRICE £659.99
A530 Comb 40MHz + 213Mb	NEW LOW PRICE £744.99
A530 68882 Co-Processor	£219.99

1500/2000

GVP G-Force 030-25MHz + 1Mb	£474.99
GVP G-Force 030-40MHz + 4Mb	£757.99
GVP G-Force 030-50MHz + 4Mb	£1136.99
GVP G-Force 040-33MHz + 4Mb	£1419.99

GVP Accelerator RAM

1Mb Simm-32 Bit 80 Nanoseconds	£65.99
4Mb Simm-32 Bit 60 Nanoseconds	£179.99

BOOKS

We stock the best selling range of Bruce Smith books

Mastering Amiga DOS Vol 1	£21.99
Mastering Amiga DOS2 Vol 2	£19.99
Mastering Amiga W.B. 2	£18.99
Mastering Amiga C	£18.99
Mastering Amiga Printers	£19.99
Mastering Amiga Assembler	£24.99
Mastering Amiga System	£28.99
Mastering Amiga AMOS	£19.99
Mastering Amiga AREXX	£21.99
Mastering Amiga Beginners	£19.99
A600 Insiders Guide	£14.99
A1200 Insiders Guide	£14.99

PRINTERS

COMPUTER WORLD PRINTER PACK
Supplied with ALL printers containing 1.8m std. printer cable, printer ribbons/cartridge and 250 sheets of paper absolutely FREE.

COMPUTER WORLD ARE A
"CITIZEN SUPER DEALER"

CITIZEN CITIZEN CITIZEN

Swift 90 Colour	NEW NEW NEW	£169.99
Swift 90 Mono	NEW	£154.99
Swift 240 Colour		£269.99
Swift 240 Mono		£259.99
Swift 200 Colour		£219.99
Swift 200 Mono		£192.99
Citizen Auto sheet feeder		£79.99

BUBBLE JET
MAJOR DEALER • MAJOR DEALER
Canon Canon

CANON BJ 10SX
Upgraded version of BJ10ex, the worlds biggest selling portable inkjet printer. Newly designed front end, faster print times, more fonts, 95% Amiga Gold Award, includes BJ10SX Driver Disk!
NEW NEW NEW
£227.99

CANON BJ 200 95% Amiga Gold Award, includes BJ10SX feature include: 300 dpi. • Min 80 page Auto sheet feeder • minimum 3 pages per minute SUPER VALUE!
£349.99

CANON BJ 220 Video carriage version of BJ200
NEW £POA

CANON BJ 300 60 column bubblejet provides laser quality output.
£429.99

CANON BJ 330 36 column bubblejet.
£499.99

CANON BJ ex/sx cartridges £17.99

CANON BJ 200 cartridges £24.99

BJ 10 ex/sx Autosheet feeder £49.99

star C-100 Colour	REDUCED	£155.99
star C-24-100		£189.99
star C-20		£132.99
star C-24-20 (II)		£224.99
star C-200 Colour		£199.99
star C-24-200 Colour	REDUCED	£264.99
star B24-200 Colour		£379.99
star SJ48 Bubblejet		£219.99

Star printers come with one year warranty.

STAR LC20	£57.99
STAR LC200	£59.99
STAR LC24-200	£62.99
STAR LC24-20	£62.99
STAR SJ48	£49.99

HP HEWLETT PACKARD

H.P. Portable NEW £359.99
H.P. 510 Mono NEW £319.99
Successor to the top selling 500 Mono

H.P. 500 (Colour) £446.99

H.P. Deskjet 550 (Colour) NEW £649.99
3 times faster than previous HP range • Top sellers • superb printers HP printers come with 3 year warranty.

H.P. Deskjet 1200C Laser/inkjet £1369.99
5 scaleable fonts, P.C.L. level 5, 6 pages per min. 300x600 dpi (if using the resolution enhancement technology 4 pages per min.) 2Mb of RAM expandable to 26 Mb, laserjet compatible.

H.P. Laserjet 4L £624.99
4 pages per minute, laser easy to install & use, no on/off switch (turns off automatically when not in use) 1 tray 100 input 50 output. 26 scaleable typefaces, microfine toner, 800 dpi, 1Mb of RAM expandable to 2Mb.

HP black ink cartridge £24.99

HP colour ink cartridge £29.99

PRINTER ACCESSORIES

We have a large range of high quality printer accessories for all the printers we sell including: dust covers from £2.99 • Ink cartridges from £13.99 • Mono ribbons from £3.50 • Colour ribbons from £7.99 • Printer stands from £7.99

MICE & TRACKBALLS

GOLDEN IMAGE-Mega Mouse	£12.99
Received 90% Amiga Format Gold Award	
Mega Mouse 2	NEW £16.99
Newly designed, 400 dpi, an absolute must!!	
Optical Mouse	£29.99
High precision, pointing device.	
Crystal Trackball	£37.99
Infrared-Cordless-Mouse	£47.99
(Rechargeable top selling innovation.)	
Optical Pen Mouse	£39.99
High Quality 8mm mouse Mats	£3.99
Auto Mouse/Joystick Switch	£15.99
Don't damage your Amiga's ports! This device saves wear and tear makes switchover FAST.	

SCANNERS

Powerful image processing tools for the office or the home environment.

POWER-Features Include: 100-400 dpi • 64-Greyscales Thruport to printer • FREE Editing software.

Power Scanner v3.0..... £109.99
Includes FREE upgraded editing software.

Power Scanner Colour..... £234.99

GOLDEN IMAGE-

Altascan Features: Scan and Save • Migraph Jnr. OCR software • 400 dpi • 256-Greyscale • Not A1200/4000 compatible.

CW PRICE NEW LOW PRICE! £139.99

Altascan+ Features: Touch up an merge it • Migraph Jnr.OCR software • 400 dpi • 256-Greyscale • 100% compatible with all Amigas.

CW PRICE £169.99

AMIGA MUSIC

Technosound-turbo..... £29.99

Pro-Midi 2 interface..... £24.99

This fully featured professional quality midi interface is very flexible giving semi-patch bay facilities. It has four ports 2 in, 2 out, (inc. FREE midi lead)

GVP Digital Sound Studio High quality sound sampler for all Amiga Computers. £39.99

'MIRACLE' KEYBOARD..... £279.99

It really does teach you how to play!!! Full size keyboard with built in MIDI interface • 100 onboard sounds with effects • ability to customise lessons by use of artificially intelligent software!!

MULTI-MEDIA

Computer world are a major stockist of rombo's multi-media products for the Amiga and P.C. Be assured that we offer extensive technical backup on all Rombo products and that the majority are on demo in our showroom.

Vidi Amiga 12 RT (AGA support)..... £135.99
Real-time colour capture from any video source

Vidi Amiga 24 RT (AGA support)..... £224.99
24-Bit Real-time colour capture from any video source for the professional/serious user

Vidi Amiga 12 (AGA version)..... £77.99

Vidi Amiga 12 (Std version)..... £75.99

Rendale Genlock 8002..... £164.99

Roctec P.I.P View..... £113.99

GVP Genlock NEW LOW PRICE! £284.99
Vidi Amiga 12 price includes insured postage for extra peace of mind!

ACCESSORIES

Control Centre..... £34.99
Heavy duty construction, rubber edging, perfect colour match, makes an ideal workstation for the A500/A500+ A 600 control centre now available.

CW Stereo speakers..... £37.99
Superb sound and excellent dynamics. These two-way stereo Hi-Fi speakers are an Amiga standard.

Analogue Joystick adaptor..... £9.99

Gravis Joystick..... £21.99

Gravis game pad..... £19.99

Intruder 1 (Flight Sims)..... £24.99

Freewheel (Analogue)..... £36.99

Python 1m..... £9.99

QJ Turbo..... £7.99

Cruiser..... £9.99

SB Pro Pad..... £14.99

Zipstick Auto Fire..... £11.99

Konix Analogue (Flight Sims)..... £14.99

BUB..... £9.99

Cruiser..... £9.99

Pro 5000..... £12.99

Mini Pro 5000..... £12.99

Beetle Mouse (for kids) great dpi..... £14.99

Foot Pedal..... £24.99

DATA SWITCHES-(25 pin D type)

2 way..... £15.99 **3 way**..... £17.99 **4 way**..... £19.99

DISKS

Don't confuse these quality disks with others currently available. 3.5" 100% certified error free 70% clip. All disks include FREE high quality CW labels.

10	£4.99	200	£72.99
25	£12.99	500	£174.99
50	£22.99	750	£259.99
100	£39.99	1000	£339.99

Dysan Branded disks- Now available in rainbow packs with clear plastic box + 10 labels at the same price as standard

10	£5.99	100	£52.99
50	£28.99	500	£249.99

1000 Computer World Disk Labels..... £9.99

DISK DRIVES

All drives feature super slim design, enable-disable switch, thru port and come with a 1 year replacement guarantee!

Computer World Deluxe Drive..... £54.99

Roctec Roctite..... NEW £69.99
This famous drive has now been upgraded to include Anticlick and Virus Checker

Disk head cleaner..... £3.99

LEADS & CABLES

Midi-Midi 2m..... £3.99 **Modulator ext.**..... £9.99

Midi-midi 3m..... £4.99 **Amiga-Scart**..... £9.99

Midi-Midi 5m..... £5.99 **Amiga-0033MkII**..... £9.99

Disk Drive ext...... £9.99 **Joystick long ext.**..... £4.99

Mouse/Joystick ext...... £4.99

Mouse/Joystick splitter..... £4.99

***Serial/Modem cables**..... £9.99

***Amiga-Multisync**..... from £9.99

***Amiga-Microvitec**..... £9.99

***Amiga-GPC monitor**..... £9.99

***Amiga-RGB/TV**..... £9.99

***SCSI Cable various**..... £9.99

Printer 1.8m..... £5.99 **Printer 2.0m HD**..... £7.99

GAMES-LEISURE

Graham Gooch Cricket..... £28.99

F-19 Stealth Fighter..... £14.99

Operation Stealth..... £14.99

Tank Platoon..... £14.99

Flashback..... £28.99

Body Blows (Team 17)..... £24.99

Superfrog (Team 17)..... £24.99

Lemmings 2 (Psygnosis) 1Mb..... £27.99

Desert Strike (E. Arts)..... £27.99

Sensible soccer..... £23.99

Chuck Rock 2 (Son of chuck)..... £23.99

Street fighter 2 (US Gold)..... £25.99

B17 Flying Fortress (Microprose)..... £29.99

Zool (Bremiln)..... £23.99

Humans (Jurassic Levels)..... £27.99

Abandoned Places (Ice)..... £32.99

Premier Manager (Bremiln)..... £23.99

Nick Faldo's Championship Golf..... £32.99

Historyline 1914-1918 (Blue Byte)..... £32.99

Sleepwalker-comic Relief (Ocean)..... £23.99

Indy Jones & Fate of Atlantis (US Gold)..... £36.99

Legends of Valour (US Gold)..... £37.99

Wing Commander (Mindscape)..... £32.99

Sportsmasters (Empire) (A1200 compatible)..... £27.99

Inc PGA Tour Golf • European Championship Soccer • Indy 500 • Advantage Tennis Syndicate..... NEW SP.O.A.

The Lost Viking..... NEW SP.O.A.

The Ancient Art of War in the Skies..... NEW SP.O.A.

Goal by Virgin New by Dino Dini..... NEW SP.O.A.

Beavers Grandstam..... NEW £25.99

SOFTWARE

ACCOUNTING

Arena Accounts	£82.99
Personal Finance	£29.99
Manager Plus Home Accounts 2	£39.99
System 3	£38.99
System 3E	£34.99
Cashbook Combo	£34.99
Day by Day	£22.99

ANIMATION

Deluxe Paint 4 AGA	£69.99
Morph Plus	£159.99
Real 3D Classic	£77.99
Real 3D V2	POA
Take 2	£36.99
Personal Paint	£46.99

CAD/DRAWING

X-CAD 2000	£99.99
X-CAD 3000	£249.99

DATABASE

Mailshot Plus	£36.99
Superbase 2	£19.99
Superbase 4	£102.99

MUSIC & SOUND

KCS Level II v3.5	£219.99
Bars and Pipes Pro V2	£249.99
Kits for Bars and Pipes	£44.99
Super Jam v1.1	£69.99
The Patchmeister	£62.99
Triple Play Plus	£164.99
SyncPro	£104.99
One Stop Music shop	£564.99
AMAS 2	£74.99
Clarify 16 (16 bit sampler)	£114.99
Quartet	£39.99
Stereo Master	£29.99
Videomaster	£52.99
Deluxe Music not v20	£52.99
Megamix Master	£28.99
Technosound Turbo	£29.99
Techno Sound Turbo 2	£36.99
The Music Librarian	£29.99

PRESENTATION & SLIDESHOW

Can Do V2	£89.99
Deluxe Video 3	£69.99
Scala 500	£79.99
Scala Professional	£179.99

RENDERING & RAYTRACING

Alternative 3D Textures	£28.99
Essence	£49.99
Morph Plus	£169.99
Pixel 3D Pro	£144.99

SPREADSHEETS

Maxiplan V4	£36.99
-------------	--------

FONT PACKS

Anim Fonts (Vol 1,2,3 or 4)	£32.99
Kara Fonts (Headlines 1,2 or 3, subheads)	£39.99
Video Fonts: (Serif, 2, Sans Serif, 2, or Decorative)	£49.99
Typesmith	£124.99

FRAGMENT SFX & IMAGE PROCESSING

Art Department Pro 2	£134.99
Art Dept Pro Conv Kit	£59.99
Deluxe Paint 4 AGA	£69.99
Imagemaster	£129.99
Morph Plus	£159.99
Pro Vista v3	£59.99

INTEGRATED PACKAGES

Mini Office	£39.99
Gold Disk Office 2	£46.99

LANGUAGES

Amos	£34.99
Amos Compiler	£21.99
Amos 3D	£25.99
Amos Professional	£39.99
Easy Amos	£25.99
Cygnus Ed Pro 2	£59.99
Nisoft Basic	£39.99
Premier Manager (Bremiln)	£16.99
Nisoft Extend	£16.99
Nisoft Dev Pac	£47.99
Nisoft Pascal	£64.99
Lattice C v6+</	

Subscribe to Amiga Shopper now, or you'll regret it

On 1st August the price of a subscription to Amiga Shopper rises to £29.95. If you hurry and get this form to us before that date, you can save £12 on 12 issues of your favourite Amiga magazine delivered to your door

Offer applies to UK subscriptions only; overseas subscribers call ☎ +44 458 74011 for prices

FILL IN THE COUPON BELOW OR CALL OUR CREDIT CARD HOTLINE ON 0458 74011

YES, YES, YES! I WISH TO SUBSCRIBE TO AMIGA SHOPPER

Please tick the subscription you require

12 issues UK £17.95

24 issues UK £33.95

Total amount payable £ .

NAME _____ TELEPHONE NO _____

ADDRESS _____

POSTCODE _____

METHOD OF PAYMENT *please tick*

CHEQUE

POSTAL ORDER

VISA/ACCESS

CARD NO

EXPIRY DATE

Please make cheques payable to FUTURE PUBLISHING LTD and send together with this form in an envelope to the following address (no stamp required):

AMIGA SHOPPER SUBSCRIPTIONS, FUTURE PUBLISHING LTD, FREEPOST, SOMERTON TA11 7BR

AS/MAG/08

OUR EXPERTS TACKLE YOUR REAL-LIFE PROBLEMS

AMIGA ANSWERS

CONTENTS AT-A-GLANCE

A1200.....	39, 48, 53
A3000.....	45
A530.....	40
A570.....	53, 54
Accelerators.....	40, 45, 53, 56
Action Replay.....	56
Agnus.....	48, 53
Assembler.....	46
Bitmaps.....	40
Bridgeboard.....	39
C.....	46
CAD.....	45
Canon printers.....	39
CD-ROM.....	53, 54
CDTV.....	53, 54
Chip RAM.....	40, 48, 53
CMD.....	39
Code Clinic.....	46
Deluxe Paint.....	39, 48
Diskcopy.....	40
Fatter Agnus.....	48, 53
Flicker Fixer.....	56
Floppy Disks.....	48, 53
Gary.....	54
Hewlett-Packard Printers.....	56
IDE Drives.....	39, 53
Install Disk.....	56
JANET.....	56
Music-X.....	39
Opalvision.....	56
PageStream.....	39, 40
Partition.....	53
PostScript.....	45
Power Supplies.....	56
Printing.....	46
Professional Draw.....	39
RAM.....	45, 47, 53
Real-Time Clocks.....	48
Resident.....	48
RF Interference.....	56
ROM Switchers.....	53, 56
SCSI Drives.....	45, 53, 54
Super Denise.....	54
Super Hi-Res.....	48
SysInfo.....	54
VGA.....	39, 47
Viruses.....	45



USING THE ICONS TO FIND WHAT A QUESTION'S ABOUT



BEGINNERS

Questions that raise basic problems or deal with elementary issues feature this icon.



GENERAL

This icon's for general Amiga-related queries or questions that don't fall under other headings.



DTP

This is the icon you'll find next to queries related to the whole area of desktop publishing.



MONITORS

Questions about monitors, including television display problems, will feature this icon.



HARDWARE

This icon's for queries relating to general hardware, excluding kit covered by other headings.



BUYING

This icon indicates a question asking for buying advice in any area, hardware or software.



PRINTERS

If a query concerns printers, printer drivers and hardcopy problems, this is the icon you'll find.



CODING

Questions about coding (no matter which language) will have this icon next to them.



VIDEO

This one's for queries about using your Amiga with video hardware such as genlocks or digitisers.



MUSIC

This icon is for questions about MIDI, sampling, synthesizers and music software.



SOFTWARE

Queries about specific software packages or programs have this icon next to them.



COMMS

If your question relates to comms, including modem problems, this is the icon we'll use.

PRINTS CHARMING

I have an A500 with a Canon BJ-10ex bubblejet printer which I use to print out illustrations from

DPaint and documents from PageStream. Although the print speed from DPaint is quite acceptable, printing from PageStream takes an absolute age. Is there anyway to speed up printing?

**John Mathews
Bristol**

Printing from a desktop publishing program such as *PageStream* does take longer simply because the program doesn't just perform a graphic dump as *DPaint* does. Instead, a DTP program also has to create a very high resolution version of the page in its own memory (up to 360 dots per inch when printing to a BJ-10ex) to ensure maximum print quality. This obviously takes time - hence the wait to print out.

It is possible to speed up printouts from *PageStream* a bit by using the *CMD* utility on your Workbench disk. *CMD* is a very handy little program that traps the output to your printer and writes it to a disk file which can then be streamed out to the printer "en bloc" once *PageStream* has done its stuff. The files that *CMD* produces do tend to be rather large though - around 500K is the average. To use *CMD*, simply swap back to Workbench as soon as you'd like to print your page and then enter the CLI and type the following command, all one single line (and don't forget to replace <filename> with the filename that you'd like the printfile to be stored under!).

```
SYS:system/CMD Parallel <
<Filename>
```

You can then go back into *PageStream* and print your document. You'll notice that instead of streaming the printer information to the printer, the Amiga saves it off to disk. When *PageStream* has finished printing and the drive light is no longer lit, go back to the Shell and type the following command.

```
Copy <filename> PAR:
```

Speed isn't the only advantage offered by this approach. If you have a document that you feel you'll need to print out again in the future (a company logo, for example), you can permanently store it on disk and then print it out again simply by "copying" the printfile to the parallel port. Once

the printfile is there, you'll find that the document will print faster than even *DPaint*! *JH*

GET IT TOGETHER

My brother owns an A500 Plus (with printer) and I am considering buying the new A1200HD,

possibly with the new Commodore 386sx bridgeboard (for the PCMCIA slot). Can you supply any information about this board - for instance, will it take advantage of the AGA chipset, allowing SVGA-type graphics modes?

Also, I would like to link these two machines together using a null-modem cable, creating a mini-network:

- (a) Is this idea feasible?
- (b) Where can I get the necessary software?
- (c) Can both terminals use the printer, hard disk and emulator?
- (d) What would the A500

Plus need upgraded to run Workbench, an application (word processor for example) and the necessary software?

If this type of software is not available, is writing a program to handle such tasks in C a possibility? (If so, are there any books to help me?)

**Tim Massingham
Keswick
Cumbria**

I'm afraid that the A1200HD is not available in this country yet, and according to Commodore is unlikely to be available for some time. Fortunately, it is an easy task to fit a hard disk in a non-HD A1200 - see the feature in *Amiga Shopper* 23 for details. (If you missed that issue, you can order it on page 116.) Alternatively, some major dealers are authorised to fit hard drives to A1200s for you - contact Indi (☎ 0543 419999) or Silica Systems (☎ 081 309 1111), for example, for details.

The 386 bridgeboard does not plug into the PCMCIA, and requires a full expansion slot of the type found in the A2000, A3000 or A4000 in order to work. Currently, there is no way of getting this device into the A1200, and even if you did you could not automatically use SVGA modes with your AGA chipset. You would need to buy a separate VGA card to do that.

The next bit of bad news is that there is no simple way of linking two Amigas together in a network using the serial port. The speed of data transfer using the port (about 3 to 10K a second) is not sufficient to make such a device feasible. Fortunately you can do just the thing

you require with a public domain software package called *ParNet*. This links two Amigas together using the parallel port, and they can both share one hard disk. Contact your favourite PD library - there's a directory on page 112.

I would recommend adding at least another 512K to your 500 Plus if you are going to be doing this sort of thing.

As far as writing such a program yourself goes, if you're seriously interested in learning a language such as C, try following the C programmers series in *Amiga Shopper* (this issue, page 87). *TS*

RIGHT HARD

I have upgraded to an A1200 and wish to install a hard drive. In PC magazines there are countless numbers of IDE drives for sale. Before I buy one of these drives can you answer some questions for me:

1. Does the Amiga use a 40-way connector rather than the 44-way of its PC counterpart?
 2. Are the 40- and 44-way the only two different types of IDE connectors?
 3. Does the Amiga use the 2.5-inch drive, and will it support 3.5-inch hard drives?
 4. Will fitting a hard drive invalidate my warranty?
 5. Does the Amiga power supply have a limit for the size of hard drive it can power?
 6. Does Workbench have an in-built utility to install a hard drive, or will I have to buy a separate piece of software?
 7. Can the Amiga access cache memory on-board a hard drive?
- Lee Colman
South Shields
Tyne & Wear**

The 2.5-inch IDE drives use a small, high-density 44-way data/power connector, which is as far as I know unique to 2.5-inch drives. 3.5-inch IDE drives use a standard 40-way IDC cable and a separate 4-way standard power connector. 2.5-inch drives use one combined cable. It is possible to buy an adaptor for the 40-way cable to enable 2.5-inch drives to be attached, but it is not possible to attach 3.5-inch drives to 2.5-inch connectors (as in the Amiga), because 2.5-inch drives use 5 volt power only and there is not the required 12 volt power line.

So the Amiga 600 and 1200 only support 2.5-inch IDE. Although it is technically possible to add an external 3.5-inch IDE drives, they will need their own external power supply. The Amiga 600 and 1200 both have enough power to power any 2.5-inch IDE drive, regardless of

capacity.

Opening your machine to fit an internal hard drive *does* strictly invalidate your warranty, although in general as long as any faults that may occur were not a result of your hard disk your machine will almost certainly be repaired under the warranty. I once sent back an Amiga for warranty repair that not only had the warranty seal broken, but all the screws missing and the internal shielding bent. They fixed it without question. New Amigas are remarkably reliable, and it is far more likely for your hard drive to fail long before your Amiga does, but obviously hard disk faults will not be covered by your on-site warranty.

Workbench does not come with the required programs to install a hard drive in an Amiga 1200. You should either purchase a pre-initialised drive from an Amiga supplier, or follow the instructions for Amiga 600 hard disk installation given in *Amiga Shopper* 23, but you will require the Amiga 4000 Install disk rather than the Amiga 600HD disk. Also, when formatting your partitions, use Workbench and choose the **DIRECTORY CACHE** option for dramatically faster drive performance.

Cache memory on the hard drive is used purely by the drive to improve performance, and cannot be used by the Amiga directly. *JR*

WHERE'S PRO DRAW GONE?

Could you tell me where I can buy Professional Draw 3? I have tried most of the companies listed in your magazine, and none of them supplies it any more.
**Christopher J Hart
Cheltenham
Glos**

I drew a blank too. I phoned about 25 dealers and got pretty much the same reply from each of them: "Haven't got it. Can't get it." Combine that with the fact that *Pro Draw 3* doesn't work properly on the Amiga 1200, and we can perhaps guess that Gold Disk has withdrawn it from sale while it gets fixed?

If you want to chase them directly, Gold Disk's address is: Gold Disk Inc, PO Box 789, Streetsville, Mississauga, Ontario, Canada L5M 2C2. ☎ 0101 416 602 4000. *JW*

MATCHING MUSIC-X

Can anyone help me locate Music-X (1.1) protocols for a Yamaha RX17 drum machine and a Kawai K1 synthesizer?

By the way, in answer to J

Note: the symbol in listings means do not type a return - the line is simply too long for our narrow columns

Dabell in *Amiga Shopper 22*, *Music-X* can convert *Music-X* files to MIDI and SMUS and vice versa, and there is a suitable program on the *Music-X* utilities disk.
Gavin Dodds
Sunderland
Tyne & Wear

I'm afraid I don't know of any collections of *Music-X* protocols but if there's anyone out there who does know of a suitable source I'll gladly pass the details on through these pages. And thanks for the file conversion info. **PAO**

WHEN IS A DOS NOT A DOS?



BEGINNERS

1. I have a problem with copying disks. When I try to Diskcopy from the Shell using this command:

```
DISKCOPY DF0 to DF0
```

the Shell gives me this error message:

```
CANNOT OPEN DOS DEVICE.
```

Is this because the Workbench disk has not got this device on it, or could there be another problem on the Workbench disk?

2. When I try to print pictures from *DPaint 3* on my *Citizen 120D+* printer, running on an *EpsonQ* printer driver, the only thing that gets printed out is a page of scribble. Do I have to use a different driver, or am I just missing

something simple?
3. After rushing out to get *Amiga Shopper 21* to get my hands on the cover disk, I got it home only to discover that I could not get into it, despite following the instructions to the letter. I still cannot get the disk to work. I assume that all the disks are the same – that is, to see the files I have to use "Show all Files" from the Window menu. When I type in the command:

```
cd AS_Shareware_Vol1
```

all I get is this message:

```
file not executable return code 20
```

Obviously there is a problem somewhere along the line, but where?

David Waller
Birmingham

1. This is a simple problem of syntax. Open a Shell and try it exactly like this:

```
Diskcopy from Df0: to Df0:
```

An alternative is:

```
Diskcopy Df0: Df0:
```

It may be that you got your info from the *Enhancer* manual which comes with the A500. There are some mistakes in the syntax, and only trial and error will solve the mysteries.

2. EpsonQ is a 24-pin printer driver, and consequently will only give you garbage with your 120D+. I suggest you get the *Citizen Print Manager* disk, which will solve your needs. Citizen sent dealers bucket-loads

free – try sweet-talking your local dealer. If you fail to grovel sufficiently, then worry not, the disk is only about £15, and I think the difference in quality will justify the outlay. Otherwise, you could use the EPSONX[CBM_MPS_1250] printer driver supplied on your extras disk.
3. One problem with the command statement that you tried was the fact that you missed the colon ":" off the end of "AS_Shareware_Voll:". This is always necessary when addressing a disk. (It's a very easy mistake to make, and that was one of the reasons we changed the format of the later *Amiga Shopper* cover disks to make it easier for more inexperienced Amiga users to get at the programs.) However, the error you got was not the usual one for this sort of mistake. Check the C directory of your Workbench disk – I suspect some of the commands are at fault. **WR**

THE UPGRADE PATH



GENERAL

I am getting tired of waiting for my Amiga to catch up with me when running

processor-intensive programs, so I have decided to upgrade my 68000 CPU. My current setup is as follows: A500 Plus, 2M Chip RAM, GVP Impact Series II 120Mb drive with 2Mb RAM. I would like to ask a few questions that would help in my choice of upgrade. I am not bothered about opening up my machine.

1. Does the ADSpeed by ICD offer much of a speed increase, and is it good value for money?
 2. Are GVP offering an upgrade to the A530, or will they be in the near future?
 3. What is the advantage of having a 28MHz 68040 over a 30 or 40MHz 68030?
 4. Will a faster processor cause some badly-programmed games to go ridiculously fast?
 5. What board would you recommend?
 6. Would I be better off upgrading to one of the new Amigas with the faster processors – that is, the A1200 or A3000?
- Paul Tucker
Grimsby
Humberside

This is a tricky one to answer, because which board I would personally recommend rather depends on what you are planning on doing with the machine. If you are a heavy DTP user, or work with ray tracing, then a floating point unit is important, for example. I'll do my best to answer your questions, but I strongly recommend that you read the feature in *Amiga Shopper 27* on accelerators – that should help you

to decide on which would be best for you depending on your uses for the machine. (If you need to order that issue, turn to page 116.)

1. ADSpeed certainly offers a speed increase, and if money is tight it is worth looking into. I would recommend you saved for a much faster processor though.
2. No, but this would be your ideal upgrade path. If you could, it is worth selling your current hard disk and buying an A530. This is the easiest way of doing this, and you will get the advantage that everything is in one neat box.
3. The 68040 is a very fast chip indeed, and at 25MHz it should easily outrun a 40MHz 68030 in most jobs. It has an FPU (Floating Point Unit) built in.
4. See above!
5. Again, this entirely depends on your uses of your Amiga. If you do not particularly need 256 colours, then the A3000 represents excellent value for money currently. The 68020 in the A1200 is fast, but not blindingly fast. If you really want speed then you'll want an improvement over that.

I would strongly recommend that you think carefully about what you use your machine for before shelling out money on an accelerator. **TS**

PAGESTREAM FOR SALE



DTP

I use *PageStream 2.2* to produce a weekly "For Sale/Wanted" type publication, with a circulation of around 2,000. The master is printed on my *Citizen Swift 24e* and then photocopied 2,000 times. I have three questions for you.

- 1 Can you recommend a laser printer to do the above job instead of a photocopier? The maximum I can spend is £1,500. Or am I better sticking with the photocopier?
 - 2 Concerning the scaling of imported scans into *PageStream*. Why do they still appear to be stretched horizontally, even after they've been scaled to 80% of their height?
 - 3 Does scaling bitmaps to 20.83% (or 21%, which is the closest I can get with *PageStream*) really give the best output on a 360 by 360 dpi printer? When I do this, using a 50 lpi screen frequency, the output is no better.
- Bill MacTeart
Am Polleagan
Outer Hebrides

1 Depends how much the photocopying is costing you. My local copyshop will do 2,000 A4 copies for £60 plus VAT – 3p per copy. By the time you've added up the cost of the toner used, the paper and the wear

continued on page 45

DIY DISASTERS

MAKING THE SWITCH



HARDWARE

Help! My own fault, this one. I changed the half-Mb trapdoor to Chip RAM. I had a "bright" idea to put a switch in to be able to change trapdoor half-Mb from Chip to Fast and back. This did not work, so I changed back to Fast RAM. Now after 10 minutes' use from cold boot, or as soon as I begin any intensive graphics use, the screen corrupts and then blanks.

After warm boots, this happens quicker. I have rechecked all solder joints and changed back to 1Mb Chip RAM, but the results are the same.
Mark Adams
Bexley
Kent

You've blown your 8372A Agnus chip, I'm afraid. Replace this, make the changes to permanent 1Mb Chip RAM and forget about switching back to half-Mb Chip – there's so little software that now

requires the trapdoor Fast RAM that it's not worth the bother, in my opinion. **JR**

AN OUNCE OF PREVENTION



HARDWARE

I have been thinking about modifying my Amiga 500 to have 1Mb Chip memory,

but I am worried about incompatibility problems. Is it possible to add a switch that could change from 1Mb Chip memory to half-Mb Chip, half-Mb Fast RAM?
Colin Cassidy
Rothesay
Bute

It is possible, but as Mark Adams discovered, not only is it difficult, but you can damage your machine doing this. My advice is to upgrade to 1Mb Chip RAM and keep it that way. Over 90% of software is compatible with 1Mb Chip RAM – all new Amigas have 1Mb Chip RAM fitted. **JR**

MEMORY EXPANSION

1Mb x 1	- 80ns	DIP	4.35
256 x 4	- 80ns	DIP or ZIP	4.35
1Mb x 4 (44C1000)	- 80ns	A3000 ZIP	16.04
1Mb x 4 (44C1000)	- 80ns	Static Col ZIP	16.04
1Mb x 8	- 80ns	SIMMs (GVP)	30.55
4Mb x 8	- 80ns	SIMMs (GVP)	123.38
4Mb (32)	- 60ns	COMBO 64 Pin	170.37
4Mb (32)	- 70ns	4000/30 72 Pin	160.85

Please phone for the latest prices. VAT included. Delivery £4.70.

VISA **KINGSWAY UK LTD** **Access**
 Phone: 0923 836473 Fax 0923 836474
 18 Foxfield Close, Northwood, Middlesex HA6 3NU

FILE SECURITY FOR THE AMIGA 500/600

Encrypt your files with the top quality RSA-algorithm.
Tutorial and use software. (68000 processors only)

FEATURES

- disk-to-disk encryption/decryption
- plus RSA - station set up
- plus prime number generation software

Send £45 (p&p inclusive within U.K.) to
ROSNEH SERVICES (071 372 0320)
 LINBURN HOUSE, 342 KILBURN HIGH ROAD
 LONDON NW6 2QJ

AMIVISION SOFTWARE PRESENT

PowerBase v3.30

The POWERful dataBASE system

- Up to 10,000 records on a 1MB Amiga
- Easy to use - pull down menus, V.C.R. style control panel, and a separate pop up menu with the most used functions.
- 8 POWERful field types, include IFF pictures (even in HAM mode) and unlimited length text files into your records. Calculate fields automatically from others.
- Incredibly powerful record filtering
- Lightning fast searching (2 types) and sorting (3 types)
- Label printing, reporting and many other printer options
- Design an unlimited number of form layouts
- Output data to screen, printer, labels, or file for mail merging
- View your records in 4 powerful modes:- page, record, table, and the new form layout
- Hard disk installation utility, additional utilities, and example files
- Other features include:- timed auto save, alarm, many preferences (including a printer preferences section), add/edit fields at any time, record calculation, key macros, keyboard shortcuts, password protection, PAL/NTSC screen modes, personalised, intelligent date fields, on-line help for all features, easy record editing, and much more all from one package.
- Widely regarded as the best value for money database system available on the Amiga today.

"An essential purchase"

Mr T Wagstaff, Mansfield

"the best and most powerful database for under £100 on the Amiga"

Amiga Shopper

"the finest example of business software to date"
"Incredibly easy to use"

CU Amiga

"I have never seen such a powerful database that costs so little before, nor have I come across such a polished program that is so easy to use."

9/10 - Amigamaniac Magazine

"An incredibly powerful database program"

Amiga Format Gold Award

A small selection of the praise received so far.

Complete with instruction manual for just £14.95!

FREE FREE FREE
 Working demo disk & catalogue
 Send S.A.E. or 20p to cover P&P

OTHER AMIVISION SOFTWARE PRODUCTS INCLUDE
 (FREE Catalogue available upon request)

POWER PLANNER - Personal organiser (Diary, address/telephone book, automatic reminders, regular events etc.)	£5.00
MENU POWER - Create menus for your disks (add an IFF picture to the background - stunning)	£5.00
WORD POWER v2 - Complete word utility (Crossword/anagram solving + loads more) 36,000+ word dictionary	£9.95
FORMULA ONE CHALLENGE - Complete simulation for 1-4 players, very detailed includes 1993 season	£9.95

The POWER COLLECTION

PowerBase v3.30 • Word Power v2 • Power Planner • Menu Power • & Disk Power
SPECIAL INTRODUCTORY OFFER - SAVE £15 - ORDER NOW FOR JUST £24.95!

All of our programs require 1MB of memory and are compatible with all Amigas including 500, 500+, 600 & 1200
 Prices include P&P for UK. Overseas orders please add £1.50.

Please make cheque/postal order payable to:- S. Rennocks

DEPT. AS, 1 CHERRINGTON DRIVE, GREAT WYRLEY, WALSALL WS6 6NE

New Horizon Computers

The Hard Drive Specialist

A1200/40 MEG HD

SPECIAL OFFER
£475.00

INC VAT



Other Sizes Available
 Call for Latest Prices

INCLUDES 2 YR
 EXTENDED WARRANTY

HARD DRIVE DIY KITS FOR A1200 OR A600

INCLUDES HDTOOLBOX AND INSTALL 3.0/2.0
PHONE FOR LATEST LOW LOW PRICES
 20, 40, 63, 80, 85, 128, 137, & 210 Meg In Stock Now !!!

☆☆☆ INSTALLATION ☆☆☆

New Horizon will collect your Amiga, fit the drive of your choice and deliver it back to you within 48 hours. Full 12 month RTB Warranty on your Computer when we install the drive. Wang UK carry out our repairs. Phone our Sales Hotline for further details.

☆☆☆ SPECIAL OFFER ☆☆☆

A1200 BLIZZARD

32 BIT TRAPDOOR
MEMORY AND FPU ACCELERATORS

Includes Real Time Clock and Zero Wait State Memory

MODEL	CONFIGURATION	PRICE
A1200/4	4 MEG 32 BIT FAST MEMORY	£169.00
A1200/4A	4 MEG PLUS 14 MHZ 68881	£218.00
A1200/4B	4 MEG PLUS 20 MHZ 68882	£248.00
A1200/4C	4 MEG PLUS 33 MHZ 68882	£268.00
ADD4	ADDITIONAL 4 MEG MEMORY	£149.00

HOW TO ORDER



1. By Phone. Next Day Delivery on Small Items add £5.00. Next Day delivery on Computers, Monitors and Printers add £12.00



2. By Post. Send a cheque or Postal Order made payable to New Horizon Computers and post with your Order to

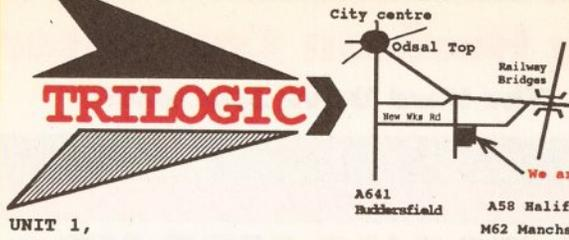
New Horizon Computers (Mail Order)
 High Hope, Lea,
 Ross on Wye, Herefordshire HR9 7LN



CREDIT CARDS WELCOME **VISA**

SALES HOTLINE 0989 750260 TECH SUPPORT 0989 750337

OPEN SUNDAY 10-3PM.



Open Mon Fri 8am-6pm, Sat 8am-4pm. OPEN SUN 10-3PM. We're easy to find, just 1.5 miles from the M62. Easy parking. Leave M62 at junction 26, take A638 to Bradford, uphill, after about 1.5 miles, past the park & just over a railway bridge, turn left onto New Works Rd. We're on the left 400yds further on opposite a PO mail box.

EVERYTHING YOU NEED FOR YOUR AMIGA AT LOW PRICES

UNIT 1, 253 NEW WORKS RD, BRADFORD, UK, BD12 0QP Est 1984 FAX 0274 600150

SALES 0274 69 11 15 OPEN EVERY DAY

ACCESS VISA SWITCH DELTA CONNECT AMEX FAST PROFESSIONAL MAILORDER SERVICE SAMEDAY DESPATCH

1) Order by phone using your credit, cheque, or debit card. 2) Order by Mail - sending cheque bankers draft or postal orders payable to TRILOGIC.

EXPORT ORDERS WELCOME None EC countries - deduct 15% and add carriage. For EC Countries - UK vat must be charged from 1-1-93.

MICE & JOYSTICKS ULTIMATE PRO ANALOGUE JOYSTICK NOW £19.99 Superb low cost smooth action Analogue joystick with fire button on the end, plus preselectable X & Y trimmers, Microswitch fire buttons; autofire (not all games support autofire) Ideal for flight simulators etc (Not all games support analogue joysticks)

MOUSE / JOYSTICK PORT SWITCH £12.99 * Has sockets for mouse & joystick. * Push button selects mouse or joystick. * Uses no power unlike other types. * Saves wear & tear on mouse port.

AMIGA TRACKBALL £34.99 BUDGET REPLACEMENT MOUSE £15.99 OPTICAL MOUSE £37.99 PYTHON JOYSTICK £9.99 TOPSTAR JOYSTICK £19.99 MEGASTAR JOYSTICK £21.99 SUPERSTAR JOYSTICK £13.99 IPISTICK AUTOFIRE £12.99 SPEEDING AUTOFIRE £11.99 SPEEDING ANALOGUE £14.99 PC 5000 BLACK £12.99 SPEEDING ANALOGUE £11.99 MOUSE MAT £3.99 MOUSE HOLDER £1.99 JOYSTICK EXTENSION LEAD (3m) £7.99 2 PLAYER ADAPTORS £7.99 PC ANALOGUE JOYSTICK CONVERTER £7.99 Use PC analogue joystick on Amiga. PC ANALOGUE JOYSTICK £14.99

DISKS & BOXES TOP QUALITY BLANK D5/DD 1.5" DISKS (DYSAN) IN BOXES OF 10 WITH LABELS. 1 PACK OF 10 IN STORAGE BOX £6.99 2 PACKS OF 10 IN STORAGE BOX £11.99 5 PACKS OF 10 IN STORAGE BOX £29.99 10 PACKS OF 10 IN STORAGE BOX £54.99 1PK OF 10 D5/HD 3.5" DISKS £11.99 ROLL OF 1000 DISK LABELS £12.99 3.5" LOCKABLE DISK BOXES ETC. HOLDS 40/50 DISKS HINGED LID £6.99 HOLDS 80 DISKS HINGED LID £7.99 HOLDS 100 DISKS HINGED LID £8.99 HOLDS 260 DISKS DRAWER TYPE £29.99 HANDY 20 SIZE FLIP TOP BOX £1.99 3.5" DRIVE HEAD CLEANER £3.99

BOOKS & VIDEOS * DISK INCLUDED FREE WITH THESE BOOKS AMIGA FOR BEGINNERS £10.99 AMIGA BASIC INSIDE & OUT £21.99 AMIGA GRAPHICS £21.99 C FOR BEGINNERS £17.95 DESKTOP VIDEO £18.95 GRAPHICS INSIDE & OUT £31.95 MAKING MUSIC ON THE AMIGA £27.99 BEST OF AMIGA TRICKS IN TIPS £15.00 * SPECIAL PRICE TO CLEAR! USER INTERFACE MANUAL £18.99 HARDWARE REF MANUAL £21.99 ROM KERNEL REF MANUALS - EACH £28.95 VIDEOS MIDI & MUSIC VIDEO £14.99 DELUXE PAINT 4 VIDEO £14.99 ADVANCED DELUXE PAINT 4 VIDEO £14.99

DIGITISERS, GENLOCKS, SCANNERS

GVP GENLOCK NEW LOW PRICE £294.99 Composite or S-video inputs & outputs; Keyer capability; Built-in RGB splitter for use with video Digitiser, audio input switching. Software & Amos controlled. SUPERB! ROCGEN PLUS £139.99 A superb value Genlock with overlay & fader controls. ROC KEY Chroma keying unit £269.99 The ideal partner for the RocGen Plus. VIDEO 12 FRAMEGRABBER & RGB SPLITTER £84.99 VIDEO 12 + TAKE 2 + MEGAMIX MASTER £164.99 VIDEO MASTER COLOR & VIDEO DIGITISER £54.99 SUPERFIC SOUND FRAME GRABBER & GENLOCK £499.99 COLORPIC COLOUR FRAME GRABBER/DIGITISER £399.99 RENDALE SUPER 8002 SVHS GENLOCK £493.99 RENDALE 8002B GENLOCK with faders - key modes £179.99 RENDALE 8002 GENLOCK - LOW COST HI QUALITY £134.99 GVP IV 24 24BIT GRAPHICS CARD FOR A1500/2000 £989.99 CBM DISPLAY ENHANCER FOR A1500/2000 BARGAIN £99.99 CD TV £349.99

ALL PRICES INCLUDE VAT

SPECIAL PRODUCTS

SUPERFI 2 STEREO SYSTEM - HI FI QUALITY A VERY HIGH QUALITY, PROFESSIONAL, & POWERFUL STEREO BOOKSHELF SPEAKER SYSTEM. * 20WATT/CHANNEL * BASS CONTROL * TREBLE CONTROL * VOLUME CONTROL * 32-20KHZ RESPONSE * PHONO INPUT SETS * CONNECTING LEAD

AMIGA ROM SWITCH FOR A500/500+1500 NOW £24.99 Our Keyboard operated two way Rom switch enables you to use either of 2 Workbench roms. To switch over, just hold down Control/Amiga keys until you hear a bleep. (Release them before the bleep to 'warm start' with the current rom. Fits A500/500+/1500/2000. Fitting invalidates computer warranty unless fitted by us. Fitting charge £15.00 Please state which you have Amiga when ordering. ROM SWITCH & 1.3 ROM only £54.99 ROM SWITCH & 2.04 ROM only £59.99

5 PORT PORT-MIDI INTERFACE £24.99 Our unique 5 port Midi interface has In, Out & thru sockets plus two additional switchable Out or Thru sockets for analogue versatility. So you can have 1 in, 1 out & 3 thru, or 1 in, 1 thru & 3 out, or in, 2 outs & 2 thru! Fully compatible with all Amiga Midi software, & most keyboards. Extra Midi leads 1.2m - £1.99 3m - £2.99

AMIGA PRINTER PORT EXPANDERS FOR USE WITH PRINTERS, SAMPLERS, VIDEO DIGITISERS, SCANNERS ETC These compact fully switched Expansion boxes enable you to connect up to four peripherals to your computer. The connectors on the units are the same type as the Computer's printer connector so your peripherals just plug straight in. A connecting lead worth £10.99 - 2m for use with printers only, or 300cm long if used with Digitisers, scanners & samplers (state which req'd) is supplied free to link the Expander to the computer. All 25 connections are switched. 36 way Printer shavers are also available - share one printer with 2 or more computers - phone for prices. 2way - £24.99 inc cable 3way - £27.99 inc cable 4way - £29.99 inc cable

TWO WAY SCART SWITCH £17.99 This compact switch box converts most TVs & TV monitors to DUAL SCART INPUT. Thus you can connect your Amiga & your VCR to the one scart socket on your TV. A push button switch selects input one or input two - ie VCR or computer. RGB, Audio & Video inputs are switched. Also suitable for Satellite receivers.

SPARES, ACCESSORIES & MISC ITEMS

KICKSTART 1.3 ROM £31.99 KICKSTART 2.04 ROM £39.99 TV MODULATOR (exchange) £19.99 FATHER AGNOS 8372A £19.99 SUPER DENISE £39.99 GARY £19.99 8520A I/O CHIP £15.99 I/MC X 9 SIMMS £134.99 4MEG X 9 SIMMS £139.99 256Kx4 DRAMS for A590 1meg £134.99 AMIGA INTERNAL DRIVE £59.99 MAINS SUPPRESSOR BLOCK 4WAY £12.99 UPRATED A500 POWER PACK £44.99 A590 REPLACEMENT PSU £49.99 GVP REPLACEMENT PSU £49.99 GVP GENUINE PSU £69.99 EXTERNAL DISK DRIVE PSU £29.99 * Compatible type - Genulink replacements available - POA

AMIGA SERVICE DEPT Includes parts & labour, excludes psu, disk drive & keyboard faults. PAST TURNAROUND SUPERB! A500 MODULATOR REPAIR £19.99 NEW REPLACE INTERNAL DRIVE £69.99 inc drive A500 PSU REPAIR £29.99 PIT HARD DRIVE TO 600/1200 £15.00 (NO charge if fitted at time of purchase.) Add £10 for Saturday turnaround (by prior arrangement only). *where spare parts available. Call in or send by Insured post enclosing return carriage - see 'How to Order' for carriage charges.

BRUCE SMITH BOOKS

UNDERSTANDING IMAGINE £29.95 (includes disk) BOOK SALE (Mostly Amiga Basic books) ELEMENTARY AMIGA BASIC £5.00 INSIDE AMIGA GRAPHICS £5.00 1ST BOOK OF THE AMIGA £5.00 2ND BOOK OF THE AMIGA £5.00 AMIGA APPLICATIONS £5.00

SAVE £££ WITH OUR SUMMER SPECIALS

ADVANTAGE £59.99 NEW SAVE PAPERSTREAM 2.22 £69.99 £20 NORTHWORTH 24GA £74.99 £10 DISKMASTER II £34.99 £10 HOME ACCOUNTS 2 £34.99 £5.00 MUSIC X 1.1 £19.99 £5.00 SUPERJAM £39.99 £10.00 SCAVA 500 £69.99 £5.00 AUDIO ENGINEER 2 £159.99 £10.00

LOOK OUT FOR OUR OTHER BIG PRICE REDUCTIONS ON...

MIRACLE KEYBOARDS & 2 FREE SOUND COLLECTIONS GVP A500 HARD DRIVES GVP G-LOCK GENLOCK ROCLITE RF382 3.5" MICRO DISK DRIVES 40,52 & 105MEG SCSI 3.5" HARD DRIVES UPGRADE YOU A590 OR GVP FROM £139.99

BACKUP UTILITIES

X COPY PRO NEW £34.99 Latest version complete with NEW Mk 2 Automatic Cytone external drive adaptor. Highly successful. MK1 CYCLONE ADAPTOR £12.99

EDUCATIONAL

MANY TITLES REDUCED ADI ENGLISH; MATHS; FRENCH £18.99 ADI JUNIOR BANKS £14.99 ANSHERBACK QUIZ £14.99 ANSHERBACK JUNIOR/SENIOR £14.99 BETTER MATHS (12-16) £17.99 BETTER SPELLING (8+) £17.99 DATAMOR £14.99 DISTANCE SONS V.1 £15.99 FUN SCHOOL 4 RANGE £17.99 FUN SCHOOL SPECIALS £18.99 FRENCH MISTRESS £15.99 GERMAN MASTER £15.99 ITALIAN TUTOR £15.99 JUNIOR TYPIST (5-12) £17.99 KIDS ACADEMY: PAINT POT 4/10 £14.99 KIDS ACADEMY:ALVIN PUZZLE 6/8 £14.99 KIDS ACADEMY:SHOPPIN' BARE £14.99 KIDS ACADEMY:WHICH,WHERE 4/8 £14.99 LETS SPELL SERIES £14.99 LINKWORD LANGUAGES £17.99 MATHS TALK (5-11YRS) £18.99 MATHS TALK FRACTIONS £18.99 MATHS MANIA £17.99 MATHS ADVENTURE £19.99 MICRO MATHS £18.99 MICRO FRENCH £18.99 MICRO ENGLISH £18.99 MICRO GERMAN £18.99 MICRO SCIENCE £18.99 MEGA MATHS £18.99 MONEY MATTERS (4-7YRS) £14.99 NOODY'S PLAYTIME £18.99 PLAYWAYS £18.99 PUZZLE BOOKS 1 & 2 £14.99 READING WRITING COURSE £18.99 RHYMING NOTEBOOK £19.99 SPANISH TUTOR £15.99 TARGET MATHS (4+) £16.99 VOYAGER 1.1 £54.99

BARGAIN PRICE

* WORDS & NUMBERS * KID'S TYPE * GAME SET & MATCHES * WEATHER WATCHER * WHAT IS IT WHERE * CALENDAR QUIT IS IT ?

'MIRACLE' KEYBOARD

"Teaches you how to play" Includes 4 octave FULL SIZE touch sensitive Keyboard, with Midi interface built-in. 400 Instrument sounds & effects. + Artificial intelligence software for the Amiga which customises the lessons to each individual. NOW £249.99 SAVE £50.00

TOP 50 GAMES

A320 AIRBUS £25.99 A TRAIN £25.99 ANCIENT ART OF WARS IN SKIES £25.99 ABANDONED PLACES 2 £25.99 ARCHER HARELENS POOL £18.99 ARCHER BREED SPEC ED £10.99 ASSASSIN £18.99 BEAVERS £18.99 BODY BLOWS £19.99 B17 FLYING FORTRESS £25.99 CAMPAIGN £25.99 CHAOS ENGINE £21.99 CHESSMASTER 2100 £112.99 CHUCK ROCK 2 £18.99 CIVILISATION £24.99 CREATURES £18.99 CRAZY CARS III £18.99 COMBAT AIR PATROL NEW £22.99 CURSE OF ENCHANTIA £25.99 CYTRON £22.99 DARKSEED £26.99 DESERT STRIKE NEW £21.99 FLASHBACK £18.99 FORMULA 1 GRAND PRIX £25.99 FIS STRIKE EAGLE II £25.99 GROOM COOCHES WOHAN CRICKET £18.99 GOBLINZ 2 £21.99 HARRIER ASSAULT £25.99 HISTORY LINE NEW £24.99 HUMANS £21.99 HUMANS 2 £21.99 INDIANA JONES & PAIR OF ATLANTIS £18.99 INDIANA JONES ADVENTURE £26.99 JIMMY WHITE'S SNOOKER £21.99 KGB NEW £22.99 KNIGHTS OF THE SKY £26.99 LETHAL WEAPON £18.99 LEGENDS OF KYRANDIA £25.99 LEGENDS OF VALOUR £25.99 LEMMINGS 2 £21.99 LION HEART £20.99 LINKS £20.99 LINKS COURSES £12.99 LOTUS TURBO 3 £18.99 MONKEY ISLAND 2 £26.99 NICE FALDO'S CHAMPIONSHIP GOLF £25.99 NIGEL MANSELLS WORLD CHAMP £21.99 PGA TOUR GOLF £21.99 PIRATES £18.99 POPULOUS 2 PLUS REDUCED £24.99 PREMIERE £21.99 PREMIERE MANAGER £18.99 PROJECT £18.99 RAMPART £18.99 REACH FOR THE SKIES £22.99 RED ZONE £18.99 ROAD RASH £18.99 ROBOCRAT £21.99 ROME AD '92 £21.99 SENSIBLE SOCCER 92/93 £18.99 SIM ANT £25.99 SIM EARTH £25.99

ENHANCED 1200 GAMES

ZOOZ 1200 £119.99 FOLLETS £18.99 WING COMMANDER £26.99 SLEEPWALKER £18.99 SLEEPWALKER 1200 £25.99 NIGEL MANSELL1200 £21.99 MORE AMIGA GAMES... SHADOW OF THE BEAST III £21.99 SPORTSMASTERS £22.99 STREET FIGHTER II £19.99 SLEEPWALKER £18.99 STRIKER £18.99 SHUTTLE £22.99 SUPERPROG £18.99 SWORD OF HONOUR £18.99 THE MANAGER £18.99 TRODDERS £18.99 VIKINGS £25.99 WALKER £18.99 WING COMMANDER £26.99 WORLD CLASS CRICKET £21.99 WWF 2 £18.99 ZOOZ £18.99 ZOOZ 1200 £119.99 COMPLETIONS COMBAT CLASSICS £21.99 DREAM TEAM £18.99 LEMMINGS TWIN PACK £22.99 MEGA SPORTS £18.99 QUEST & GLORY £22.99 SIM CITY & POPULOUS £21.99 SUPERFIGHTER £18.99

£5 OFF MOST MEGADRIVE GAMES

MEGADRIVE CD ROM £264.99 POPULAR PC GAMES DISCOUNT PRICES EG: STRIKE MAXIMUM OVERKILL £13.99 COMMANDER £35.99 EYE OF THE BEHOLDER £28.99 PC SERIOUS SOFTWARE. WINDOWS 3.1 £94.99 TIMWORKS 3 £144.99 PARADOX SE £69.99 QUATRO PRO FOR DOS & WINDOWS £109.99 WORDSTAR FOR WINDOWS £109.99 SAGE MONEYWISE £49.99 ALL PRICES INCLUDE VAT GOLDSTAR PC OFFER 386SX25 PC WITH 40MB HD; 2MB RAM; 14" SVGA COLOUR MONITOR; DOS 5 & WINDOWS + MOUSE; 12MONTHS ON-SITE WARRANTY. FEW ONLY AT £699-IVAT

OFFICIAL ORDERS FROM GOVERNMENT & EDUCATIONAL ESTABLISHMENTS WELCOME. PRICES WERE CORRECT AS OF 3-4-93, but as our crystal ball is broken, some may have changed by the time you read this, due to currency fluctuations & manufacturers/suppliers price increases. We do make mistakes from time to time too! £400. Please phone if in doubt. © TRILOGIC 1993 All rights reserved. All registered Trademarks are acknowledged. Orders are most welcome but please phone first to check availability & avoid disappointment - we try to keep our items in stock unlike some of our competitors and will gladly put items aside for you to collect, but shortage of some items do occur from time to time.

AMIGA 1200HDs A1200

AT LOW PRICES.

A1200+40MEG HD	£499.99	SPECIAL OFFER	£939.99
A1200+60MEG HD	£559.99	ANY A1200 COMPLETE WITH BATTERY BACKED CLOCK - ADD £18.00	£999.99
A1200+80MEG HD	£589.99		£1029.99
A1200+120MEG HD	£689.99		£1129.99

PRICES INCLUDE 2YR EXTENDED WARRANTY

WITH CUBSCAN MONITOR
AMIGA 1200 COMIC RELIEF £379.99

NEW LOW COST

AMIGA 4000⁰³⁰ RANGE

WITH 80MEG OR 120MEG HDs PLEASE PHONE FOR LATEST PRICES & SPECS

NEW LOW PRICES ON ALL 600s

AMIGA 600 STANDALONE	AMIGA 600 'WILD, WEIRD WICKED'	AMIGA 600HD 'EPIC' PACK
FROM £199.99	FROM £229.99	FROM £339.99

AMIGA 500 PLUS LIMITED STOCKS

STANDALONE	2Meg versions only	CARTOON CLASSICS
> BUILT-IN 3.5" DISK DRIVE	only £189.99	> BUILT-IN 3.5" PLUS DISK DRIVE
> 1MEG RAM	add just £35.00	> LEMMINGS
> MOUSE		> CAPTAIN PLANET
> TV MODULATOR		> THE SIMPSONS
> WORKBENCH 2.04		> DELUXE PAINT 3
		ONLY £224.99

PRINTERS

NEW CITIZEN SWIFT 90 £179.99
THIS BRAND NEW MODEL replaces the Swift 9 COLOUR
Spin: Up to 240cps in high speed draft & 54cps HQ printing speed. 6 HQ built-in fonts. Friction & tractor feeds. Paper park. Low cost ribbons. 2 year warranty. Epson FX850 & IBM Proprinter III emulations. Low noise level, & 'quiet mode'.

CITIZEN SWIFT 9 COLOUR ONLY £179.99

Spin: 19cps draft, 48cps HQ printing speed. 4 built-in fonts. Friction & tractor feeds. Paper park. Low cost ribbons. 2 year warranty. Epson & IBM Proprinter emulations. Low noise level.
BURY LIMITED STOCKS LEFT.

CITIZEN SWIFT 240C COLOUR £284.99

24 pin; 240cps draft & 80 cps letter quality print speed. 9 fonts, 2 scalable fonts. Paper parking, push & pull tractor feed, friction feed. Epson LQ570, NEC P20 & IBM emulations. Ultra low noise level, & quiet mode for even lower noise. 2 year warranty.
128K RAM EXPANSION £33.99

CITIZEN SWIFT 200 SUPERB MODEL & ONLY £209.99

24 pin; 240cps draft & 80 cps letter quality print speed. Nine letter quality fonts, 2 scalable letter quality fonts. Paper parking, push & pull tractor feed, friction feed. Epson LQ570, NEC P20 & IBM Proprinter24xe emulations. 2 year warranty.
128K RAM EXPANSION £33.99

CITIZEN PROJECT INKJET LASER QUALITY PRINT £396.99 INC VAT

300dpi Laser quality 50 nozzle ink jet printer. Fast & very quiet. 360cps draft & 240 cps letter quality print speed. Three letter quality fonts & optional font cards. HP Deskjet Plus emulation. Optional 128k & 256k ram cards. 100 sheet automatic feeder.
Ink cartridges £13.99

SEIKOSHA OP 104 budget LASER PRINTER £559.99 inc vat

Four page per minute; HP Laserjet IIP emulation; 300x300 DPI; ltr on site warranty.
Postscript version with 2meg ram £849.99 inc vat

RICOH LP1200 LASER PRINTER £799.99 inc vat

6 pages / minute; PCL5 with scalable fonts; upto 400dpi resolution (300 standard, 400 requires extra 2meg ram); 2meg ram as standard; straight paper path; resolution enhancement; flash rom for downloading new firmware; IC card slot for flash roms; serial & parallel ports; 1 yr on-site warranty.

AMIGA 500 HARD DRIVES

PRICES DOWN

FURTHER REDUCTIONS ON SOME ITEMS

GVP HD8 FOR A500 & 500+ - NO DRIVE	£184.99
GVP SERIES II HD8+ 42 Meg for A500 - PRICE DOWN -	£244.99
GVP SERIES II HD8+ 80 Meg for A500 - PRICE DOWN -	£345.99
GVP SERIES II HD8+ 120meg for A500 - PRICE DOWN -	£389.99
GVP SERIES II HD8+ 210meg for A500 - now only	£575.99
The HD8 series II can accept either 1 or 2 or 4, 1 meg simms; OR two, 4 meg simms.	
GVP SERIES II HCB for A1500/2000 - NO DRIVE	£119.99
GVP SERIES II HCB + 42meg for A1500/2000	£285.99
GVP SERIES II HCB + 80meg for A1500/2000	£334.99
GVP SERIES II HCB + 120meg for A1500/2000 - now only	£409.99
GVP SERIES II HCB + 210meg for A1500/2000 - now only	£559.99
The HC 8 Series II can accept upto 8, 1meg x9 Simms in 2 meg steps.	
GVP A530 COMBOS with 42mb drive	£475.99
GVP A530 COMBOS with 80mb drive	£575.99
GVP A530 COMBOS with 120mb drive	£677.99
1MEG x9 SIMMS FOR GVP DRIVES	£34.99
1MEG 32 BIT SIMM	£59.99
4MEG x8 SIMMS FOR GVP DRIVES	£139.99
4MEG 32BIT SIMMS FOR A530 ..	£179.99

MAJOR REDUCTIONS

A590 & GVP SCSI DRIVE UPGRADES.
42MEG £139.99 52MEG £149.99 (few only) 105MEG £199.99

EMULATORS & ACCELERATORS

VORTEX AT ONCE PLUS 286 PC EMULATOR FOR A500	£199.99
GVP PC286 PC EMULATOR CARD FOR SERIES II HARD DRIVES	£147.99
GOLDEN GATE 386SX PC CARD FOR A1500/2000	£399.99
GOLDEN GATE 486SX PC CARD FOR A1500/2000	£749.99
OPTIONAL DRIVE CONTROLLER CHIP FOR GOLDEN GATE	£34.99
IIT 80387SX25 CO-PROCESSOR FOR GOLDEN GATE	£89.99
G-FORCE 030/25MHz FOR A1500/2000 others available	£479.99

FREE STARTER PACK

WITH ALL CITIZEN SWIFT PRINTERS

1.8m PRINTER CABLE;
+ CITIZEN PRINT MANAGER AMIGA DRIVER SOFTWARE + 250 (approx) SHEETS OF A4 PAPER

IDEAL FOR YOUR A1200 OR 4000

CUBSCAN MULTISCAN 14" MONITOR.

- * Dot pitch - 0.28mm.
- * Antiglare 14" hi-brightness screen.
- * Digital memory sizing - for automatic borderless display in all Amiga modes.
- * All controls at front.
- * VGA compatible for PC use.
- * 15-40KHz horizontal scan rate.
- * 45-90Hz vertical scan rate.
- * Tilt-swivel base included.

ONLY £469.99 INC AMIGA LEAD OR £499.99 WITH SUPERFI 2 STEREO SYSTEM
** DEDUCT £20 IF BOUGHT WITH ANY AMIGA **

COMMODORE 1960

14" MULTISYNC COLOUR MONITOR

WORKS IN ALL A1200 MODES inc low res (15.6KHz modes)

SPECIAL OFFER - £399.99.

Price inc Productivity adaptor & cables

VISIT OUR NEWLY REFURBISHED & ENLARGED SHOWROOM

OPEN SUNDAY 10-3PM
TRILOGIC
est. 1984
SALES: 0274 691115

LOWER HARD DRIVE PRICES

2.5" FAST ACCESS IDE HARD DRIVES FOR YOUR

AMIGA 600 or 1200	
40MEG only	£119.99
60MEG only	£169.99
80MEG only	£199.99
120MEG only	£299.99

ALL-IN PRICE COLLECTION, DELIVERY; DRIVE AND 2YEAR WARRANTY

PRICE INCLUDES:

FITTED FREE while U wait

READY FORMATTED & PARTITIONED DRIVE; DRIVE CABLE; FULL FITTING INSTRUCTIONS & FIXING SCREWS + LEGAL FORMATTING DISK & RECOVERY HINTS.

MAILORDER COLLECTION & DELIVERY SERVICE JUST £19.99

FIT A HARD DRIVE YOURSELF - IT'S EASY AND WITH OUR 2 OR 3 YEAR WARRANTY PLANS, YOU'RE COVERED FOR BOTH BREAKDOWNS & ACCIDENTS.

OUR Specially Negotiated LOW COST NO FUSS Warranties cover BOTH COMPUTER & DRIVE FROM ONLY £27.99

- * COMPUTER & DRIVE BOTH COVERED
- * ACCIDENTS AS WELL AS BREAKDOWNS COVERED
- * COVERED EVEN IF DRIVE FITTED BY PURCHASER.
- * COVERED EVEN IF COMPUTER NOT PURCHASED FROM US
- * VERY FEW EXCLUSIONS
- * UNDERWRITTEN BY A LEADING UK INSURANCE Co.

COMPUTERS UPTO £600 - £27.99 for 2yrs or £42.99 for 3yrs.

COMPUTERS UPTO £999 - £32.99 for 2yrs or £67.99 for 3yrs.
Not available for Business users. Exclusions: theft; willful damage; cosmetic damage - full written details on request. These are Return to Base warranties. Computer must be under 6 months old. Computer value used to calculate warranty cost must include cost of internal hard drive.

WHY NOT COVER YOUR AMIGA 500, 600, 1200STANDALONE OR 4000 - the prices above apply. Monitors & printers can also be covered -poa.

DON'T BE WITHOUT A WARRANTY.....

Commodore have told us that their On-Site warranty will not apply if the Warranty seals are broken by ANYONE including dealers.

AMIGA 1200 MEMORY & CLOCK UPGRADES

A1200 INTERNAL CLOCK MODULE - £19.99

Plus into internal socket (not fitted to all 1200s) - fitting invalidates warranty. BATTERY BACKED.

AMIGA 1200 FAST RAM CARDS

A1200 PCMCIA 2 MEG 16BIT FAST RAM	£149.99
A1200 PCMCIA C 4MEG 16BIT FAST RAM	£224.99

Even 1meg of 32bit fastmem gives approx 100% speed increase.

LOWER PRICES
MICROBOTICS MBX range: No 68881 or memory £119.99
MICROBOTICS 14MHz inc 0 meg 32bit fast ram £139.99
MICROBOTICS 14MHz inc 1 meg 32bit fast ram £199.99
MICROBOTICS 14MHz inc 2 meg 32bit fast ram £239.99
MICROBOTICS 14MHz inc 4 meg 32bit fast ram £319.99
Available with or without 68881/2 FPU & fit in the underside trapdoor. Warranty is unaffected.
ALSO AVAILABLE WITH ON-BOARD CLOCK - ADD £20
FASTER 25MHz 68881 VERSIONS ARE ALSO AVAILABLE - PLEASE ADD TO ABOVE PRICES . £50.00
50MHz 68882 version also available. 0 meg £419.99

GVP 32BIT TURBO /MEMORY BOARD FOR A1200 \$479.99
Includes 68030 running at 40MHzplus 4meg 32bit ram. 68882 socket for FPU (included). Has two 32bit simms skts. With no fpu & 0meg £294.99

COLOUR MONITORS

PHILIPS CM8833mk2 COMMODORE

ONLY £229.99 1084S

£199.99

- > 14" SCREEN
- > MONO SOUND
- > RGB & COMPOSITE INPUTS
- > ON SITE WARRANTY
- > LOTUS TURBO CHALLENGE
- > OFFICIAL UK MODEL
- > CONNECTING LEAD FREE
- > 14" SCREEN
- > STEREO SOUND
- > RGB & CVBS INPUTS
- > SUPERB PICTURE
- > AMIGA LEAD FREE

FULLY COMPATIBLE, WE BELIEVE, WITH ALL AMIGA1200 VIDEO MODES

SHARPER PICTURE THAN THE 1960

EXTERNAL DISK DRIVES

ROCLITE RF382av 3.5"

EXTERNAL DRIVE £64.99

WITH ANTI-VIRUS & ANTI CLUCK FEATURES. RRP £79.99

OR WITH NEW XCOPY PRO £94.99

CUMANA CAX354 £64.99


MEMORY UPGRADES

A500 / 500+ 1/2meg upgrade without clock	£24.99
A500 / 500+ 1/2meg with clock & battery	£29.99
A500+ 1MEG UPGRADE	£44.99
AMIGA 600 1meg upgrade + clock - now only	£44.99
FOR A500 PCMCIA CARDS - SEE A1200 PCMCIA PRICES	
SPECIAL OFFER - LIMITED STOCKS	
COMMODORE A590 2MEG FOR A500	£177.99
Includes sockets for up to 2meg fast memory (£34.99 per meg extra. Upgradable with larger SCSI hard drives.	

Compatible with ALL AMIGAs & PCs

PROTEXT 5.5

"You won't be lost for words" . . .



"it's bloody brilliant"

"one hell of a performer"

"if you need a professional word processor Protex is perfect"

"nothing else available comes close"

ST FORMAT

COMPUTER SHOPPER

AMIGA COMPUTING

ST APPLICATIONS

PRODATA 1.2

New version of Prodata now with pull-down menus, mouse or keyboard operation, automatic record numbering, merge database, instantaneous filtering, prologue form, edit fields in any order, 2-across label printing. Full details available from Arnor.

Price: £40

PRICES (including VAT and delivery)

For Commodore Amiga, Atari ST or TT.

Protex 5.5 £80

Upgrade from 5.0 to 5.5 £30

Upgrade from 4.2/4.3 to 5.5 £40

Please return your original disks when upgrading

French or German spelling dictionary £35.25

When upgrading please return any extra spell checking dictionaries for a free update to the revised version.

★ Both Protex 5.5 and Prodata require 1Mb of memory



. . . with Protex 5.5 because the pop-up thesaurus will provide you with inspiration whenever you need it. With words provided by Collins the thesaurus has 43,000 main entries and 827,000 responses!

Protex 5.5 introduces enhanced text formatting options. Automatic hyphenation lets you produce a well-spaced page layout without the bother of manually putting in soft hyphens. Protex determines the correct hyphenation points by algorithms and look-up tables. Elimination of widows and orphans is also provided. You will no longer need to worry about those infuriating single lines at the top or bottom of pages. Protex formats the text to avoid these as you edit the text. Extra blank lines at the top of a page can be suppressed.

New document analysis features provide a wealth of information about your text. You can examine a list of all the words used - alphabetically or by the number of occurrences. Other statistics shown include average word length, average sentence length and a table of the number of lines on each page.

Plus many more improvements . . .

- ★ Enhanced file selector with different sorting methods, bulk copy and erase.
- ★ Prodata users - mail merge directly from Prodata files, no need to export.
- ★ Mail merge: nested repeat loops.
- ★ New window-based help facilities.
- ★ Improved line drawing.
- ★ Spelling checker finds repeated word and missing capital letters.
- ★ Conversion to and from WordStar 5.5 and Microsoft RTF
- ★ Full printed documentation of new features.

Of course Protex still includes . . .

Choice of pull-down menu or keyboard operation, extensive printer font support and proportional formatting while editing, up to 36 files open, split screen editing, characters for 30 languages, index and contents, footnotes, newspaper column printing, file sorting, macros, indent tabs, mail merge programming language, exec files and the fastest search and replace around. Altogether the most comprehensive word processing software for your Amiga or ST.

Arnor Ltd (AS), 611 Lincoln Road, Peterborough PE1 3HA. Tel: (0733) 68909 Fax (0733) 67299

continued from page 40

and tear on the drum, the cost of printing 2,000 A4 pages on a laser printer could possibly be double that, about 6p per copy. And keep in mind that at the 8 pages per minute a £1,500-ish laser printer can print at, 2,000 pages will take more than four hours to print, or about nine hours on a cheaper 4ppm printer. That's 4-9 hours of electricity. It differs from printer to printer, but you can reckon on about 500w power consumption during continuous printing - the equivalent of leaving a single 60w light bulb switched on for about three days.

2 It's just the way *PageStream* works. Amiga screen pixels are not square, and *PageStream* assumes you are using an NTSC monitor which has a screen resolution of about 65 by 55 dots per inch. PAL monitors have a screen resolution of about 65 by 70 dots per inch. I must emphasise that these are approximate figures; the actual resolution depends on the individual monitor and on how much you have twiddled the height and width knobs.

So, when importing scans if you clear out the gadget that says "IFF/ACBM ..." and replace it with "dpi=65,70", they should import at a better aspect ratio for a PAL screen. Or you could use "dpi=390,420" (six times 65,70) to get the image to import at approximately the same size as the original.

3 For bitmapped black-and-white line art, yes it does, because this results in each dot in the bitmap being printed as a dot of one 360th of an inch on the printer. Well, actually the pins in impact dot-matrix printers are a lot bigger than one 360th of an inch, so the dots they print are bigger, but they manage to print 360 of them in a horizontal or vertical inch by overlapping dots.

But when you print coloured bitmaps or greyscales, the screen frequency you supply remains the same no matter what the scale. So 50 lpi results in 50 lines per inch being printed, no matter if the graphic is one inch or one hundred inches big - each inch will contain 50 "lines".

Screen frequency is not the same thing as output resolution, but it is fair to say that specifying a screen frequency of 50 lpi for a graphic results in an apparent output resolution of 50 dpi, no matter how big or small you scale the graphic. The "screen", in other words, overrides the effect of scaling down.

To get a higher resolution printout of a scaled-down greyscale scan you would need to increase the screen frequency figure to 90 lpi, which is the largest figure that is able to print 16 shades at 360 by

360 dpi. However, the image may print out a bit dark because of the overlapping dots - a problem known as "dot gain".

I don't know how happy you are with the quality of the example printouts you sent me, but I can honestly say that they are about as good as you are going to get from a 24-pin impact dot-matrix printer. **JW**

WHICH HARD DRIVE?



BUYING

I am considering buying a budget hard drive for my Amiga 500. It will be used for games like Links by US

Gold. Please could you advise me which is the best budget hard drive available on the market. There seem to be so many conflicting views on hard drives, I've become quite puzzled at the vast variety available.
M Keene
Surbinton
Surrey

There are plenty of inexpensive hard drives available for the Amiga 500 now. The best currently available is still the GVP Impact II, but it is fairly expensive. At the other end is the Zappo drive supplied by Calculus stores, but its performance is absolutely awful. My advice is to go for the Commodore A590. It may not have a lot of storage, but it is reliable, fast (they now use a much faster SCSI drive than previous A590s), and far more expandable than other drives in its price range. And with prices as low as £199 for this drive it's a real bargain. **JR**

POST HASTE



GENERAL

After two years with a 1.3-based A500, I've finally upgraded to an A500 Plus. However, I have several questions that I'd like to ask.

- 1. Can you give me any information about some sort of PD PostScript interpreter that will allow me to print PostScript files on a standard dot matrix printer? I have a Seikosha SP-1900.**
- 2. I'm about to invest in the new GVP A530 with a 120Mb hard disk. According to the advertisements, it comes with 1Mb of 32-bit RAM. What's so special about 32-bit RAM chips?**
- 3. I'd like to buy an anti-glare filter for my monitor. Which would you recommend?**
Pedro Mateus
Agualva-Cacem
Portugal

1. What you need is a program called *Post 1.7*, which can be found on Fred Fish disk number 669. Ask at your friendly local PD library or check the directory on page 112.

2. The A530 (and indeed any processor accelerator based on the 68020 or better) uses 32-bit RAM chips to enable its 32-bit processor to run at full speed. If you were to run a 32-bit processor such as the 68030 using 16-bit RAM chips like those inside your A500, the processor would be slowed down because the RAM chips would cause a bottleneck. For more on this, see last issue's feature on upgrading your Amiga.

3. There are primarily two types of anti-glare filter available - polarised filters and the much cheaper mesh filters. Don't be tempted by a mesh filter - although they do cut down the glare produced by your monitor or television, picture quality suffers. Polarised filters are a much better bet because they don't reduce picture quality. We have reviewed these in previous issues of *Amiga Shopper*, but ask your local dealer for what is available there - shipping to Portugal from the UK may not be worth it! **JH**

MIND THAT EXPANSION



HARDWARE

Is it possible and safe to put a RAM expansion board inside the Amiga 500 Plus, via an extension cable from the side port, to rid myself of the clutter off the computer? Also, is the Mach II 16MHz 68000 with a socket for 68881 Floating Point Unit a good inexpensive accelerator option for the A500 Plus? Would adding a 2MHz CIA chip instead of the 1MHz one already present offer any speed advantage?

W Vogelsang
Hunters Quay
Argyll

The short answer is no. Its not wise to extend the expansion port yourself at all, because it would need to be properly buffered. Doing this sort of DIY hardware upgrade is strongly discouraged, because although it may appear to work afterwards, it is likely to be unreliable.

The 68000 16MHz upgrade will almost but not quite double the speed of your machine. In this day and age, this is not much of an upgrade. If you can afford it, buying a 68030 card would be a far better and more economical choice in the long term.

And in answer to your final question, replacing the CIA chips with faster parts would make no difference whatsoever, because the Amiga's motherboard will run them at 1MHz regardless. It's the same reason you can't just plug a 10MHz 68000 chip into your machine and expect it to run faster. Boards like the Mach II have to do some clever trickery to work. **TS**

IF THE BOOT FITS



GENERAL

My Amiga no longer boots software properly. Disks boot, and then lock up. I have checked my disks for viruses using Zero Virus 2.1 but the results were negative.

I use a TV rather than a monitor, which involves disconnecting the PSU and RF Out regularly. Could any of these be the problem, or should I simply buy a new A1200?

Alex Collins
Wells
Somerset

There could be many reasons why your machine no longer works correctly. It could be a virus that *Zero Virus* is unable to detect. I recommend trying *VirusChecker 6.20*, which can be found on last month's *Amiga Shopper* cover disk. (If you don't have that, turn to page 116 quickly.)

Most likely though is that your disk drive heads are simply dirty. You can fix this by buying a disk head cleaner, which should cost you around £5. If this doesn't fix the problem, then it is best to get your machine checked by professionals and repaired properly. Repeatedly plugging in and unplugging the PSU could weaken the connection, but this wouldn't be likely to produce the symptoms you're experiencing.

As far as the A1200 goes, it is an excellent machine, and if you are into the Amiga seriously, then it would be a great upgrade choice from an A500. **TS**

WHAT A CAD!



BUYING

Can you recommend a decent Computer-Aided Design program that can handle the task of electrical engineering, circuit design etc?

Paulo Ferreira
Lisbon
Portugal

The best CAD program available for the Amiga is *X-CAD*, which is available from Digital Multimedia on 0702 206165. It's available in two forms - *X-CAD 3000* and *X-CAD 2000*, a cut-down budget version of *X-CAD 3000* that costs just £129. Digital Multimedia also market a library of electrical components in *X-CAD* format which will be ideal for your particular needs. **JH**

SHALL I, SHAN'T I?



GENERAL

Thanks to its new price, I am considering going for an A3000. The machine will replace my A500 Plus set-up and will be used mainly for DTP (using ProPage 3). I know the

specifications of the machine, but I'd be most grateful if you could answer the following:

1. Will the built-in "display enhancer" enable me to get a full-screen interlaced display without the flicker? (At the moment the standard display on my AOC is full screen, unlike some multisyncs I've seen.)
2. What exactly will a 68030 25MHz machine do to improve the performance of ProPage 3? Will the screen updates (for, say, a page of 10pt text on 100% magnification) be almost instant? Does a faster processor improve hard disk access?
3. At the moment, printing a page of 10pt text on my BJ-10 at 360dpi takes around 18 minutes. Does having a faster processor improve printing speed? If so, about how long could I expect this to take using an Amiga 3000?
4. I understand a faster processor

improves the screen update speed of games like *Stunt Car Racer* and *F1 Grand Prix*. Does this affect the actual speed of the game – that is, does your car go too fast to handle or does that aspect stay the same? Jim Dunk Sheffield S.Yorks

If your monitor has a horizontal sizing knob then you can adjust the screen width to fill your monitor. If not, then you will have to live with the default setting. I prefer a border around the screen. It allows you to set up a full overscan work area (so you have a greater screen area) without the screen distortion found near the edges of the monitor. Running the Workbench 2.0 commodity *BorderBlank* turns all border areas black, making a very pleasant working environment.

If you've been using *ProPage 3* on an standard 68000, then the

25MHz 3000 will come as a bit of a surprise. Screen update and operation speed are anything from five to eight times faster. The hard disk controller on the Amiga 3000 is a 32-bit access SCSI bus, which is incredibly fast.

Yes, printing time from *ProPage* will be dramatically faster than on your Amiga 500 – at least twice as fast, and possibly up to seven or eight times current printing speed.

Of course, anything the Amiga 3000 can do, the Amiga 4000 can do even faster. I've become used to the speed of the Amiga 3000 over the last couple of years, and after playing with the Amiga 4000 I was left with the same sense of wonder as I was when I first used the Amiga 3000.

Most vector-based games run a lot faster on the Amiga 3000, but not too fast to handle. (Usually – a notable exception is *Populous*: play it on the Amiga 3000 and the little

men run around at about 400mph!). However, the screen update is better and the game plays smoother. JR

THE COMPLETE PROGRAMMER



I have an Amiga 500 and have been coding with Devpac 3 for a month after programming in BASIC.

Pascal and Z80 for many years. I

have the following questions:

1. When will the ROM Kernel manuals be updated to AmigaDOS release 3?
2. What are the uses and advantages of a Digital Signal Processor (DSP)?
3. Is it worth learning the basics of C to increase understanding when programming the operating system?
4. What is the difference between a viewport, a rastport and a bitmap?
5. What do you get in Commodore's Developer toolkit apart from the

CODE CLINIC CODE CLINIC CODE CLINIC



TOBY SIMPSON DEBUGS ANOTHER READER'S PROGRAM

Author: Ian Saville
Program: Sending data to the printer
Language: C
Fault Summary: Can't get information to be sent to the printer under C. The author has tried several programs and solutions, but nothing has worked.

This may look like a tough problem, but it is actually unfeasibly simple to solve, I'm afraid – programmers always like to find the most complex solutions to simple problems! The author was trying to write programs to specifically access the printer on the Amiga to print out a calendar for any year from the year 1600 AD. He got the program to operate fine using `printf` statements to the console window, but when he tried to open the `PRT:` device and send information out using `fprintf`, it didn't work.

Well, you didn't actually need to do anything for the printer whatsoever – if you've got a straightforward program such as this which simply prints a table of data, then you can use DOS re-direction to send the output to the printer. If your compiled program is called "calendar", then you could run it from the Shell like this:

```
calendar >prt:
```

The output of the program will now go to the printer rather than the console. You can use DOS redirection for all sorts of handy things. If you wanted, for example, to print out an entire directory of a hard disk partition to the printer, you could simply do this:

```
dir >prt: all
```

The author also mentions that his original version of the calendar program was written in BASIC, and BASIC had a really convenient

`LPRINT` command which he could use to send information to the printer, but C didn't, and that he could not see the point of programming in C if you could not do this. You have to remember that BASIC is a very simple language designed for beginners, and is not suitable for development of real applications – it's simply not powerful, flexible or fast enough.

`LPRINT` is all very well and good, but if you wrote a program packed with `LPRINTs` and then wanted to provide an option to work with the screen as well, you would either have to search and replace out all of your `LPRINTs` to `PRINTs`, or write conditional code and have both the `LPRINT` and `PRINT` commands. C allows you to avoid this entirely. In addition, with compiled programs, you can use DOS redirection as shown above to send the output anywhere at all – printer, serial port, separate file and so forth.

It's actually very easy to send results to the printer in C, but there

are a few small bugs in Ian's programs.

THE PROGRAMS

Ian wrote two programs in his attempts to get the printer working using C. The first used DOS files and tried to open a file called "PRT:" and then send the output to that. When that did not work, he tried to write a program using the printer.device to achieve the same thing. Unfortunately, neither program worked. There are actually some serious bugs in both routines, but they are particularly easy to get in C, so they are good things to tackle in Code Clinic.

The first program tries to access a file handle. The code to do this

looked like this:

```
struct FileHandle *file_handle;

void main()
{
    file_handle = (struct
FileHandle *) open( "prt:",
MODE_OLDFILE );

    if (file_handle == NULL)
    {
        printf("Could not open the
file!");
        exit();
    }

    fprintf (file_handle, "Hello
to the printer");

    close(file_handle);
}
```

First thing to notice is that there are

Note: the symbol in listings means do not type a return – the line is simply too long for our narrow columns

JARGON BUSTING

ANSI: American National Standards Institute. The standards authority in the States which issued a standard for the C language. Most modern versions of C comply with the ANSI standard.

BASIC: Beginner's All-purpose Symbolic Instruction Code. Beginner's computer language designed before the micro-computer even existed, in the 1960s. This language has changed a lot since the early days, but is showing its age.

BCPL: The forerunner to C. BCPL is the language in which AmigaDOS was initially written in 1984. It's been the bane of the

Amiga's life since then, because even though modern versions of AmigaDOS are written in C they still need to remain compatible with older DOS versions.

PRINT/LPRINT: PRINT is a BASIC command to show text on the screen. LPRINT is a different version of PRINT that sends the output to the printer. It's a non-standard command that first appeared on machines like the Sinclair ZX81 and got inherited by other BASICs. Better implementations of BASIC don't have LPRINT but have more powerful ways of talking to devices. BBC BASIC on the BBC-B computers was one of the better versions of BASIC.

Enforcer?

6. Is it worth buying the Advanced Systems Programmer's guide if I have the System Programmer's guide? They seem to contain similar information.

7. Is 2.5 seconds fast for a number sort of 500 items?

Paul Jackson
Leeds
W Yorks.

1. Good question. The update should happen soon, although most of the general information is available in the current release of ROM Kernel books, with the exception of data on the AGA chips.
2. A DSP is for the rapid processing of digital data. One of the common uses is for audio purposes, because it allows the creation of stunning audio effects very easily. A DSP will be available for the A1200 and A4000 shortly.
3. Yes, it's worth understanding C,

without a shadow of a doubt. In fact, if you're going to be programming operating-system-based programs, then it's probably best to learn C properly. It's a whole load easier, trust me!

4. A view is what you see on the screen, a rastport contains information about a display area to enable the drawing and other graphic routines to work, and a bitmap is the area of memory that actually holds screen data.
5. The Developer's Toolkit has heaps of exceptionally useful debugging utilities. If you want further information, contact Commodore on ☎ 0628 770088 and ask to speak to developer support.
6. No, it's not really worth it. In my opinion the System Programmer's Guide is useful for stacking my monitor on. It contains programming that breaks the rules from cover to cover, and you will have to unlearn most of what you learn from it to do

any serious programming on the Amiga.

7. Depends on which processor you have really! **TS**

VERY GRAND ATTEMPT



MONITORS

How do you connect a VGA monitor (designed for PCs) to an A1200? Is there much of a difference between this and a good SCART TV?

W H Mikan
London SW18

You don't. Well, you can. If you get an adaptor, then you can plug one in. You will get a stunning difference in quality, but there is a catch: you will be forced to use double-scanned Amiga modes. This means you won't be able to play computer games on your VGA monitor, and may have problems with some applications that don't have modes that the "mode promotion" function of

Workbench 3 can promote. If you want to buy a proper monitor for the Amiga, you'd be well advised to get a multisync monitor, such as the Commodore A1960. **TS**

RAM BATTERING



HARDWARE

I bought a RAM expansion for my Amiga 500 Plus some time ago and had to return it because of the problem below, but the replacement was exactly the same! Is this a problem with the RAM expansion or is my Amiga not compatible with this type of expansion?

When I had fitted the expansion into the slot in the trapdoor and switched on, Workbench showed the extra memory in the title bar, so I thought everything would be okay. When I booted up Deluxe Paint 3 to create some animations – this is why I needed the extra Chip RAM – the Amiga still crashed at the same

CODE CLINIC CODE CLINIC CODE CLINIC

no comments in this program! I'll let you off, though, because it's such a little one. Your problem here is that on the Amiga there are actually two ways of opening and processing files. One is to use the **dos.library** functions directly, and the other is to use ANSI C functions, such as **fopen**. You seem to have confused the two and come up with a sort of mix between them. The "open" function in the guise you've used it does not actually exist at all. In ANSI C, **open** opens a level 1 file and takes three parameters, and returns an integer file handle. It's almost as if you wanted the AmigaDOS **Open** function (note the capital letter – function names are case-specific and it's vital that you get it right). You've used AmigaDOS parameters, such as **MODE_OLDFILE**, which are *not* compatible with ANSI commands. The AmigaDOS function returns a BCPL pointer (BPTR) to a file handle, not a normal pointer to a file handle.

If you open an AmigaDOS file, you can't use **fprintf** with it, because **fprintf** is an ANSI function and expects an ANSI file handle. One final comment on the code: you have not got any newlines after your strings in the **fprintf** or **printf**, so no newlines are shown. In BASIC, if you use the command **PRINT**, unless you specify otherwise using the semicolon ";", the next **PRINTED** text will go on a separate line. In C if you want to go to the next line, you *must* specify with the **\n** sequence. For example:

```
printf("Hello\n\nHi\n");
```

This is much more versatile than

BASIC because it allows you to print several formatted lines using one command, and put data items in the string at any point.

With regard to the file problem, you have to decide which form of file access you are going to use, and stick to it throughout your program. Personally I use AmigaDOS file accesses, but a lot of people like to keep their programs portable and use the ANSI standard. If you already understand the ANSI commands it makes sense to use those, because you can use **fprintf** and other ANSI file commands. If, on the other hand, you write programs simply for the Amiga and for no other format, there's advantages to be gained from using the **dos library** direct. This month's program will access the printer using these ANSI functions.

The other program attempts to use the printer device, like this:

```
struct IODRPreq PRReq;
struct PrinterData *PD;
struct PrinterExtendedData *PED;

main()
{
    /* Open the printer device */
    if (OpenDevice
        ("printer.driver",
        0, &PRReq, 0) == NULL) {
        PD = (struct PrinterData *)
        PRReq.io_Device;
        /* Write to the printer */
        (*PD->pd_PWrite) ("Hello to
        the world\n", 19);

        /* Close printer */
        CloseDevice(&PRReq);
    }
}
```

Hmm. This program is very buggy. You've got very confused with this,

which is hardly surprising because it's a very complex issue. Accessing the printer.device is total overkill in this case, and requires a reasonable level of experience in programming the Amiga in C or Assembly language. BASIC shields you from all of this stuff totally, and is no help I'm afraid. I'll point out some of the errors as a guide, but I really recommend that if you want to program the Amiga at device level, *buy the ROM Kernal Manuals*. Get the documentation and do it properly – it's really worth it in the end and will save you a whole bundle of heartache.

First, you should be opening the "printer.device", *not* the printer.driver, which does not exist. Secondly, you are not actually sending anything to the printer at all. You are not setting up the command, the data pointer, the length, or sending a command to the device

using **SendIO** or **DoIO**. You also have no message port for the operating system to tell you that it's done anything. The RKM's contain excellent examples of usage of the printer.device, and other Amiga devices, and are seriously recommended. You may be able to get them from your local library if you are particularly lucky.

I really think that there are very few occasions when you'd need to open the printer device. One of these few occasions is to dump graphics to the printer; another is if you're writing an all-purpose printing utility – and even then...

Anyway, on to this month's program, which prints data to the printer using ANSI C file operations. A final note to lan: use DOS redirection and **printf** if you can – it's really easy and you can display your results on both the screen and printer using the same compiled program simply by specifying different redirections, or even have the output in your own window by redirecting it to, for example, **CON:0/0/640/200/My_Window**.

This program was compiled and tested using both SAS C 6.2 and the DICE C compiler that we are featuring in *Amiga Shopper's C programming series* (see page 87).

```
/* Code Clinic program to print
"Hello World" to the printer using
ANSI C file commands */

#include <stdio.h>

void main(void)
{
    FILE *print_fp;

    /*Attempt to open a file to talk to the
printer*/
    if (!(print_fp = fopen("prt:", "w")))
    {
        printf("Can't access PRT:\n");
        exit(1);
    }

    /* Print a test string */
    fprintf(print_fp, "Hello World!\n");

    /* Close up after ourself */
    fclose(print_fp);
}
```

time as it did when there was no extra RAM fitted. I tried some other programs but they seemed to be the same.

I really need the extra RAM but am loathe to buy another expansion which may not work either.

Tony Warren
Kingsteignton
Devon

First, you do not mention exactly what type of expansion you are using. If you did not buy an Amiga 500 Plus specific expansion, this is the problem. Make sure you buy a card that is guaranteed 100% compatible with the A500 Plus. I use the Phoenix 1Mb RAM card with my 500 Plus and it works perfectly.

If you did buy a 500 Plus compatible card, then either your machine is faulty and does not accept extra memory properly, or there are bugs in *Deluxe Paint 3* that prevent it from working with 2Mb Chip RAM. I find that unlikely, considering that it was bundled with the A500 Plus. **JR**

NOT SO SUPER HI-RES



My Amiga has an intermittent fault when using Super-Hi-Res Workbench screens. Sometimes horizontal glitches appear, especially in areas of high contrast such as black text on a white background. Changing the palette fixes this problem. Could this be because of contention between the processor and the AA chipset for Chip RAM? If so, will buying Fast RAM (when it becomes available) solve it? Or, horrors, do I have a defective machine? (My warranty is already invalid because I have installed a hard drive).

Dave Walker
Southsea
Hants.

This sounds like your display to me. The resolution of super-hi-res is very high indeed, and a lot of TVs and cheaper monitors will have difficulties with the highest 1,280 x 512 resolution, and on high contrasting areas you might see the sort of effect you described. If you are unsure, get a dealer to look at it and give you an opinion. I would personally recommend trying your computer on another monitor to see if the problem vanishes before panicking. **TS**

WRITE OFF



When using programs such as *Protext v5.5* and *Deluxe Paint 4* and saving files to my external drive, I often get reports concerning disk error, sometimes a guru message telling

me to use *DiskDoctor*, and the program packs up. When I start up again I get another message saying "Bad Disk".

This only happens after successfully saving a couple of files on that disk. If I use *D-Copy* to check the disk, it tells me that a certain track indicated has a checksum error. Any ideas of the cause?

C Baker
Clowne
Chesterfield

It sounds like either you have a faulty external disk drive or you are using unreliable disks. Try formatting a disk in the internal disk drive, check it with *D-Copy* in df0: and then in df1: If both drives give errors you are using bad media - buy better disks in future. Otherwise you have a faulty external drive and you should have it checked or replace it. **JR**

TAKE THE PLUNGE



Considering that my warranty has now expired, I decided to open up my A500 and have a mooch around the PCB.

I have a fatter Agnus, so I was considering altering JP2 and JP7A to give me 1Mb of Chip RAM. Presumably this will give me no Fast RAM whatsoever - however, will this help or hinder sampling and animation?

Secondly, my machine originally came with the A501 trapdoor expansion unit (with clock). When in place this gives me 1Mb. On my PCB there are the words "512K/1Mb RAM" just above eight chip spaces. Of these only four are occupied, and the rest are free. Can I utilise these to gain extra memory? If so, and I used the chips from my A501 and then bought a trapdoor 1.5Mb expansion board, would I have 2.5 Mb in total?

Assuming this works, would I ever have any problems with a GVP hard drive and more memory externally?

Jeff Coppard
Bognor Regis
W. Sussex

Extra Chip RAM should help sampling and animation, although animation with *Deluxe Paint* can use Fast RAM to store frames.

You cannot just change the jumpers, I'm afraid, because the A501 is programmed to appear at a certain memory address.

What's more, the A501 chips are not compatible with the four spaces inside your A500. If you were to buy four CMOS 44256 chips and solder them in, remove your A501 and change the jumpers, then you would

find yourself with 1Mb of Chip RAM. Adding a further 1.5Mb trapdoor expansion would then work, because that occupies a different area of memory from the Chip RAM. If you are unsure, check first with your dealer.

If you do get it working, then you will have no problems with a GVP drive or additional Fast RAM at a later date. **TS**

1200 QUESTIONS



I have recently purchased a wonderful A1200, but I have a couple of questions.

1. I was going to buy my computer with a 60Mb hard drive installed, but at the last moment the shop manager told me that they could not fit the drive because Commodore had changed the IDE pin connections on recent A1200s and A600s. Apparently they were not keen on retailers selling HD versions of their machines at low prices. Do you know anything about this? It is rather annoying to be without a hard drive.

2. I am eager to add a couple of Mb of 32-bit RAM to my machine, but as yet I have seen none advertised. Do you know of anywhere that sells some for the CPU slot? If not, how long do you think it will be before some becomes available?

W H Mikan
London SW18

1. Your dealer is misleading you. I'm confused why he should say such a thing because Commodore UK are positively encouraging authorised dealers to fit hard drives into A1200s. The pin connections on the IDE drive connector have not changed at all. There was a rumour a while ago that Commodore US were crippling A600s, but this is certainly not the case any more if it ever was true, and never has been in this country.

2. There are actually some cards available now. One I've seen has a 25MHz 68882 maths co-processor and 2Mb of 32-bit RAM on it. Others will have appeared by the time you read this. Enquire from the bigger dealers advertising in *Amiga Shopper*, like Indi or Silica Systems. **TS**

FEED ME NOW!



I have had an Amiga 500 1.3 for about two and a half years, and memory was a

problem. So I bought the new Amiga 1200.

I can get *Deluxe Paint 2* and *3* to work, but I cannot get *Deluxe Paint 4* to run. It gets as far as the screen format window, then I get a window telling me to put the disk

"fonts" in. I obliged and tried all the fonts I had, but with no luck.

Finally, can I put the 512K expansion with clock from my old A500 into the A1200?

H Coomer
Speke
Liverpool

Your Amiga is asking you to insert the original *Deluxe Paint* disks which you should have from your box, which contain the necessary fonts that *DPaint 4* requires in order to run.

No, you cannot put your A500's memory expansion into the A1200. For one thing, the expansion slots are different on the new machine. **TS**

TIME, PLEASE?



My A500 has a Datel 512K four-chip trapdoor expansion with clock, and whatever I do to set

the clock, I keep getting the message "Battery Backed up Clock not found", and the system does not keep the real time when the computer is switched off.

The battery is fully charged, and I have tried Setclock, reset, load and save. The clock works fine in a friend's A500. As far as I can tell the tracks on my motherboard are okay. A check with *SysInfo* does not recognise the clock.

Jonathan Crisp
Northhold
Middlesex

This is an easy one. Your computer's broken. Well, it's almost certainly got a problem somewhere. It's worth having a good visual inspection of the inside of your trapdoor slot to check that all pins are present and correct. If this does not reveal anything, I strongly recommend you take your Amiga to a dealer to be looked at and possibly repaired.

If you know someone who also has a battery-backed-up clock for the Amiga, but a different one, try and borrow it and see if that works with your machine. If it doesn't, your problem is certainly in your own computer. **TS**

HOMELESS COMMANDS



I can't make some AmigaDOS commands resident ("Dir", for example). What am I doing wrong?

Paulo Ferreira
Lisbon
Portugal

For any AmigaDOS command to be made resident, it must have its "pure" bit set using the AmigaDOS *Protect* command. For example, to

continued on page 53

Who says Final Copy II is the Best Word Publishing Program?



Not just thousands of satisfied Amiga owners, but Amiga Format too!

They call it a Word Processor, but if both experts and satisfied users alike insist on calling *Final Copy II* a 'Word Publisher' [once they have discovered its unique blend of powerful features], we're not about to argue with them.

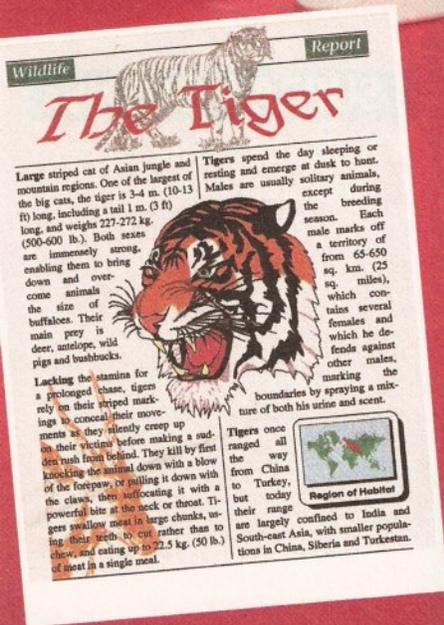
Final Copy coined the phrase "Perfect Printing" on any printer, and we mean it... the document shown

low proves it!

We hope you too will find that *Final Copy II* is Perfect for your printing!



Please look for a UK logo on the box as your guarantee of technical support and future upgrade offers. British-English, French and German versions available worldwide.



Final Copy II

Word Publishers go beyond simply producing normal letters and documents (at which *Final Copy II* naturally excels) and progress into a world where how the whole document looks is just as important as what it says. Admittedly, this can be achieved with Desk Top Publishers, but they can't easily be used as Word Processors, especially when a good looking letter needs creating quickly - they're far too cumbersome. This is where *Final Copy II* offers the perfect balance between the two requirements. Ease and speed of use, combined with complete control and perfect final printed presentation. **Complete control over how documents look, now YOU have it at your finger tips on your Amiga!**

Features include:

On-Screen Drawing Tools for generating boxes, borders, and lines or arrows at any angle, Multiple Newspaper Style snaking columns, combined with the unique ability to use the same PostScript outline fonts - on absolutely any printer in portrait or landscape. Text Auto-Flows around graphic objects and imported pictures, which can be placed anywhere, scaled and cropped, with no loss of printing quality. Text can also be printed actually over graphics (refer to "The Tiger" heading on our document). All these features mean that no matter what you may have thought, no other Amiga Word Processor has all the capabilities that *Final Copy II* users now simply take for granted!

£99.95 or less
Release 2.0 (AGA)

We don't have room to list EVERY feature that *Final Copy II* can boast, so please call for your free DETAILED information pack now.

SoftWood - Quality software for your Amiga

With *Final Copy II* you're not just getting a one off product! SoftWood are acknowledged as the World's leading software company who develop for the Amiga, and no other system. Once you're a registered SoftWood product owner, you'll be gaining access to unlimited free technical support (others charge), and preferential upgrades to new versions of this and other exciting products being developed right now!

Compatible with all Amigas from A500 to latest A1200/A4000 ranges with either second floppy or hard drive. Minimum 1Mb. available free RAM required (A600 hard drive - 1.5Mb). As with all advanced graphical programs, extra memory (eg. 1.5/2Mb. - more the better) is required to exploit all features.

Available from all good Amiga Software Dealers,
or contact your nearest SoftWood Agent for a list of stockists in your country....

SoftWood Products Europe - UK
PO Box 19 Alfreton Derbyshire DE55 7BP
Tel: 0773 836781 Fax: 0773 831040



TupSoft - Australia/New Zealand
9 Miller Avenue Hornsby NSW 2077
Tel: (02) 477 5353 Fax: (02) 476 5736

VEM (Essonne Mailing) - France
14 rue de Bois Sauvage 91055 EVRY Cedex
Tel: (1) 64 97 96 54 Fax: (1) 69 91 19 25



Amiga Oberland - Germany
In der Schneithohl 5 W-6242 Kronberg 2 Frankfurt
Tel: 06173 65001 Fax: 06173 63385

Please rush my personal copy of the detailed Final Copy II information pack, including samples from popular printers, and a list of stockists to... (clip the coupon or call 0773 836781 now!)

Name & Address:



NEW LOW PRICE!!

AMIGA 1200 £359.99!!!

32 bit technology based on the 68020 chip running at 14.2 Mhz, AGA custom chipset. The 1200 represents the future of the Amiga. Buy it!! Comes with WB3.

The New Amiga 4000/030

Based on the 68030 processor. Complete with hard drive & 4Mb of RAM (2Mb of chip & 2Mb of Fast) & WB3
only £919.99 for 80Mb version
or £1019.99 for 120Mb version

The Amiga 4000/040 £POA

AMIGA 500 Plus only £189.99
or Cartoon Classics Pack £219.99
 with Lemmings, Captain Planet, The Simpsons & D-Paint 3
AMIGA 500 Deluxe only £269.99
 with built in ROM sharer 2.04/1.3

AMIGA 600 Basepack now with X OUT game (LIMITED OFFER) only £237.99!

AMIGA 600 20HD The Epic pack 20 Mb Hard drive, Epic, Rome, Myth, & Trivial Pursuit, Dictionary, Language Lab & D. Paint 3 only £354.99 (Inc On Site Maintenance)

The A600 Wild, Weird & Wicked inc Micro Prose Grand Prix, Deluxe Paint 3, Putty & Pushover Plus "X OUT" shoot em up only £279.99

A600 DELUXE ONLY £329.99

A600 20HD DELUXE..... ONLY £414.99
 inc. ROM sharer with 1.3 & 2.05 ROM's making incompatibility a thing of the past. The A600 HD Deluxe comes with a Built in 20 Mb hard drive
Just add 39.99 for a 2 Mb 600 Deluxe!!

PRIMA A1200 REAL TIME CLOCK
 at last now you can date and time stamp your files Fits directly onto the motherboard with no soldering.
only £17.99!

A600 & 1200's with built in Hard Drive plus HD kits for A600/1200's Add £17.99 for Real Time Clock!

	HD KIT	A600	A1200
20Mb.....	*£99.99	N/A	£524.99
60Mb.....	*£179.99	£454.99	£554.99
80Mb.....	*£195.99	£479.99	£579.99
127Mb.....	*£269.99	£569.99	£669.99
210Mb.....	*£369.99	£664.99	£764.99

*Just Add £15.00 for fitting

All Amiga's come with Workbench, mouse & 12 month warranty. The A600's, A1200 & A4000 come with 12 months on site warranty All 1200/600's also come with a built in integral hard disk option.

THE AMAZING ZOOL PACK!
 ● ZOOL (97% Amiga Computing, Nov 92)
 ● STRIKER (94% CU Amiga, June 92),
 ● PINBALL DREAMS (94% AU1, Sept 92)
 ● TRANWRITE word processor
only £29.99
only £19.99 with any AMIGA!

CDTV MULTI MEDIA PACK
 Complete with CDTV, Keyboard, Mouse, disc drive Fred Fish & Workbench 1.3
only £469.99

CD Rom Amiga A570
 Turns your Amiga 500 into a CDTV. Includes Fred Fish, CDPD disk & Sim City
now only £143.99!

CDTV 65 Mb Hard Drive£339.99
 CDTV keyboard.....£49.99
 CDTV mouse/joystick interface.....£45.99

PRINTERS
 All our printers are UK spec.



All our printers come with ribbon/toner, printer drivers (if available), paper & cables!!
CANON

NEW! Canon BJ10sx.....£229.99
 Laser quality output. Larger buffer than the StarSJ48Canon/Star bubblejet cartridges.....£17.99
NEW! Canon BJ200.....£347.99
 3 page a min speed, 360 dpi, small footprint & 80 page sheetfeeder
Canon BJ300.....£429.99
 Desktop bubble jet with laser quality
Canon BJ330.....£464.99
 Wide carriage version of the BJ300
BJ10 Autosheetfeeder...£52.99
CITIZEN NEW LOW PRICES!

Citizen printers have a 2 year guarantee
NEW! Citizen Swift 90 Col. £175.99
 Excellent value 9 pin colour. Highly recommended
NEW! Swift 240 Colour....£272.99
 24 pin, 240cps draft, 10 fonts, quiet mode, 240cps.
NEW! Swift 200 Colour.£224.99
 Same out put as the 240 but with less facilities
Automatic Sheet feeder..£79.99

FUJITSU
 12 month onsite included except DL-1150 (12 month B T Base)
Fujitsu DL-1150 Colour.£274.99
 24 pin, 10 fonts, 200 CPS
Fujitsu Breeze 100.....£219.99
 ink jet, draft & LQ mode, BJ10EX beater
Fujitsu Breeze 200 inkjet.....£309.99

HEWLETT PACKARD
HP Deskjet Portable..only £369.99
New! HP510 mono.now £319.99
HP 500 Colour.....now £419.99
HP 550 Colour.....now £549.99
 4 times faster than the HP500C!!
HP500 mono cartridges.....£14.99
Double life 500 cartridges.....£24.99
 All HP printers come with a 3 year warranty
STAR

StarLC20.....£137.99
 180 cps draft, 45 cps NLQ, quiet mode and multi fonts, push button operation.
Star LC100 colour.....£159.99
 9 pin colour, 8 fonts, 180 cps draft, 45 cps NLQ
Star LC200 colour.....£195.99
 9 pin colour, 8 fonts, 225 cps draft, 45 cps NLQ, A4 landscape printing.
NEW! Star LC24-20 MKII.....£229.99
 24 pin quality, 210 cps draft, 67 cps LQ, 39K buffer expandible to 48K, 10 fonts and quiet mode.

Star LC24-200 colour.£269.99
 Colour version with 30K buffer expandible to 62K
Star SJ48 Bubble jet.....£219.99
 Laser quality, ultra quiet, Epson compatible & portable
Star SJ48 Autosheet feeder...£49.99
Laser Printers
 on-site warranty standard

Fujitsu VM800 Laser.....£679.99
 8 pages per minute, HP emulation, multi font, 300Dpi
HP Laserjet 4L.....£599.99
 1 Mb RAM, 4 ppm, small footprint
Panasonic KXP-4410.....£514.99
 5 page laser, multi font, 512k memory, HP emulation,300Dpi
Ricoh PCL5.....£809.99
 400 Dpi, 2Mb RAM, 5Page per minute
 add just £114.99 for 2 Mb of extra RAM
Star Laserjet LC5.....£519.99
 5 page laser, HP emulation, multi font, 300Dpi

FIRST EXTRAS PACK

All the essentials required for the first time buyer & at a bargain price!! Comprises:
 ● Top quality microswitched Powerplay Cruiser joystick
 ● Mouse Mat
 ● Dust Cover
 ● 10 high quality Blank Disks
Plus 3 games!
only £29.99

MONITORS

All our monitors are UK spec. All monitors come complete with a free Amiga lead

PHILIPS CM8833 MK2
 Colour stereo monitor. 600*285 line resolution, green screen facility, one years on site maintenance.

now with Lotus Turbo Esprit!!
only £199.99 UK Spec.

PHILIPS TV Tuner for the 8833.....£64.99
Commodore 1084ST
 features built in tilt & swivel stand this new colour monitor from Commodore is outstanding value
only £199.99

PRIMA SVGA .28 dp Colour monitor with overscan
 The PRIMA monitor has a high quality Super VGA resolution. Includes overscan facility, .28 dot pitch.& tilt/swivel stand.
only £249.99

PHILIPS BRILLIANCE 7CM3209 SVGA .28 dp Colour monitor only £309.99

COMMODORE 1960 multisync only £389.99
Microvitec Multisyncs
 all Microvitec monitors come with a 3 year warranty
 14".....£434.99
 20".....£1149.99
SPECIAL OFFERS ON ACCESSORIES with monitors
 TILT & SWIVEL STANDS.....£11.99
 14" MONITOR COVERS.....£5.99

SUPRA MODEMS

The Supra-Fax Modem V.32 bis (14400 baud !!!)

Allows you to send and receive fax messages. This new modem from Supra has full 14400 baud capability. Spec includes V.32bis, V.32, V.22bis, V.22, V.21, MNP2-5, V.42, V.42bis, Class 1 & 2 commands, 9600/14400 Group 3 Fax. Includes free comms software and modem cable

only £259.99
 including heavy duty PSU

Supra Fax Plus
 With the ability to send faxes! Even faster than the standard 2400 from Supra with auto dial & auto receive. Hayes comp, V.22b, V.42 Bis, MNP 2-5 & auto adjust to maximise transmission speeds. Includes free modem cable & comms s/w!!
only £139.99

GP FAX SOFTWARE only £39.99
 if bought with modem

Supra 2400
 Get on line using this great value fast modem with auto dial & receive. 2400 baud Hayes comp, V22 BIS. Inc modem cable & comms s/w!!
only £79.99
 All Supra Modems come with a 5 year warranty!!
 Supra modems are not BABT approved

US ROBOTICS

Sportster 14400 FAX Modem, BABT approved
only £339.99

PACE MODEMS

MicroLink V22b FAX £216.99
 MicroLink V32b FAX £449.99
 5 year warranty and FULLY BABT Approved !!

SALES & TECHNICAL

24 HOUR MAIL ORDER SERVICE 6 LINES!

0532 319444
 FAX: 0532 319191

FOR DESPATCH & RETURNS ENQUIRES TEL. 0532 637988

SHOWROOM ADDRESS:
 DEPT.A S, UNIT 3,
 ARMLEY PARK COURT,
 OFF CECIL STREET,
 STANNINGLEY ROAD,
 LEEDS, LS12 2AE.

Prices are subject to change without notice. E&OE.



PRIMA A500 & A600 RAM

BEWARE of cheaper RAM expansions. Some dubious companies use second hand chips. We only use new chips of the finest quality and reliability!

3 YEAR WARRANTY!!

- A500P A600 Unpopulated.....only £16.99...£23.99
- Populated to 512K.....only £19.99...£36.99
- Populated to 1 Mb.....only £32.99...£46.99
- 2 Mb A600 OR A1200 RAM card.£114.99
- 4 Mb A600 OR A1200 RAM card.£179.99
- AMIGA A500 512K RAM by PRIMA for the original 1.2/1.3 AMIGA..only £27.99.

32 BIT RAM (for A4000 etc)

- 1 Mb SIMM.....£35.99
- 4 Mb SIMM.....£142.99

RAM & CUSTOM CHIPS

- Motorola 68882 (25Mhz).....£99.99
- Motorola 68882 (33Mhz).....£119.99
- Motorola 68882 (40Mhz).....£POA
- Motorola 68882 (50Mhz).....£POA
- 1mb by 8/9 SIMMS (3 chip).£29.99 per Mb
- 4 Mb by 9 SIMMS.....per 4 Mb £124.99
- 1 Mb by 4 DRAMS.....per 1 Mb £42.99
- 1 Mb by 4 ZIPS.....per 1 Mb £39.99
- 256 by 4 DRAM (DILs)
- 4+ (512K).....now only £3.99
- 8+ (1Mb).....now only £3.94
- 16+ (2Mb).....now only £3.89
- Kickstart 1.3.....£27.99
- Kickstart 2.04.....£35.99
- Fatter Agnes 8372A.....£43.99
- Super Denise.....£26.99
- 6571-0326 Keyboard controller...£13.99
- CIA 8520A I/O controller.....£13.99

MICROBOTICS RAM

The MBX1200 CO-PROCESSOR & RAM BOARD for the A1200

Realise the full potential of your A1200 with this trapdoor expansion

- 68881 14MHZ.....£119.99
- 68882 25MHZ.....£169.99
- 68882 50MHZ.....£507.99
- 1mb 32 bit fast RAM£35.99
- 2mb 32 bit fast RAM£97.99
- 4mb 32 bit fast RAM£142.99

The RAM boards can only work with the use of the Co-Pro board

SUPRA RAM

Simply the best! Fits onto the side expansion port Auto configures with no software patching.

- When 256*4 ZIPS are used, the Supra RAM can only be populated up to 2 Mb without replacing with 1 Mb by 4 ZIPS.
- 8Mb pop to 1Mb.....£119.99
- 8Mb pop to 2 Mb (256*4zips).....£144.99
- 8Mb pop to 2 Mb (1Mb*4 zips).....£159.99
- 8Mb pop to 4 Mb.....£214.99
- 8Mb pop to 8 Mb.....£319.99
- 8Mb pop to 2 Mb for 2000/1500 range...£149.99

GVP HARD DRIVES

- AMIGA A500 HARD DRIVES**
- GVP Series II HD8+ 42Mb.....only £289.99
- GVP Series II HD8+ 80Mb.....only £374.99
- GVP Series II HD8+ 120Mb.....only £469.99

- A500 GVP Combo's**
- A530 Combo 40MHz/42Mb HD..only £475.99
- A530 Combo 40MHz/80Mb HD..only £569.99
- A530 Combo 40MHz/120Mb HD..only £665.99
- A530 Combo 40MHz/213Mb HD..only £759.99
- 68882 Co-Processor Kit for A530..only £214.99
- 32 bit 60ns 1Mb SIMM for Accelerator..only £64.99
- 32 bit 60ns 4Mb SIMM for Accelerator..only £179.99
- 1500/2000 Hard Drives**
- Impact Series II HC8+ with 42Mb HD..only £289.99
- Impact Series II HC8+ with 80Mb HD..only £339.99
- Impact Series II HC8+ with 120Mb HD.....only £409.99

All GVP products come with a full 2 year warranty

POWER SCANNER V3

With the latest version 3 software for bright & sharp grey scale performance. Flexible scanned image display manipulation options, plus Clean up, embolden, resize & flip.

NEW!! only £114.99 on demo
Colour version only £229.99

EPSON GS6500 COLOUR FLATBED
only £799.99 phone for details & demo

MICE & TRACKERBALLS

NAKSHA MOUSE.....only £24.99
with Operation Stealth, mouse mat, holder and 2 year warranty, 290 DPI.

Golden Image Mega Mouse
only £12.99

Alpha Data Optical Pen Mouse
only £37.99

Axelen Optical Mouse (300DPI)
only £26.99

Golden Image optical mouse
only £29.99

Zydec Trackerball
only £29.99

Golden Image CrystalTrackball
only £38.99

DISK DRIVES

Prima 3.5" only £56.99
1 meg high quality external drive at a great low price.

Roclite 3.5" only £69.99
super slim Roclite. Best review for disk drives in Amiga Format. Now with built in virus checker and anti click device!

Cumana 3.5" only £57.99
1 meg external drive. The best name in disc drives now at a great price.

OPAL VISION

24 bit graphics card & video system for the 1500 2000/3000/4000. Includes software bundle

only £635.99
or £695.99 with Imagine 2!

GENLOCKS

GVP Genlock.....only £349.99
features professional SVHS output

Rocgen Plus.....only £134.99
Includes dual control for overlay and keyhole effects, extra RGB pass thru

Rendale 8802 FMC..only £169.99

ROCGEN ROCKEY

For creating special effects in video production with genlocks

only £269.99

EMULATORS

Vortex Golden Gate 386
only £389.99

This is a PC 386-25SX Bridgeboard running at 25 MHz

Vortex Golden Gate 486
only £699.99

This is a PC 486-25SX Bridgeboard running at 25 MHz

Vortex ATOnce+ 286
only £194.99

286 emulator now with 16MHz clock speed.

ROCHARD DRIVES

ROCTEC A500 CONTROLLER CARD
Very similar in style to the GVP HD8+ but without a hard drive so you can fit your own. Expands to 8Mb of RAM using SIMMS.....£164.99

- ROCTEC 42Mb.....£275.99
- ROCTEC 80Mb.....£339.99
- ROCTEC 120Mb.....£399.99
- ROCTEC ROCMATE..£99.99

ROMBO DIGITISERS

New! VIDI 12 Real Time.£138.99
Real time colour digitizing from any video source. full AGA support

New! VIDI 24 Real Time.£229.99
24 bit quality real time colour digitizing from any video source. Full AGA support

New! VIDI 12 AGA.....£74.99
Fully support for AGA chipsetColour images captured in less than a second, mono images in real time with any video source. Multitasking s/w, cut & paste.

VIDI 12 AGA with built in Megamix Master....only £98.99

TAKE 2.....£37.99
Features include load and save from D. Paint animations and IFF files. Supports HAM graphics.

Megamix Master.....£29.99
8 bit, high spec. sampler. Special effects include echo that can be added in real time, fully multitasking & easy to use.

PRIMA ROM SHARERS

This high quality ROM sharer features a flexible ribbon connection so that it can be positioned anywhere within your A500 Plus or A600. Full 2 year replacement warranty

now only £19.99 or £27.99 for keyboard switchable version

ACCELERATORS

MICROBOTICS NEW!

New M1230 for A1200 withup to 128 Mb fast RAM!

M1230 XA 33Mhz MMU030.....£294.99

M1230 XA 40Mhz EC030.....£274.99

M1230 XA 50Mhz MMU030.....£345.99

VXL30 25Mhz.....£229.99

VXL30 40 Mhz.....£349.99

68881 Co pro for above.....£79.99

1 68882 Co pro for above.....£119.99

32 bit 2 Mb ram for above.....£189.99

32 bit 8 Mb RAM for above.....£399.99

GVP
A1230/0Mb RAM for A1200 only £284.99

A1230/1Mb RAM for A1200 only £384.99

1500/2000 G-FORCE 030-25MHz with 4Mb 32 bitRAM.....only £475.99

G-Force 030-40MHz with 4Mb 32 bit RAM only £729.99

ACCESSORIES

Real Time A1200 internal clock module.....only £17.99

Mouse/joystick manual port switcher.....only £13.99

Computer Video Scart Switch.....only £19.99

2/3/4 way Parallel port sharers £POA

Amiga Sound Enhancer Plus by Omega Projects. Hear the Amiga's sound like you've never heard it before! ...only £36.99

QUALITY MOUSE MATS.....£3.99

20 CAPACITY DISK BOX.....£2.99

SOFTWARE

BUSINESS

- Gold Disk Office U.K.spec£45.99
- Home Accounts 2.....£37.99
- Mini Office.....£38.99
- PERSONAL FINANCE MANAGER Plus only £29.99

PLATINUM WORKS.....only £29.99!!
Excellent integrated business/office pack, with powerful 123 comp spreadsheet, word processor & database

EDUCATIONAL

6 Pack compendium.....now only £25.99
inc. Kids Type, Weather Watcher, Calender Quiz, Words & Numbers, Game Set & Match + What is it? Where is it? Childs Play talking word processor...£24.99

Gallery Multi-Media Dbase.....£44.99

MISCELLANEOUS

A Talk comms Software.....£9.99

Distant Suns new version!!.....£49.99

GB Route Plus.....£45.99

GP FAX Software.....£39.99

MUSIC/SOUND

Audio Engineer Plus V2.....£159.99

Clarity 16 sampler.....£105.99

Deluxe Music Construction Set.....£49.99

Pro Midi Interface by Microdeal.....£24.99

Stereo Master.....£29.99

SUPER JAM.....£79.99

Techno Sound Turbo.....£28.99

PROGRAMMING

Amos Creator.....£34.99

Amos Compiler.....£21.99

Amos 3D.....£25.99

Amos Professional.....£47.99

DEV PAC 3.....£50.99

Easy AMOS.....£24.99

SASC Language Version 6.....£219.99

UTILITIES

AMIBACK.....£39.99

AMIBACK TOOLS NEW!.....£46.99

AMIBACK PLUS TOOLS BUNDLE NEW!.....£74.99

AMIGA RELEASE 2.1 UPGRADE KIT
Complete with: Kickstart 2.04 CHIP, Workbench 2.04, Install, Fonts & Extras disks full manual set
only £49.99

Cross Dos V5.....£19.99

Directory Opus 3.....£26.99

Directory Opus 4.....£49.99

Giga Mem.....£49.99

QUARTERBACK V5 NEW! now only £39.99
Latest version of this Fast & Famous hard disk backup utility.

Quarterback Tools.....now only £45.99

Xcopy Pro inc. hardware.....£33.99

VIDEO AND GRAPHICS

DIGI-VIEW GOLD MEDIA SYSTEM

Complete graphics presentation package. Complete with Digi-View Gold, Digi-Paint 3 & Elan Performer
now only £119.99

37 Compugraphic fonts Vol 1, 2, or 3 by GT..only £9.99

Adorage (creates special video effects).....£61.99

Art Department Pro 2.2.....only £129.99

ART EXPRESSIONS.....By Soft Logic £145.99

BRILLIANCE NEW! Pro. paint and Animation.....£144.99

CALIGARI 24 NEW! 3D Design and animation.....£239.99

Deluxe Paint 4 AGA NEW!.....£66.99

EXPERT DRAW.....only £49.99

EXPERT 4DJR.....only £37.99

Flexidump printer utility.....£31.99

Imagine V2.....£119.99

Make Path for Vista.....£28.99

Morph Plus.....£147.99

Personal Paint NEW!.....£48.99

Pro Draw 3.....£69.99

Scala 500.....£75.99

TRUE PRINT/24.....£41.99

VIDEODIRECTOR.....£124.99

VIDEO MASTER.....£49.99

Vista 1.2 while stocks last!.....£12.99

Vista Pro 3 (2 Mb required) NEW!.....£54.99

WORD PROCESSING/DTP

FINAL COPY UK version 2!.....only £65.99
built in outline fonts, full graphics import (IFF and HAM), UK thesaurus, spelling checker & much more.

KINDWORDS V3.....only £36.99

PENPAL 1.4.....only £38.99
Best selling feature packed word publisher with database.

PAGESTREAM 2.2 U.K. version only £59.99
Special price.. Limited period Only !!!

PAGESSETTER 3 NEW!.....£42.99

Personal Write NEW!.....Postscript compatible...£17.99

Hot Links.....£48.99

PRO PAGE PROFESSIONAL V4 NEW!.....£146.99

Pro Page professional V3 DTP...now £99.99

Protect 4.3 W/P.....now only £39.99

Prowrite 3.3 NEW!.....£38.99

THE PUBLISHER DTP NEW PRICE!.....£31.99

TYPESMITH, FONT EDITOR NEW!.....£99.99

WORDWORTH 2 AGA.....£89.99

DISKS

All disks are 100% error free guaranteed

New High density 3.5 inch bulk and Fuji branded
Please phone for best prices!

QTY 3.5" Bulk OR FUJI BRANDED

- 10.....£4.99.....£6.99
- 30.....£14.99.....£17.99
- 50.....£21.99.....£28.99
- 100.....£39.99.....£54.99
- 200.....£73.99.....£99.99
- 500.....£169.99.....£POA
- 1000.....£339.99.....£POA

Branded disks come complete with labels


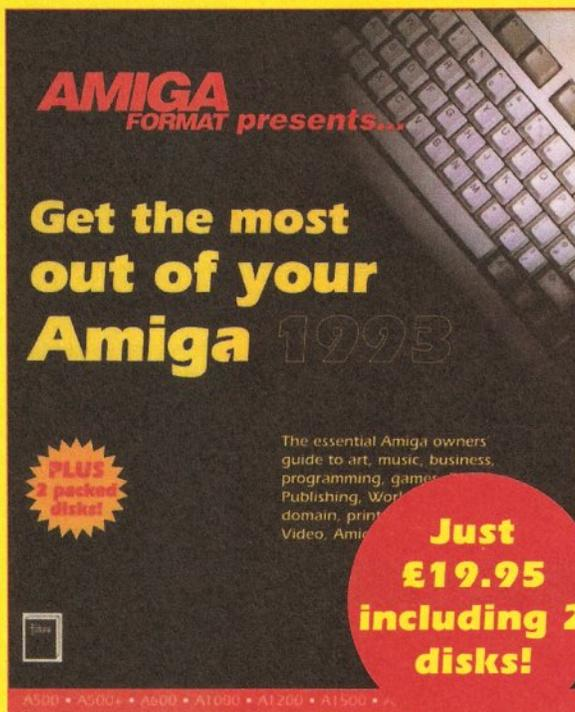
Disk Labels.....500.....now only £6.99

Disk Labels..1000.....now only £9.99

What's your Amiga good for?

ANSWER:

- Computer art
 - Desktop video
 - Games
 - 3D modelling
 - Comms
 - Programming
 - Multimedia
 - Business
 - Word processing
 - Desktop publishing
 - Music
- (...Cont. on p2194)



Get the Most out of your Amiga 1993 is the third edition of the best-selling Amiga title first launched in 1991. The aim is simple: to produce the most authoritative, comprehensive and up-to-date guide to the Amiga, its uses and its software. Separate sections are devoted to specific subjects like music, word processing etc. and they're structured so as to provide background information about that area followed by specific product recommendations.

The Amiga market continues to expand at a terrific rate following last year's hardware launches. Because of this, **Get the Most...** has been completely rewritten for 1993, and in the process has swelled to well over 300 pages. Also included are two disks packed with specially-selected public domain and shareware software.

The Amiga is the most powerful, versatile and cost-effective computer there is. Find out just what yours can do with **Get the Most out of your Amiga 1993**.

- 300+ pages
- 90 reviews
- 50+ game tips
- 1.5Mb software

Get the Most out of your Amiga 1993 Priority Order Form

Get the Most out of your Amiga 1993 will be available in the shops, but you can order a copy of this book right now, direct from our own Mail Order department. Postage and packing is FREE – you don't even need a stamp to send this order off!

Please send me: (tick as appropriate)

.....copy/copies of **Get the Most out of your Amiga 1993** at £19.95 each

Method of payment (please tick one):

VISA ACCESS CHEQUE P/O

CARD NUMBER

□□□□ □□□□ □□□□ □□□□

Expiry date: □□□□

Please tick here if you do not wish to receive direct mail from other companies:

Your name.....

Your address.....

.....

.....

Your signature.....

Now send this form to:

Future Leisure Books Offer
Future Publishing Ltd
Freepost
Somerton
Somerset TA11 7BR

For office use only:

ORDER CODE: FLB009A

continued from page 53

set the pure bit of the **Dir** command, you would type this:

Protect c:DIR +p

Once this is done, you can then make the command resident. **JH**

BLOWN IT



After having the board revision for 1Mb Chip RAM performed (as explained in a previous

GENERAL *Amiga Shopper*) my trapdoor expansion no longer works. The battery-backed clock still works, but the memory doesn't register. Also, using *TextPlus*, *DPaint* or *IntroCAD*, or any Workbench-loaded software (and some games software) creates corruption on screen. Finally, *PPMore* when scrolling some text shifts halfway across the screen. Have I got to replace my Agnus chip?

Paul Connell
Newport
Gwent

I think you have blown part of your Fatter Agnus chip. Either this or your trapdoor expansion is not fast enough to work as Chip RAM. Try a friend's trapdoor expansion in your machine and see if it cures the problem. Otherwise you will need a new 8372A Agnus chip fitted – and make sure you earth yourself before fitting it. Static damage can cause exactly these sorts of problems to the Agnus chip. **JR**

EVEN MORE, PLEASE



HARDWARE I have a GVP impact hard disk controller and a 1.5Mb RAM expansion connected to the Gary chip in my

Amiga 500. I would like to add another one or two Mb of RAM. Can I fit some SIMMs [Single In-Line Memory Modules] in the hard drive or do I have to remove the existing extra RAM I already have? If I have to remove my existing extra RAM, what can I do about a clock?

Peter Milton
Sittingbourne
Kent

You can add 2Mb, 4Mb or even 8Mb of RAM to your GVP hard disk without having to take out your Gary RAM board. **JR**

THE OFFICIAL LINE



CODING I have recently upgraded from an A500 to the A1200, and I am upgrading *Devpac 2* to the latest version in a

few weeks. Where and when will I be able to get the *Systems Programmer's Guide* for the A1200,

assuming I am right in thinking that it is written for assembly language programmers? (I don't like C.)

John Fortune
Kirkcaldy
Fife

I am afraid that there will not be a version of the *Systems Programmer's Guide* especially for the A1200. But I would not recommend this book anyway if you are trying to learn good, official assembly language programming. Commodore are not releasing the hardware information for the A1200, to stop people from writing bad programs (which is why some of your games may not work on your new machine).

If you are serious about learning to program assembly language on the Amiga, get *Mastering Amiga Assembly Language*, published by Bruce Smith Books. Ask about it at your local computer shop or specialist book store. **TS**

HARDLY DRIVING



HARDWARE I have just bought a hard disk for my new A1200. It is a Conner 84Mb. I have partitioned the disk

into two 40Mb partitions using *HDTToolBox* from my old Workbench 2.04 system. The program recognised my disk as a Conner drive of the right size, but decided that it was a SCSI device. Will this cause me problems, or do IDE and SCSI devices appear the same to Workbench programs?

My partitions have been identified as CDH0: and CDH1:, and not as dh0: and dh1: as I would have expected. I have assigned dh0: to CDH0: to get around this and allow software which insists on dh0: to run. Are hard disks identified as CDHx: under Workbench 3.0? Or is this a problem with using an older version of *HDTToolBox*?

I have installed *TransWrite* on my hard disk, but whenever I run it from there the machine crashes. If I run it from floppy or from RAM: it runs fine. I have a script that copies it from the hard disk to RAM and runs it from there. This works fine, but why?

Dave Walker
Southsea
Hants.

Your guess is right, Workbench sees IDE and SCSI as the same. Commodore made everything simpler by making the `scsi.device` handlers understand IDE drives. This has ensured that more software runs correctly.

As to the CDH0: business, we've moved into the 20th century here.

You can call it anything you like, DH0:, HARDDISK0:, ZINGPING: or whatever you wish. In *HDTToolBox*, there is a small string gadget centre bottom, which contains the device name in it. You can click here and change the name to dh0: if you wish. I personally find that it is more sensible to give it a meaningful name, like "Programs:", or "Work:", or perhaps "Comms:" for example.

Your problems with *TransWrite* could be due to two things. One, the program is somehow not hard disk compatible, or two, there are some incompatibility problems with Conner drives. The problem is that the IDE interface in your A1200 is blindingly quick, much faster than a portable PC, which is where Conner drives nearly always find their way. The drive simply cannot handle that amount of information moving around, and this sort of behaviour happens on large files and programs. Try using *HDTToolBox* to lower the `MaxTransfer` rate to 0x1fe00 and see if that solves your problems. **TS**

CHARGE BY THE MINUTE



GENERAL I am considering upgrading my A500 to Workbench 2. I have absolutely no knowledge of

electronics, so I would have it upgraded by a specialist firm anyway. However, for reference when I'm haggling over prices, could you please answer the following:

1. What board modifications, new custom chips, ROM, etc would I need to upgrade to Workbench 2? Obviously 1Mb of Chip RAM would be nice.
 2. Would it be worth investing in a ROM sharer? Given my phobia over electronics I would prefer a keyboard-selectable version. What types are available? Might it not be better for me to wait and see whether Commodore are to bring out a sub-£1,000 Amiga to sit between the A600 and the A1500/2000 ranges? Given that the A2200 has been dropped, and given Commodore's track record, they are likely to launch such a machine just before Christmas...
- Mark Simpson
Kingstanding
Birmingham

You don't need any modifications (apart from switching the ROM chips) to use Workbench 2.0, although you are correct in assuming that 1Mb of Chip memory is very nice indeed. This requires one small solder change and a track to be cut, about five minutes' work for any skilled electronic engineer. You can change the Denise chip to the Super Denise, which allows new video modes, but

unless you want to get a multisync monitor it may not be any use to you.

I personally don't use any ROM switchers. I find very little software that doesn't work under Kickstart 2.04. If you do get a ROM switcher then the toggle-switch variety are more reliable (and cheaper) than the keyboard-controlled variety. And you were right, Commodore launched the Amiga 1200 at £399, aimed squarely at the original Amiga 500 market, and yes, you should buy one. They're brill. **JR**

AND HE SHALL HAVE MUSIC...



BUYING I have an Amiga A500, and I am interested in getting a better machine. I am looking

at the Amiga A1200 and the Amiga CDTV (with keyboard and trackerball/joystick expansion).

Are all my peripherals compatible with the CDTV and Amiga A1200? When will the AGA chipset be released with the CDTV, and would that mean that it would have Workbench 3 and remain at the same price?

Will a CD-ROM be available for the A1200, and if so, how much will it cost? Will a hard drive/accelerator be available for the CDTV, and will it be cheap in "Amiga terms"?

Would an Amiga A1200 with CD-ROM be far superior to the CDTV even if the latter did have AGA/WB3.0? The CDTV would be particularly inferior in comparison to the A1200's 68020 32-bit processor.

Finally, which machine would you recommend buying? I am currently swayed towards the CDTV because it is a computer and a CD player for under £500 and I don't currently own a CD player.

Damian Atkinson
Grimsargh
Preston

Basically any peripheral that plugs into the expansion port on the left hand side of the Amiga A500 is incompatible with the A1200 and CDTV, and the same applies to trapdoor and internal expansions such as extra Chip RAM boards and internal accelerators. Hardware expansions that plug into the ports at the back, such as printers, modems and additional floppy drives, will work fine on both the CDTV and Amiga A1200.

I don't know if Commodore will do a CDTV with AGA, but it would seem to be a logical progression, and if they did this they would be forced to release it with Workbench 3, which is what the AGA chipset requires to work.

Commodore have made no

statement about CD-ROM on the A1200, but seeing their commitment to the CD format, this would seem to be a logical thing to happen, sooner rather than later. Because no announcement has been made, I am afraid I can't help you with the price.

I would think that the A1200 with CD-ROM would be the same as a CDTV with AGA and Workbench 3, considering that AGA really requires a 68020 at least to work, so they would be forced to release it with a 68020.

If the idea of the features and speed of the A1200 appeal, I would recommend you buy one. If you are

not sure, then wait. You can add accelerators and hard drives to a CDTV, but there is no way of adding the AGA chipset. **TS**

JUST JUGGLE THE LEADS...



GENERAL

I have an Amiga 500 Plus with 1.5Mb of Chip memory. I have recently purchased a CD-ROM (A570) drive. I also purchased a GVP hard drive about six months ago. I have found that I cannot have both plugged in at once using a dual connector – they seem incompatible. Is there any other way of having both

connected? The CD-ROM manual mentions that the A570 has an expansion port for adding peripherals. Does this mean it allows me to attach the GVP hard drive to it, or the bare Quantum drive the GVP has, or neither?
**Simon Richards
Bolton
Gtr. Manchester**

Unfortunately, you can't link both the A570 and GVP hard drive to the Amiga 500 Plus, as you have discovered. A SCSI expansion for the A570 will be available soon – it is the same as the SCSI expansion for

the CDTV, but with a slightly different case. The good news is that you will be able to use this to connect the Quantum drive to your A570. **JR**

GARY EXPANSION



HARDWARE

In answer to Chris Busby's letter (headed "ROM Selection") in *Amiga Shopper 20*, I have a Virgo 2000 RAM board with connection to the Gary on my A500. I recently bought the WB2 upgrade and it is working fine with my setup – no memory problems. So he should be safe

continued on page 56

CDTV PROBLEMS



Commodore's CDTV: Amiga Shopper readers asked the questions, we found the answers.

KEEP DRIVIN'



HARDWARE

I have recently bought an Amiga CDTV with an external drive, and now I would like to know:

1. Is it possible to use a second drive with a throughport between the external drive and the CDTV?
2. Can I use a hard drive? If so, which one do you recommend for this machine?

**A Pols
Den Haag
Holland**

Yes, any floppy drive with a throughport can be connected as df0: on the CDTV, allowing the standard drive to work as df1:

Hard drives for CDTV are now becoming available, at around £350 for a 65Mb external drive. Contact your usual CDTV suppliers. **JR**

A FEW QUESTIONS



GENERAL

Can you please answer a few questions regarding my CDTV unit?

1. What Kickstart version do I have? (I bought it in mid-'91.)
2. Will there be chipset upgrades for CDTV, especially since AGA and ECS are floating about?

3. I've heard rumours of CDTV2. Will I have to sell my CDTV and get the new one?
4. What is AVM and will it be necessary?
5. I own Devpac 3 (which is supplied in 1.3 and 2.04 versions), and only the 1.3 versions work, yet I've read that the CDTV has a specially-produced Kickstart chip 3.1. What's wrong?

I managed to get a copy of *SysInfo* for my CDTV and there are some statistics I don't understand. Can you help?
(a) When I clicked on "boards" the program registered that the CDTV was fitted with a Zorro 2 board, product name A2091/A590, board address \$e90000, size 64K and manufacturer (naturally) Commodore. I thought the A590 was a hard drive. And what is Zorro 2? Does it come with a Tonto board?
(b) It says that although the CDTV CPU is a 68000 and registers at 7.18MHz, it runs at approximately 0.04% faster than a standard A500. What's going on?
**Christopher Draper
Walton
Liverpool**

You have Kickstart 1.3 in your CDTV, and CDTV ROMs version 1.0. Both are different and need to be upgraded together to get Kickstart 2.0 or

higher. ECS Denise chips can be added to CDTV. I have a CDTV here with 2Mb Chip RAM (using a Mega-A-Chip board), 8373 Super Denise and Kickstart 2.04. It's great. If a CDTV2 with AGA comes out, it is very unlikely that you can upgrade current hardware to AGA specifications – the new chips require a totally different motherboard.

AVM stands for Advanced Video Mode. It allows higher quality images to be displayed from CDTV, of a similar quality in some ways to the AGA chipset in the new Amigas, but it uses smaller files, which means that more AVM pictures can fit a disc than AGA pictures – and more importantly, they load faster and can be used for quarter-screen video. The Zorro 2 board found in your CDTV is actually the hidden ROM for the optional SCSI hard disk interface. When you add this you can run SCSI hard drives plugged into the CDTV. This is available now (with 65Mb hard drive) for around £350.

And I wouldn't shout too loudly about your CDTV being 0.04% faster than normal – everyone will want one! Seriously, it just shows that *SysInfo* is quite accurate at calculating your machine's speed, but not spot on. **JR**

WELL CONNECTED



HARDWARE

I am utterly confused about what configuration would be needed for me to be able to run the A570 CDTV drive on my Amiga 500 (it is upgraded to 2Mb).

**P Naylor
Bramley
Yorkshire**

The A570 CD-ROM will work on any Amiga 500 expanded to 1Mb of Chip RAM. It will work with either Kickstart 1.3 or 2.04. It should work fine connected to the throughport of your Supra 500RX expansion, although there are problems when connecting it to the throughport of hard disk drives – the Supra 500XP for example works, but will not autoboot. If you turn off the A570 it boots fine; otherwise you have to boot from a Workbench disk or from the CDPD disk bundled with the A570.

You can at a later date add a hard drive directly to the back of the A570, which is far easier than trying to mess around with throughports. **JR**

WeServe of Hampshire Established 8 years

Amiga Workstation /Expansion System

Monitor stand with shelf for drives etc. Strong metal construction made from 14SWG steel epoxy coated. No Cables or mouse are included.

Special price £27.50

New Citizen

Swift 90

Advanced 9pin printer, (Swift 9 replacement). *optional colour. Price with cable & paper

90 Mono £155
90C Colour £179

Swift 240

24pin Colour*

Advanced 24pin printer, (Swift 24E replacement). *optional colour. Price with cable & paper

240 Mono £245
240C Colour £265

Swift 200

24pin Colour*

Enhanced 24pin printer, (Swift 224 replacement). *optional colour. Price with cable & paper

200 Mono £205
200C Colour £229

Citizen 120D +

with cable & paper £115

All Citizen printers have a 2 year warranty

Citizen's Print Manager

These advanced printer drivers transform colour printouts to laser type quality

Version 1 (224 & 24E) £5

Version 2 (Swift series 2) £10

Drivers 1/2 price if bought with a printer

Printer Drivers

Canon BJ-10e/ex £5

Deskjet 500 Colour £10

Panasonic KXP1123

Probably the best 24pin mono printer available. With cable & paper

£169

Panasonic/Epson

KXP4410 Laser 5ppm 493

KXP1170 9pin 134

KXP1124i 24pin 215

KXP2180 9pin Colour 189

KXP2123 24pin Colour... 229

Epson LX400 9pin 119

Epson LQ570 24pin 265

Prices include VAT cable & paper

Bodega Bay

A500 expansion system with built in PSU & SCSI controller. Turns a 500 into a 1500.

£149

360K drive £29

Golden Image Mouse

for Atari ST & Amiga £13.90

Deskjet 510

HP 300dpi Inkjet printer. Laser quality at dot matrix price.

3 year warranty.

With cable & paper £329

Deskjet Colour

300dpi colour inkjet printer. Colour laser quality at 1/10 of the cost.

3 year warranty.

With cable & paper £429

Deskjet 550C

300dpi colour inkjet printer. Colour laser quality, with colour and black cartridges resident.

3 year warranty.

With cable & paper £629

Floppy Drives

Cumana CAX354

1M external £52.90 While stocks last

New Roctec/Zappo

All Amigas A500-A1200 1M external drive £52.90

Printer Packs

All printers are supplied with a printer pack consisting of printer paper and a connection cable.

Free of charge

A stand is £5.00 extra (with a printer)

Ink Refills

BJ10 twin refill various colours 15.90
Deskjet twin refill various colours 15.90
(We stock 200 types of ribbons)

Printer Dust Covers

most types in stock from £4.70

Canon BJ-10ex

360dpi Inkjet printer with cable & paper £199

Star SJ-48

360dpi Inkjet printer with cable & paper £199

Star LC100

9pin colour with cable & paper £149

Star

LC20 Mono 9pin 123

LC200 Colour 9pin 179

LC2420 Mono 24pin 185

LC24100 Mono 24pin 175

LC24200 Colour 24pin .. 249

Prices include VAT cable & paper

Kickstart Upgrades

Commodore 2.04 full upgrade 79.00

Kickstart ROM only v2.04 41.50

Kickstart ROM only v1.3 29.00

Phoenix rom sharer 24.95

Keyb'd operated rom sharer 24.95

VXL30 25MHz Accelerator ..239.00

Fatter Angus custom chip 37.50

True Mouse

for Atari ST & Amiga £14.90

Happy Mouse

for Atari ST & Amiga £14.90

New Prices

GVP Series 2

A500 Hard Disks

50Mb Hard Disk £249

80Mb Hard Disk £339

120Mb Hard Disk £389

40Mb A530 Combo £459

80Mb A530 Combo £549

120Mb A530 Combo £645

A1500 Hard Disks

40Mb Hard Disk £275

80Mb Hard Disk £319

120Mb Hard Disk £395

Controller (no disk) £129

GVP ram £29 per 1Mb

GVP PC Emulator £99

286 16MHz Emulator for HD8 +/A530

Commodore A590

20M Hard Disk £189 for A500

Accelerators/Emulators

MBX 1200 4Mram 14MHz £309

MBX 1200 8Mram 14MHz £439

1500 CBM A2386 SX-25 £249

A3220 Display Enhancer £99

Ram Upgrades

A500 0.5-1Mram +clock £24.90

A500 0.5-1Mram no clock ... £19.90

A500+ 1Mram +clock £49.90

A600 CBM 1Mram +clock ... £38.00

2M Smart card A600/1200 £124.00

4M Smart card A600/1200 £195.00

Commodore 1084ST

14" Stereo Colour Monitor. 0.42mm Pitch. Medium Res. +stand

£179 with cable

£175 without cable

Prices valid while stock lasts

Philips CM8833 MK2

UK. 240V £215 with cable + game

£211 without cable

Some monitors include a free ST/Amiga game

Accessories

3M Joystick/Mouse lead 3.75

A500 Printer cable 7.95

Modulator/Disk Extension 10.95

23way Plug or socket 2.95

Computer Dust Cover 4.70

Type Through Covers 17.50

Mouse Mat (thick soft type) .. 4.95

Mouse House 2.95

1M internal 3.5" drive 49.00

A500 replacement PSU 39.00

A590 replacement PSU 49.00

Rocgen Plus - Genlock + .. 129.00

Disc Wallet for 32 disks 7.95

Amiga 500 +

Cartoon Classic Pack £215

Amiga 600SD

(D.Paint III, Grand Prix, Putty, Pushover)

Wild Weird & Wicked £219

with 1 free game £194

with NO Software £189

Amiga 600HD

(20M Hd, Trivial P., Epic, Rome, Myth)

Epic Pack £319

20M Hd NO Soft/W £299

Amiga A1200

Now with free game

5x faster. Workbench v3. 2M ram. Custom graphic 256K col. from 16.7M

No Hd £359

80M Hd £589

120M Hd £669

Official Commodore approved Hard Disk with Wang on-site.

Amiga A4000

4000/40 6M 120Mb £1975

4000/30 4M 120Mb £1099

4000/30 4M 80Mb £999

4000/30 2M 80Mb £919

Zool Pack add £20

Amiga A1500 +

with full software £439

SONY

DISKETTES

SONY branded

(lifetime warranty)

(100% certified error free)

10x 3.5" DS/DD 135tpi 7.50

50x 3.5" DS/DD 135tpi 32.30

100x3.5" DS/DD 135tpi 59.93

250x3.5" DS/DD 135tpi 141.00

1kx 3.5" DS/DD 135tpi 540.50

DISKETTES

SONY / DYSAN bulk

(lifetime warranty)

(100% certified error free)

10x 3.5" DS/DD 135tpi 5.95

50x 3.5" DS/DD 135tpi 21.86

100x3.5" DS/DD 135tpi 39.60

250x3.5" DS/DD 135tpi 94.88

1kx 3.5" DS/DD 135tpi 379.53

40 x 3.5" Disk box with lock..... 5.49

100 x 3.5" Disk box with lock.... 7.50

Carriage on 50+ disks £3.53

Phone for our 70 page catalogue. All prices include 17.5% VAT

EDUCATIONAL AND GOVERNMENT ORDERS WELCOME

All products have a 30 day money back & 12 month warranty.

Prices are subject to variation without prior notification.

Please phone for express clearance of cheques. Credit APR 29.8%

Established 8 years. 3 minutes from M27 Junction 11. Free parking.

Open 9 to 5.30 Monday to Friday & 9 to 5 Saturday. Carriage/order.

Postage 94p or £3.53 Securicor £6.46 Securicor AM £11.75

WeServe

Larger items delivered by Securicor

93

Aug 93



WeServe

Best for service

Telephone 0705 647000

High quality products. Full technical support.

High quality products. Full technical support.

High quality products. Full technical support.

High quality products. Full technical support.

continued from page 54

getting the WB2 chip.

Your advice to Chris was to get rid of his board and buy a good one. Many people, especially impoverished students like me, are trying to get a usable system together without much in the way of funds, so sometimes we have to opt for these ugly solutions such as the Gary connection, but it gets the job done.

One question though. After getting the WB2 kit I found that my Action Replay MkII Cartridge would no longer function. Does this mean that it is now useless? I can't see it keeping the door open. I suppose it would work with a ROM shaver, but I don't really want to go in that direction – what's the point buying a new operating system and keep switching back to the old?

If any readers are on JANET they should try the NIX conference at Lancaster University – hensa.micros. It's all formats, not just Amiga. Glenn Halstead
Edinburgh
Scotland

My views on Gary expansions are based on experience! It may seem a cheap way to expand your machine (indeed it is), but there are so many problems caused by these boards when you try and expand later, that many people give in and have to replace them with "real" memory expansion boards.

People who don't want to expand their Amigas very much or people on a tight budget (and who isn't nowadays?) should consider them, but I have to point out the disadvantages.

The Action Replay Mark II is one of the least compatible pieces of hardware I've ever had the displeasure to use. Luckily the Action Replay III is much better (although still far from perfect – it doesn't like more than 1Mb of Chip and 2Mb of Fast, and dies on a 68020/030), and is available as an upgrade from Datal ☎ 0782 744324. **JR**

DRIVING AMBITIONS



HARDWARE

I recently sold my three-year-old A500 and bought a second-hand Amiga 2000, and then a MicroBotics 8-up memory board with 2Mb fitted and a 40Mb hard drive with A2090 controller. Unfortunately there was no manual for the hard drive, just a disk titled "Amiga 2094 Reinstall disk, Toshiba MK134FA, Date 15-Dec-88". This setup worked out a lot cheaper than buying a GVP hard drive for my Amiga 500, which I had originally planned to do.

The hard drive was already set up and has an option for using 1.3 or 2.0 using a program called *Zkick v3.01*. The main problem with this is that it takes over one minute to boot up, and I much prefer using 2.0 and never use 1.3

What I would like to do is fit a 2.04 ROM into my A2000 and use the ROM switcher recently featured in *Amiga Shopper*. I would only use my hard drive for 2.04, and 1.3 would only be for games that will not work with 2.04. But I have some questions.

1. How do I tell if my 2000 is rev A or B? (It has a mono video plug by the audio plugs, and says A2000 on the back.)
 2. If I select 1.3, will I be able to use games from disk without the hard drive trying to boot up?
 3. Will I have to fit a switch to turn off the hard drive to use 1.3, and if so how?
 4. How do I set up the hard drive to 2.04? My install disk will ask for Workbench 1.3.
 5. Can I fit a bigger hard drive to my A2090? In a back issue of *Amiga Shopper* someone said it was a piece of junk, but if so, why?
- Nick Price
Harrogate
N. Yorks.

1. You have an Amiga B2000. No A2000s had mono video output.
2. The hard drive will try and boot up, but if you have a bootable floppy disk in the drive this will boot in preference to the hard disk
3. It may be possible to switch off the autoboot on your controller, but without a manual I can't help here.
4. Use the Install 2.04 disk that comes with the Workbench 2.04 upgrade kit and it will copy everything necessary to your drive and delete every old 1.3 file that is no longer required. It will not delete any of your programs or data from the drive.
5. You can fit a larger MFM drive, but again without the manual you're going to have problems. It was an extremely tricky job even with the manual, but since the controller lacked many features now regarded as essential (like booting from an FFS partition), and is notoriously unreliable as well, it's good as a cheap first hard drive, but I wouldn't waste money expanding it if I were you. **JR**

WHAT'S THE BUZZ?



GENERAL

My system works fine, but recently I have noticed that when it's accessing Fast memory on the external expansion there is serious interference with my radio (which is situated near my Amiga). It only interferes with FM wavebands

though. Is this normal or should I send back the memory board? Will it damage my Amiga?

Steve Thatcher
Sutton
Surrey

The problem is due to RF interference from your expansion. In the US this sort of expansion would be illegal – any consumer electronic items have to have enough shielding to prevent this kind of interference. You can try wrapping aluminium foil around the expansion case to see if this helps, but it is likely that it won't. Have a talk with the suppliers and see if they have any suggestions. Perhaps they now have a model with better shielding you can upgrade to. Alternatively, you might just have to move the radio around till the problem goes away. **JR**

GIVING UP THE GHOST



HARDWARE

I have an Amiga 500 with Kickstart 1.3. My GVP HD+ has a 120Mb Maxtor hard disk and 8Mb of RAM. While I'm using it, every so often it powers down, the fan stops and the drive stops spinning. After about five seconds it will start whirring and boot up again. This is becoming regular, especially from a cold start-up. It is very annoying because it crashes some programs (games in particular) or produces read/write errors. What is causing it and how can I stop it? Is it the power supply or having the 8Mb RAM on board?

Jason Li
Portabello
Edinburgh

Your problem sounds like a faulty power supply, or a bad connection from the power supply to the unit. Try getting a replacement power supply from your supplier, and if this does not work return the whole unit. It should handle 8Mb of RAM and a hard disk without these problems. **JR**

UPGRADE OR TRADE?



BUYING

I have an A500, and my main uses for it are running *VistaPro 2*, *ProPage 3*, *Imagine 2* and *Real 3D*. Unfortunately, the machine isn't really up to the task, especially when there's a lot of screen rendering to be done. Should I purchase the Progressive Peripherals 040/500 33MHz upgrade or save up and get the new Amiga A4000/040 with the new AGA chipset and Workbench 3?

If I get a PPS 040/500 upgrade with 8Mb of 32-bit RAM on board, will there be enough space in my A500 to fit an ICD Flicker Free Video 2 as well? I am also

interested in *OpalVision*, but I don't know much about it. Will I be able to run it on this setup?

Jason Li
Portabello
Edinburgh

The PPS 040/500 was reviewed as part of our comprehensive feature on upgrading your A500 in *Amiga Shopper 27* and scored an overall rating of six out of ten – it certainly speeds up the A500 (in fact, you can't make one go any faster), but it's a real hassle to fit and the RAM is not on SIMMs (Single In-line Memory Modules) and is not socketed, so it would be difficult to expand it from the 6Mb it comes with as standard to the 8Mb you want. (If you want the full details and missed that issue, turn to page 116.) Also, the ICD FFV2 and the Progressive 040 board will not both fit in the Amiga 500.

Opalvision was reviewed recently in *Amiga Shopper 20*. (This issue is also still available.) The *Opalvision* hardware mounts in the video slot of the A1500, A2000 or A3000 – an external version for A500s and A600s was due, but I have not seen this yet. Besides, *Opalvision* costs £899, and if you have this sort of money to spend on top of an upgrade board (the PPS 040/500 is over £1,000 itself), I'd suggest that an Amiga 4000 would be your best option. The quality of High Resolution HAM-8 images on the Amiga 4000 is indistinguishable from 24-bit *Opalvision* images, and you will have no future expansion worries, as you will with the Amiga 500. **JR**

DJ FONT CARTRIDGES



PRINTERS

Which word processors can access the font cartridges that plug into the Hewlett-Packard DeskJet 500?

Mr Andrews
Gerrard's Cross
Buckinghamshire

Currently only *Protex* (from Arnor ☎ 0733 68909), because only *Protex* allows you to send printer-specific control codes in order to directly control the features of the printer. Keep in mind that this will involve you reading the printer manual and the *Protex* manuals, and learning how to switch these features on and off – it's a little like programming, and may take a while to get used to.

The alternative is to have a separate printer utility that can control all the features of the printer via a special printer driver, and the only package that can fully control font cartridges (for all DeskJets and LaserJets) is *Studio* (from JAM ☎ 0895 274449). **JW** **AS**

ARTWORKS CLIP ART

Each disk contains between 115 and 270 original, high quality, images for use with Amiga Art, DTP & video programs - Deluxe Paint, Pagesetter, Pro Page, Pagestream, Wordworth, Penpal etc.

1. Pets
2. Castles, cottages and churches
3. Trees
4. Signs & symbols
5. Wild animals
6. Prehistoric life
7. Signs & symbols 2
8. Weddings & family occasions
9. Fishing & freshwater life
10. Signs & symbols 3



£6.99 each - 3 or more £6 each - Over 1700 images for only £60. Inclusive of 1st class P&P.

AMIGA COMPUTING - "Best Buy"
 CU AMIGA awarded ★★★★★ - AMIGA FORMAT 85 %
 Please make cheques/PO's payable to ARTWORKS
 (Dept Ash) 1, Pond View, Wootton, Ulceby, S.Humberside. DN39 6SF ☎ 0469 588138



New Horizon Computers

The Hard Drive Specialist

NEW NEW NEW NEW NEW OKI LASER PRINTER



ONLY
£499
 EX VAT

CU AMIGA
95%
 BUYERS GUIDE
 TOP VOTE

Professional quality in a compact unit at a compact price. The new OKI OL400e is the personal page printer with OKI's LED print head for razor sharp print. With its tiny footprint, this four page per minute printer is ideal for first time buyers requiring excellent quality text and graphics for letters, report writing and low volume DTP. Comes with 42 Bit mapped fonts and 1 year on site Warranty.

..B&T Fonts..B&T Fonts..B&T Fonts..B&T Fonts..B&T Fonts..B&T Fonts..

ATTENTION

ALL DESK-TOP PUBLISHERS
 Does YOUR font supplier offer you ;

A Competitive Pricing Structure ?
 Quantity Discounts ?
 Special Offers / Incentives ?
 Ready To Use Font Discs ?
 Three Different Font Services ?

Font Collections FROM JUST **£2.50** per disk -Standard Service-

Compugraphic or Adobe Type 1 Fonts Available

COMPARE

Choose Your Own Fonts -Select Service-	STANDARD SERVICE From 25p per font	SELECT SERVICE From 30p per font	PREMIER SERVICE From 40p per font	Ready To Use Fonts -Premier Service-
--	---	---	--	--------------------------------------

Ring or Fax on (0865) 744578

..B&T Fonts..B&T Fonts..B&T Fonts..B&T Fonts..B&T Fonts..B&T Fonts..

SELECTAFONT

0702 202835

Pic n Mix
 from over 60 Disks in
ADOBE/COMPUGRAPHIC
 Format.... Each disk contains
12 fonts and costs a
paltry £3.00

STARBURST POWERLINER ANY NORM
CHINESE MIMONS MEDIANE hairpin
HEADHUNTER BEEVOOSE MEDUSA

Please send large SAE with 36p Stamp for a comprehensive Print-Out of all Fonts. Also state which programs you will be using

**UNIQUE
 24 HOUR
 CUSTOMER
 SUPPORT
 HELPLINE**

**SPECIAL
 DEALS
 AND
 PRICES FOR
 BULK BUYERS**

(Dept AS) 84 Thorpe Road, Hawkwell,
 Nr Hockley, Essex SS5 4JT

MONITOR SELECTION



MODEL	SIZE	DOT	RES	SOUND	SCAN	PRICE
Philips 8833 Mk II	14"	.31	LOW	YES	15KHZ	POA
Commodore 1084 ST	14"	.31	LOW	YES	15KHZ	POA
Commodore 1960	14"	.31	MED	NO	MULTI	POA
Commodore 1940	14"	.39	MED	YES	DUAL	POA
Commodore 1942	14"	.28	MED	YES	DUAL	POA
Microvitec Cubscan	14"	.31	MED	NO	MULTI	POA
New Horizon Vanilla	15"	.28	HIGH	NO	MULTI	POA
New Horizon Vanilla	17"	.31	HIGH	NO	MULTI	POA

OTHER PHILIPS AND NEC MONITORS AVAILABLE

HOW TO ORDER



1. By Phone. Next Day Delivery on Small Items add £5.00. Next Day delivery on Computers, Monitors and Printers add £12.00



2. By Post. Send a cheque or Postal Order made payable to New Horizon Computers and post with your Order to

New Horizon Computers (Mail Order)
 High Hope, Lea,
 Ross on Wye, Herefordshire HR9 7LN



CREDIT CARDS WELCOME

SALES HOTLINE 0989 750260 TECH SUPPORT 0989 750337

Ready, setter, go

If you've always wanted to get into DTP for as little as £50, PageSetter 3 may be just what you're looking for. Jeff Walker loads it up and sets to work...

There's been so much happening recently on the DTP scene that I haven't had a chance to tell you about a number of things. Probably the most important of these is PageSetter 3. First launched back in the mists of Amiga time, PageSetter was intended to be Gold Disk's "entry-level" DTP package, a cheap and cheerful program that would get you into desktop publishing enough to want to buy Gold Disk's bigger and better Professional Page.

That reasoning remains today, the difference being that while the original PageSetter was about as useful as a chocolate floppy disk, PageSetter 3 is in many respects a better desktop publishing system than were the early versions of Professional Page.

PageSetter 3 can do an awful lot, so perhaps it would be best to describe some of the more obvious things that it can't do first.

It cannot rotate text or graphics. It cannot create pages bigger than 17 inches by 17 – A3 paper is around 11.69 inches by 16.54, so that's about the biggest standard size paper you can work with. It cannot automatically kern characters, although you can manually adjust the space or "tracking" between characters. It cannot output PostScript colour separations, although it is able to

create colour PostScript files (or output to colour PostScript printers), which may very well be good enough for your needs. It cannot import graphics formats other than IFF-ILBM and Pro Draw "clips".


Apart from the graphics format support, the other "cannots" are features that don't really matter to DTP beginners. There are a handful of other specialised features that PageSetter 3 doesn't have, but these are features that only professionals will miss.

PageSetter 3 is not a minor update. The differences from PageSetter 2, which has been knocking about essentially unchanged for three years, are enormous. The most obvious changes are full colour support and the addition of integrated text and graphics editors.

The AGA screen modes are supported, so you can desktop-publish in 256 colours if you like, although the program runs quite a lot faster in black-and-white mode. Your palette is not limited to 256 colours. With the RGB colour sliders you can set up the maximum 4,096 that are possible using that system. You can make more available by using the CMYK colour system. Each colour – cyan, magenta, yellow, and black – can have a value from 0 to 100%, in 0.1% increments, which works out to several million different colours, although you are actually limited by

the number of colours supported by the Colour requester, which I believe is 65,000 (I can't find any mention of it in the manual, but that's the number supported by Professional Page).

In practice I doubt if you'll find yourself using more than a few dozen colours in any one document, and a number of standard



The most obvious difference between PageSetters 2 and 3 is that the new version has full colour support. (Giving the colours naff names is optional.)

colours are already set up, including some shades of grey.

The text editor supplied with PageSetter 3 is AE, essentially the same one that comes with Professional Page, and it is a slightly cut-down version of TransWrite. There is a "hotlink" between PageSetter 3 and AE, so you are able to send text from PageSetter 3 to AE, edit and check the spelling, and then "send it home" again to PageSetter 3. For this to work, obviously you need both programs running at once, which means you'll need more than 2Mb of memory.

The graphics editor, GrE, works in much the same way. An IFF-ILBM graphic can be sent to GrE, edited or retouched, and then sent back to PageSetter 3. GrE is an extremely cheap-and-cheerful painting program. It works only with IFF-ILBMs of up to 32 colours and has a limited set of drawing tools. It's no Deluxe Paint, but it might come in handy now and then, I guess.

As with AE, hotlinking to GrE

requires memory by the bucketful. If you don't have enough, the hotlink may fail or – you know the Amiga when it runs very short of memory – the program might crash.

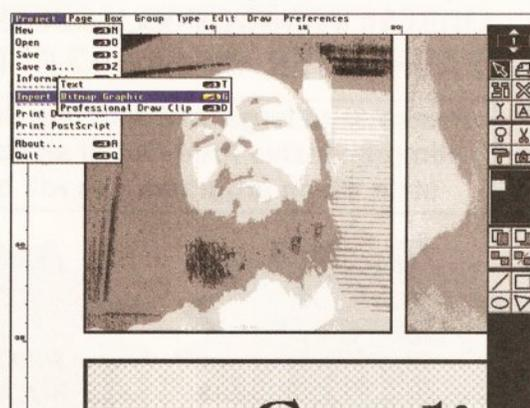
KISS AND...

Page make-up – the act of arranging text and graphics on a page – is done in PageSetter 3 itself, and more than half of the manual is rightly dedicated to it.

You have full control over page design. Text and graphics are imported into "bounding boxes", and these bounding boxes can be resized freely and placed anywhere on the page you like. Text boxes can be



PageSetter 3 comes with just one CompuGraphic font, but many more are available, both commercial and PD.



Only two kinds of graphics formats are supported, IFF-ILBM and Pro Draw structured drawings.

Quality fonts and clips

Digita International have released some interesting *Wordworth* accessories. The *Clip Art Collection* has been extended by five volumes from two to seven, and there are three new collections of genuine Agfa CompuGraphic fonts.

All the clip art is in IFF-ILBM format, and considering that 99.9% of Amiga applications that work with graphics can support this format, the entire collection can be used with other programs, not just *Wordworth*.

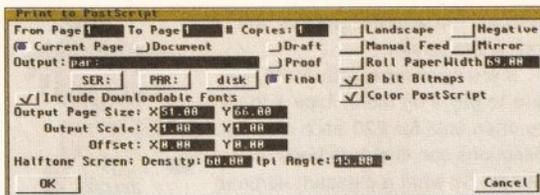
The first two volumes have been around for a while. Volume One is all black-and-white art, and covers many different subjects like signs of the zodiac, arrows and hand symbols, credit cards, sports, borders and designs, and a lot else besides. In all there are more than 200 clips, literally something for everyone. Volume Two is equally miscellaneous, only this time in 4, 8 and 16 colours. Coloured graphics take up more disk space, so there are only about half as many clips on this disk, including some real cute original cartoon characters, ink stamps like URGENT and OVERDUE, and some useful lines and boxes which address the *Wordworth* shortcoming of not having any drawing tools.

The success of these two volumes convinced Digita that more were needed. The first two disks were created "in-house" by a resident Digita artist; the five new ones have been licensed from various computer clip art sources and converted to IFF-ILBM format, and they have been put together into definite theme packs.

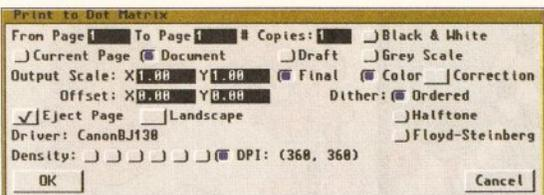
Volume Three is mainly 8-colour and 16-colour cartoons, with a small collection of generic two-colour symbols thrown in, mainly warning signs - things like "No Smoking" and "Do Not Touch". Volume Four is much the same - mostly coloured cartoons, some two-colour symbols, but all of them different from what's in Volume Three of course.

Volume Five deals with sport - Athletics, ball sports, snow sports and water sports, with a "Misc" directory containing some of the more specialised sports like tug-of-war, kendo and darts, all in either 4, 8 or 16 colours.

Science and Nature is the subject of Volume Six. Some popular animals are present, including a few classic combinations like a lion and a lamb, cat and fish, bird and worm. There are a few anatomy clips; lots of landmarks like Stonehenge, St Paul's Cathedral, Ayer's Rock and an English pub; a People directory with



No colour separations, I'm afraid, but mono and colour PostScript support was lacking from previous versions.



Colour dot-matrix owners can now output in colour from PageSetter and actually use their machines' capabilities.

linked so that words can flow from one column to another and from one page to another. Five magnification levels from 25% to 200% enable you to see an overall view of your complete layout and a magnified version so you can read text that has been set in small sizes.

One CompuGraphic typeface is provided, Times. There are many more available, both commercial and shareware.

Any IFF-ILBM graphic can be imported, including HAM and 24-bit. These can be re-scaled and cropped either by using the "handles" around the bounding boxes or by changing values in the Active Box requester, which you can bring up by double-clicking on the box.

Pro Draw structured drawings or "clips" can be imported. These may be displayed as wire-frame outlines for speed, or in full colour. On the A1200 and A4000, up to 256 real colours can be displayed; older Amigas show only 16 real colours. Any other shades are displayed as coloured "patches" - dithered representations that aren't the true colours but allow you to see the differences between up to 1,000 colours on-screen at once.

Output can be sent to any Amiga "Preferences" printer - any printer for which there is a Preferences printer driver - or to a PostScript device or file. Printing to dot-matrix printers is slow, but this is merely a fact of life due to there being so much data to be calculated and sent to the printer. Results are excellent; printing is achieved at the highest resolution your printer can manage - well worth the wait.

PostScript output is black-and-white or colour, but not colour

separations, so *PageSetter 3* is not a DTP package for the professional colour publisher. The PostScript fonts built into PostScript output devices can be used, and others can be downloaded automatically by the printing process. A utility is provided which converts PostScript Type 1 fonts into CompuGraphic fonts and downloadable PostScript fonts.

MODEST NEEDS

Probably the most important fact about *PageSetter 3* is that it will run on a 1Mb Amiga with two floppy drives, bringing low-cost, high-quality DTP into the range of the average home user.

Obviously you'll be limited as to what you can achieve with just 1Mb - there will be no hotlinking to *AE* and *GrE* for example - and working from floppies will restrict the number of different fonts you can use in one document and will mean swapping disks quite a lot. But the point is that you now don't have to spend a fortune to be able to experiment with high-quality desktop publishing.

An installation program is supplied that updates your Workbench disk with some new runtime libraries and creates a whole diskful of structured clip art. No other special installation is required. Hard drive owners are provided with an automatic installation program.

If you've never used desktop publishing software before, be aware that it is not like word processing, not even like the so-called "document processing" with one of the fancy word processors like *Final Copy II*, *Wordworth*, *ProWrite* and so on. The main stumbling block will be the bounding box concept - but once you've become comfortable with the

fact that before you can start loading and positioning text and graphics you have to create boxes for them first, everything else will begin to fall neatly into place.

Desktop publishing software doesn't do it this way to make it awkward to use, it does it because this way of working provides greater flexibility over page

design. If you don't require this flexibility, or if you are not prepared to learn a new way of working with text and graphics, then perhaps you'd be better advised to look at one of the document processors instead. But keep in mind that document processors inflict on you a fairly rigid set of design rules - they are easier to use because the software makes most of the decisions, and a large number of those decisions are "Sorry, you can't do that."

If, on the other hand, you've always fancied yourself as a desktop publisher, *PageSetter 3* provides you with an excellent way to get started.

SHOPPING LIST

PageSetter 3 £49.95
 By Gold Disk Inc, PO Box 789, Streetsville, Mississauga, Ontario, Canada L5M 2C2.

Distributed in the UK by:
 Silica Systems, 1-4 The Mews, Hatherley Road, Sidcup, Kent DA14 4DX.
 ☎ 081 309 1111

CHECKOUT PAGESETTER 3

Features ●●●●●
 There's nothing lacking for the DTP beginner.


Documentation ●●●○○
 Gold Disk manuals have never been particularly good. Adequate is about the best you can call them.

Ease of Use ●●●○○
 The learning curve can be fairly steep if you are new to desktop publishing, mainly because much of what you can do is actually determined by your design skills rather than program features.

Speed ●●●●○
 A bit slow on a basic 68000 Amiga, but then so is pretty much everything that is this powerful. On faster Amigas it's plenty fast enough.

Value for Money ●●●●●
 Professional colour publishing for under £50. Need I say more?

Overall rating ●●●●○
PageSetter 3 really is an excellent package at its level. There's room for improvement, obviously, but for this price, how can you complain?



Any element of the page can be positioned or sized very accurately using the Active Box requesters.

some specific faces like Einstein and Shakespeare, but mainly generic figures like a chemist and a knight; and on top of this there are Communication, Computing and Nature directories.

Volumes Three to Six contain about 90 to 100 clips each, but Volume Seven, Geography and Transport, is another biggy, with more than 200 graphics on it. Most are international flags – more than 150 of them – in either four or eight colours. There's a dozen or so maps, some road signs, and some trains and planes. (And a boat, but that didn't rhyme.)

At £14.99 each (except Volume One, which is £9.99), there can be no doubt you are getting excellent value for money. The whole collection features about 1,000 images in total – and while I haven't had time to look at them all, I've yet to find a poor one. There are various "PD" clip art collections that can be bought more cheaply, but anyone who has travelled this route will know that after sorting the wheat from the chaff you normally can't make a bread roll from what's left. With the *Wordworth* Clip Art Collection you'll have dough to spare.

FONTS OF USE

If the number of adverts peddling them is anything to go by, there must be a growing market for scalable fonts. Most are advertising PostScript Type 1 fonts, but thanks to the availability of one conversion program or another most of these are now available in CompuGraphic format too.

The trouble with these "PD" fonts is that you can never be sure of their quality. Some might be poorly designed, or have important characters like the pound sign or even a number of alphanumeric characters missing, or give you just capitals, or no numbers, or missing punctuation marks...

But they don't cost much, so you can

generally live with the glitches and work around them.

If you want top-quality fonts, you have to pay a bit more. Type 1 fonts are often sold for £20 each or more; collections can cost hundreds of pounds. So what a pleasant surprise to find that Digita have released three genuine Agfa CompuGraphic font collections, all of which work out to less than £2 per font.

The smallest collection is called *Pride and Presentation*, 20 fonts designed to bring fun and style into your documents. There's a Times New family (by "family" I mean the same typeface in four styles: normal, italic, bold and bold italic) and Shannon Book to go with the Shannon Bold font that comes with *Wordworth*. There are three "clip art" fonts that contain symbols to do with games and sports, holidays and transportation. The remaining 12 fonts are of the "fancy" variety, useful for things like headings, signs and invitations.

None of the fonts in the *Pride and Presentation* pack is duplicated in either of the other two packs, so there's no danger of paying for the same font twice if you buy two packs. This isn't true of the *Classic Collection* and *The Reference Library* packs.

The *Classic Collection* is 25 fonts, all of which, except two of the three "clip art" fonts, are also in *The Reference Library* pack, which contains 50 fonts. So it would be wise to have a good think before buying the *Classic Collection* – if you buy it but then decide that you would like some of the fonts in *The Reference Library* pack, you'll be paying again for 23 fonts that you already have.

Both the *Classic Collection* and *The Reference Library* packs are based on families of fonts. Of the 50 fonts in *The Reference Library*, there are three or four styles each of Nadianne, Avant Garde Gothic, Goudy OldStyle, Clarendon, Futura,



A small selection which shows the quality of the graphics in the Wordworth Clip Art Collection.

Garamond, Hiroshige, and Univers. None is a complete type family, which is often 30 or more fonts, but the most popular styles are there, including normal, italic, bold, bold italic, extra bold and condensed. Most of these fonts are the kind you would use for the main body text of a document. The pack is completed by a couple of "clip art" fonts and 11 fancy fonts that could be used for headings and the like.

The *Classic Collection* has two of the "four-style" families that are in *The Reference Library*, Goudy OldStyle and Futura, and a mixed selection from the other fonts in *The Reference Library*, including two styles of Garamond and two of

MicroStyle. Each pack comes with a utility that enables you to easily install any or all of the fonts, both for use with *Wordworth* and with *Workbench 2* or greater. Soft-Logik's *PageStream* can also use these fonts, but not *Professional Page* and *PageSetter* because these Gold Disk products require some other files in order to work with CompuGraphic fonts. If you own *TypeSmith* you can of course import the fonts from these packs and export them using the feature of *TypeSmith* that can create the necessary extra Gold Disk files.

And, of course, any program that is able to use *Workbench* CompuGraphic fonts will naturally be able to use any of the fonts in these packs once they have been installed for use by *Workbench*.

If you're in the market for CompuGraphic fonts and you've got some money burning a hole in your pocket, then the best buy has to be *Pride and Presentation* plus *The Reference Library*, which will cost a whisker under £100 for 70 commercial quality fonts, which is less than £1.50 each. **AS**

Antique Olive Compact, has poster written all over it
Branding Iron, for that wild west touch
Eroadway, reminiscent of a certain time gone by
Brush, severely stylish and classy
Carmine Tango, showing individual style
CG Poster Bodoni, says "SALE!"
Hobo Medium, new and weird, but excitinly original
Murray Bold, elegant and atnoare
Old English, this other Eden, demt-paradise
Revere Shadow, just wants to jump out of the page
Shannon Book, to compliment your Shannon Bold
THE SHANNON EXTRA CONDENSED, NO OTHERS APPROXED
Times New Roman, a classic family rejuvenated
Times New Roman Italic, a classic family rejuvenated
Times New Roman Bold, a classic family
The Pride and Presentation pack contains 20 fonts, mainly display faces but there's also a small Times family and Shannon Book.

Garamond Antiqua, subtle and style conscious family
Garamond Kursiv, subtle and style conscious family
Garamond Halbfett, subtle and style conscious family
Garamond Kursiv Halbfett, subtle and style conscious family
Gill Sans, old faithful, dependable and predictable
Hiroshige Book, there's something about this
Hiroshige Book Italic, there's something about this
Hiroshige Bold, there's something about this
Hiroshige Bold Italic, there's something about this
Letraset University Doman, different and different
Liesbon Course, calligraphic and memorable
Martigold, usable and useful - perfect
Microstyle, widening horizons
Microstyle Extended, widening horizons
Oxford, with ancient origins
Peiqnot Bold, chic and CONTINE
Peiqnot Demibold, chic and CONTINE
Univers Light Condensed, a big traditional family
Univers Light Condensed Italic, a big traditional family
Univers Medium Italic, a big traditional family
Univers Medium Condensed Italic, a big traditional family
Univers Bold, a big traditional family
Univers Bold Italic, a big traditional family
Univers Bold Italic II, modern and stylish family
Univers Bold Italic II, modern and stylish family
AGFA NADIANNE Book, a family with modern expression
AGFA NADIANNE Medium, a family with modern expression
AGFA NADIANNE Bold, a family with modern expression
ITC Avant Garde Gothic Book, hugely popular family
ITC Avant Garde Gothic Book Oblique, hugely popular family
ITC Avant Garde Gothic Bold, hugely popular family
ITC Avant Garde Gothic Bold Oblique, hugely popular family
CG Goudy Oldstyle, classic and stylish family
CG Goudy Oldstyle Italic, classic and stylish family
CG Goudy Bold, classic and stylish family
CG Goudy Extrabold, classic and stylish family
Clarendon, traditional and dependable family
Clarendon Condensed, traditional and dependable family
Clarendon Condensed Italic, traditional and dependable family
Clarendon Italic, traditional and dependable family
ECCENTRIC LIKE THIS FULL!
Futura Book II, modern and stylish family
Futura Book Italic II, modern and stylish family
Futura Bold II, modern and stylish family
Futura Bold Italic II, modern and stylish family

The Reference Library contains 50 fonts, most of them small families. All but two of the fonts in the Classic Collection are included here, but none of the fonts from the Pride and Presentation pack.

SHOPPING LIST
Wordworth Clip Art ..£14.99 each
Pride and Presentation.....£29.99
Classic Collection£39.99
The Reference Library.....£69.99

Distributed in the UK by: Digita International Ltd
0395 270273

AmigaMac?

An Amiga running high-end Apple Mac programs like Photoshop? Richard Baguley does it using Emplant, the latest Mac emulator.

If you go into any advertising agency, design studio or Future Publishing office, there is one type of computer that you will always see: the Apple Mac.

The dominance of the Mac in the "creative" computing fields is undisputed, and with excellent programs such as *Quark Xpress* and *Photoshop* being continually improved, it's unlikely that any other type of computer will challenge it. It's also unlikely that these programs will ever come out on the Amiga, so if you want to use them, you'll need an emulator which turns your Amiga into a Mac. Enter the *Emplant*...


Hardware wise, the *Emplant* is a Zorro II card which fits into one of the expansion slots on any A1500, A2000, A3000 or A4000. This card is reasonably sparsely populated, with several vacant sockets. On the deluxe model, two DIN-style serial ports and a 25-way D connector are located on the backplate. The serial ports are completely different from the standard Amiga ones, but any

software is supplied which will read these chips and save their contents to a disk file, which can be loaded in by the emulator. You do need to be rather careful about which chips are used - most models of Mac will not have usable ROMs. You need either a Mac II, a Mac IIX, a Mac IISX or an SE30 which has a high-density disk. The *Emplant* software will quite happily read any other type of ROM, but the emulator software will be unable to use it.

The other way is much easier. Included with the *Emplant* is a small program called *ROMINFO*, which, when run on a Mac, will analyse the ROM, and if it's usable, save it out to a disk file. Copy this over to the Amiga via either a PC disk or the *SYBIL* utility to read Mac disks, and you have a usable ROM image. This is perhaps a little iffy on the copyright side of things, so don't be surprised if after you've copied the ROM from somebody else's machine, a few large gentlemen from Apple knock on your door in the middle of the night. The best policy is to buy appropriate ROMs from an Apple dealer.

The heart of the emulation is the software which comes with the card. In theory, this card could emulate more or less any machine (and Utilities Unlimited, creators of the *Emplant*, are working on others, including Atari ST and Falcon, SNES and Sega Megadrive, with a PC emulator the next one likely to appear), but at the moment the only option available is for a Mac II. This is contained on a single floppy disk, and you can either run the emulation from floppy or install this on your hard disk. As well as the emulation program, several libraries necessary for the emulation to work are also on this disk, and the install program copies these over to the appropriate ports of your hard disk.

Emplant requires a small section of memory to be allocated for its own use, and you achieve this by adding an extra line to the beginning of your



There's a lot of powerful, professional-level application programs out there for the Apple Mac, and the Emplant board could enable your Amiga to run them.

startup sequence, which reserves a small section of memory and reboots the machine. The second time round, it adds a couple of small patches to Workbench to make the Amiga and Mac multitasking faster. This only takes a few seconds, so it's no real hassle having to wait while your machine boots twice.

Once that's set up, you can set the emulation running. This is done by executing one of two script files, depending on what type of machine you have. If you're running on an A3000 which loads Kickstart from disk, you use the **Softlaunch_MacII** icon, and on any other machine you use the **Hardlaunch_MacII** icon.

This is because machines which load Kickstart from disk use the MMU, so the *Emplant* software can't have exclusive control of it.

This then takes you into the main program, where you start the emulation running and set the various parameters:

- **Memory** - How much and what type of memory is allocated to the Mac. This is broken down further into four sections: system memory, video memory, ROM image and NuBus memory. These can be put in either Chip or Fast memory, but the emulation is extremely slow and

unstable if Chip memory is used.

- **Video Display** - Included with the software are drivers for the Enhanced chipset, the new AGA chipset and the *Retina* graphics card. By default, the Mac boots up into two-colour black and white mode, but with the ECS driver it can go up to 16 colours, 256




The initial screen you see on booting up your "Mac", with a few subtle additions by Emplant.

on the AGA driver and 16 million on the *Retina* card (see the box on page 63). As you'd expect, using lots of colours does tend to slow the machine down somewhat, so it's best to use the minimum necessary for the program you're using.

- **Floppy Drives** - Which drives are to be used by the Mac emulation. If you're not using an A4000, you can only read from or write to DD disks (800K), via an external device called *Sybil*. A4000 users can use the internal HD drive to read or write to Mac HD disks (1.4 Mb).


- **Mass Storage** - If you are using an *Emplant* model with the SCSI interface, this is where you turn it on or off. This interface is designed for use with scanners, removable media drives and other peripherals. You can connect normal SCSI drives to it, but the Mac side doesn't always pick them up. However, considering that the *Emplant* software enables you to use any



The main screen of the MacII program, where you set the various parameters for the emulation.

lead or peripheral designed to work with an Apple Mac fits into either with no problem. The usual setup is that Port A is for use with peripherals such as modems, while port B acts as an Appletalk connector, enabling you to connect into a network with other Apple Macs, so you can copy files between machines, use E-Mail programs, etcetera.

The first step in emulating an Apple Mac is to obtain a copy of the Apple ROMs for the emulator to use, and there are two ways of doing this. The first involves opening up a Mac, removing the ROMs and putting them into the *Emplant* card. It can hold either four DIL (Dual In-Line) ROM chips or a SIMM (Single In-line Memory Module) ROM chip, and



It really is multitasking: drag down the Amiga screen to reveal... a fully-functional Mac!

valid AmigaDOS device, this isn't a problem.

• **ROM Image** – Here you define the directory where the ROM image is held, so the software can load it up into memory. It also checks the usability of the ROM image.

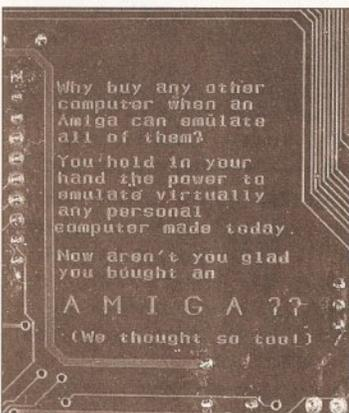
• **Port A and B Support** – If your *Emplant* has the two serial ports built in, then you can define whether the emulated Mac will use these ports or the Amiga's serial or parallel port.

• **Devices** – Here, you can define any valid AmigaDOS device which the emulated Mac can access. So, you can set a partition which the Mac will boot from. However, thanks to a bug in the Mac ROMs, the partition should not be bigger than 32Mb. If you do try and use a bigger partition, the size wraps around, so a 34Mb partition would appear to be 2Mb. Partitions do not necessarily have to be hard disks, so the Mac could access RAM disks, network devices, and so on.


• **Task Control** – Various parameters to do with how much processor time programs running in the background are allowed.

• **Hardware info** – Tells you what's plugged into the board, and what state it's in.

• **NuBus Control** – NuBus is the Apple equivalent of the Zorro standard, which defines how expansion cards fit into the machine.



Most hardware just has serial numbers and such written on it...



Even the Mac diagnostic program MacEKG (which does some serious "metal bashing" or hardware accessing) works on the *Emplant* emulator.

This has not yet been implemented on the *Emplant*, and there is at present no way of fitting NuBus expansion cards in an Amiga.

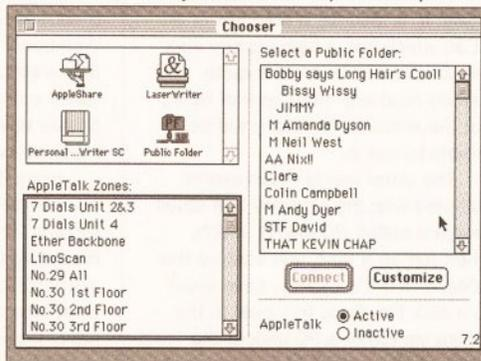
• **Configuration** – Enables you to save and load configurations, so you can have several different ones set up for different programs.

Once you've set all these, clicking on the **Start emulator** button at the bottom sets the emulator running. However, I can guarantee that the first time you try it, it won't work – it does need rather a lot of fiddling to get it right. But once you've got it right, it is extremely stable.

Starting the emulation successfully will give you a screen with the *Emplant* logo and a Mac icon asking for a floppy to boot up from. This is where the fun starts. If you're not working on an A4000, you'll need an extra device to read Mac disks, called **Sybil**. This is in the form of two small boxes which plug into the video and parallel ports. This will enable you to read DD (Double Density) Mac disks (which can hold 800K), but it is extremely slow, and **Sybil** does weird things to the video signal which mean that the display becomes distorted and loses its sync

pulses. This means that it jumps all over the place, which is extremely disorientating and causes Commodore 1960 monitors to make some very curious noises. However, it does work, and it does enable you to read and write to Mac DD disks.

The difficulty is due to the curious way Apple decided to make their disk drives. An 800K Mac disk is divided into five zones, and the drive spins at a different speed for each zone. Obviously, an Amiga drive can't do this, so it uses some clever fiddling with the custom chips to read the data. It works, but it is extremely slow. There is a way around this, in that you can use a special *Emplant*



Emplant supports Appletalk networks. Here you see some of the curious things that the curious people who work around here call their Macs.

disk format which can hold 800K of data. The software can read this without having to use the **Sybil** hardware, avoiding all of the hassles inherent in it. Software is included to copy disks from Mac to *Emplant* format, but again, it's very slow.

Macs also don't have a disk eject button – you eject a disk by dragging its icon into the wastebasket. On a real Mac, the disk is then ejected by the drive, but on the *Emplant* a small red cross appears on the screen, and you then remove the disk yourself. It sounds odd, but it works.

A4000 users are much better off using HD (High Density) disks, which can hold 1.4Mb on a Mac. Apple dropped the variable speed idea when they started using HD drives, so an Amiga with a High Density drive can read or write HD disks in Mac format without any screen distortions and at a speed close to that of a real Mac.

Frankly, trying to run any Mac off a floppy disk isn't a good idea, especially with the newer versions of the operating system such as System 7.1, which are very large. The only realistic option is to set up a partition or two for the emulated Mac to use on the hard disk.

SYSTEM REQUIREMENTS

If you're planning on using an *Emplant* card with your system, you'll need the following:

1 **At least a 68020 CPU.** Since the *Emplant* only emulates a Mac II at present, only 68020 CPUs and above are supported – the ROMs from these machines won't run on a 68000 or 68010.

2 **An MMU (Memory Management Unit).** This is necessary because the emulator uses the abilities of the MMU to copy the ROM image into RAM and point the Mac system in this direction when it tries to access the ROM. Utilities Unlimited are currently working on ways around this, but a solution is still several months off. Many accelerators use the EC model of the 68030 or 68040 chip, because it's cheaper. *Emplant* will not work on any machine that is fitted with one of these, even the A4000/030. (For the full details on accelerators, see *Amiga Shopper* 27. If you haven't got that issue, turn to page 116.)

3 **At least 4Mb of Fast RAM.** If you're planning on running version 7 or 7.1 of the Mac operating system, this is the bare minimum. Don't expect to be able to run any serious programs in this, and the 256-colour video drivers will also need 1.5Mb for their use. As with most serious programs and hardware, it's a question of the more the merrier.

This is easily done in the configuration program, because the emulator can use any valid AmigaDOS device. However, it should be noted that any partitions set to be used by the Mac will be reformatted, and will then appear as bad disks to the Amiga side of the machine. It's also very easy to accidentally set your Workbench partition to be used by the Mac, leading it to be reformatted and all of the data lost. Take my word for it. Caution is advised.

Booting from the Mac hard drive utilities disk will format your Mac partitions, and the Mac operating system can then be installed on to these. With DD disks, this process can take up to an hour and a half, but it's much quicker with HD disks.

One thing I would have liked to see is the ability for the Mac side to access an Amiga disk, or vice versa. At present, the only way to transfer files between them is via PC disks, or down a null modem link. Neither of these is particularly quick or easy to do. Fortunately, the writers of the

JARGON BUSTING


CPU – Central Processing Unit. The brain of your Amiga. This is the chip which carries out all the instructions of which programs are composed.

Finder – The Apple equivalent of the Desktop in Workbench. It's a graphical user interface where files and programs are represented by icons, and a mouse is used to manipulate these.

MMU – Memory Management Unit.

A part of the CPU which controls how memory is accessed, and which can fool programs in thinking they are looking at one part of memory when in fact they are looking at another bit.


System 7.1 – The latest version of the Apple Mac operating system. It includes some support for multi-tasking (earlier versions offered some task-switching), but it's very basic compared to what the Amiga has been doing for years...



And just to prove that it works, this is the Nisus WP program I used to write the review, grabbed on the Amiga side by the PD program Quickgrab.



Given enough memory, even professional-level programs like Quark XPress, the DTP package used to create this mag, will run on the Emplant.



The Mac image processing program Photoshop running in 256-colour mode (honest), with a 24-bit file generated by Vista Pro 3 on the Amiga.

software are currently working on a solution, but it probably won't be out for several months.

Once the operating system is fully installed, you can start customising the Finder (the Mac equivalent of the Workbench). A variety of control panels enable you to alter the various attributes, including the sound (although the emulator doesn't yet support sound under System 7 and above), time and date, how icons are displayed, and colours. This last one is noteworthy because unlike Workbench this determines the mode for all programs that run. If you set it to four colours, all programs will only be able to use four colours. Using the AGA driver gives you the option to have up to 256 colours, although there is quite a speed penalty for running in this mode. You also need to be careful about the free RAM situation, because if you increase the number of colours and there isn't enough RAM for this mode, the emulator will crash. A safe bet is to keep at least 1.5Mb of Fast memory free if you're planning to change between the various modes.

So can it run Mac programs? The emulator coped with everything that I could throw at it, with one exception. It worked fine with the word processor *Nisus*, the illustration program *Photoshop* and the DTP program *Quark XPress*, although the last two are extremely greedy for memory and were rather limited on a 10Mb A4000/040. All of these worked fine in all modes, including

the 256-colour one, although this was rather slow. However, the emulator also includes a video driver for the *Retina* graphics card, which gives both a 256-colour mode and a 16-million-colour one. More details are given in the box below headed "I want to see your true colours..."

I also tried several Mac games, and all of these worked with no problems I could discern, including several PD games and a commercial version of *Tetris*.

The only program which failed to work was a diagnostics program called *MacEKG*. This takes over the Mac completely and carries out a series of diagnostic tests on various aspects of the hardware. This fell over very quickly when used immediately after booting up the Mac, but worked perfectly and passed all of the tests when it was run immediately before shutting down the machine. This was probably to do with the fact that the emulator was still setting up various aspects of the emulation when the program began "bashing the metal" or accessing the hardware directly without going through the operating system. It's interesting to note that the emulator passed all of the tests, even when I switched over to the Amiga side and set a couple of programs running. Obviously, Utilities Unlimited have done a good job in setting up the emulation at a low level, so even programs which try to access the hardware directly should work. This isn't widely done in Apple Mac programs, but some PD

programs have been known to do so.

The only other known problem is with the word processor Microsoft *Word*. According to Utilities Unlimited, this program fails to work because Microsoft broke the rules when writing it, and it does things that fall outside Apple's programmer's guidelines. They are investigating, and hope that a new version of the emulator software will get around this.

The fundamental question to ask with any emulator is: does it give you a machine which you could use for serious work? Let me answer that this way. In normal circumstances, I would write this review on the Mac Classic II which I use for all of my writing. However, this particular review has been written on an Amiga A4000/040, using the Mac word processor *Nisus* running on an emulated MacII. It runs much faster than my Classic II, even when running in 256-colour mode, and hasn't crashed after startup once. By pressing [Left Amiga] and [N] I can switch back to a decent operating system (Workbench 3) with the Mac still running happily in the background.

There are still a few bugs in the Mac emulation, and some things that still need to be added, but the *Emplant* is a seriously good piece of kit. It runs faster than *A-Max +*, and has the added advantage of not completely taking over your Amiga. If you have a powerful machine, don't mind fiddling with the depths of its workings and want to run serious

Mac programs, *Emplant* is the only real option. **AS**

• Richard Baguley can be contacted at the *Amiga Format* E-Mail addresses: AMFORMAT@CIX.COMPULINK.CO.UK or 2:250/107.95 on Fidonet.

SHOPPING LIST

Emplant emulator by Utilities Unlimited

Basic model:.....	£254.95
Option A:.....	£299.95
(includes Serial and Appletalk ports)	
Option B:.....	£299.95
(includes SCSI-II interface)	
Deluxe:.....	£329.95
(includes serial and Appletalk ports and SCSI-II interface)	
Sybil:.....	£59.00

Distributed by: Blittersoft,
40 Colley Hill, Bradwell,
Milton Keynes,
Bucks. MK13 9DB
☎ 0908 220196

CHECKOUT EEMPLANT

- Features** ●●●●○
Powerful Mac emulation which fully uses the Amiga's resources.
- Documentation** ●●●○
The draft version of the manual supplied with the card was rather basic, but contained all of the necessary information.
- Ease of Use** ●●●○
It's definitely not a card that you can just plug in and run. Requires a lot of fiddling around and setting up.
- Speed** ●●●●○
Gives you a very fast Mac, and it can multitask too!
- Value for Money** ●●●●●
Excellent value, and with other emulations on the horizon it can only get better!
- Overall rating** ●●●●○
There are still a few aspects that need improving, but if you've got a powerful Amiga it's an extremely good way of getting yourself an Apple Mac.

I WANT TO SEE YOUR TRUE COLOURS...

One recent development is the addition of support for the *Retina* graphics card, which means that you can have a Mac running in either 256 colours or 16 million. This new video driver works, but it's still not completely stable. You will also need a vast amount of memory – the driver seems to need at least a couple of Mb for its own use. Running on a 10Mb A4000/040,

Emplant could cope with the Mac being switched into 16 million colour mode, but couldn't run any programs. To do any serious work in this mode, Utilities Unlimited recommend more than 16Mb of memory – the more the better.

Running the card in 256-colour mode is definitely faster than using just the AGA chipset – it's not having to argue with the rest of the

system for access to these chips and memory. If you want to run both the Mac emulator and Workbench on the *Retina* card, you'll need the 4Mb model – the emulator takes 2Mb for its own use.

- *Retina* was reviewed in AS 27. If you missed it, turn to page 116.
- Thanks to Martin Lowe of the Amiga Centre Scotland for the loan of a *Retina* card for this test.

Build a virus warning system

This issue, Amiga Shopper reader Steve Elmer picks up £25 for this easy hardware project. Send us a design and you could be next!

Have you ever worried about all the potential havoc that an attack by a virus could wreak on your beloved machine? Could you face losing all that data? What's more, you could even put at risk all the software you have carefully accumulated. Well, how about building the simple virus warning circuit that forms our hardware project this month – that way you'll be safe in the knowledge that no "boot block" viruses will end up sneaking on to your system unawares. The virus checking circuit was submitted by Steve

Elmer from Bildeston in Suffolk, for which he picks up an *Amiga Shopper* cheque for £25.

You don't need to do any fiddling about inside the Amiga to build or install the virus checker – it simply connects to the external disk drive port. If you have a second floppy drive, then the circuit will still work, but you will need to connect it "in-line" with the additional drive. The

function of the circuit is to alert the user whenever anything is written to the "boot block" of a disk – once a disk has been initially formatted it's not normally necessary to write any further information to this area, and if you're just performing ordinary load and save operations you certainly won't need to. If you do write to the boot block on a disk once you've connected up the virus detection

circuit, then you'll get to know about it quickly – the piezo sounder will give you an audible warning.

You don't exactly need to spend a fortune to build this virus checker. Take a look at the parts

list and you'll see that you can get all the bits required and still have change from £2.

HOW IT WORKS

Look at the circuit diagram and you'll see that it requires only five electronic components: two diodes, one resistor, one transistor and a piezo sounder. The circuit is so designed that if the voltage on pins

"will sound a beep whenever anything is written to a disk's boot block"

VITAL – READ THIS FIRST



If you've never tried your hand at building electronic circuits before or you have any doubt about having a steady hand with a soldering iron, then this month's hardware project is not for you. Although this is a very simple circuit to assemble, the cheap way of learning more about practical electronics is *not* by messing around with your Amiga – make a mistake while building this circuit and you certainly run the risk of damaging your precious machine.

If you want to find out about constructing electronic circuits then get yourself one of the many "teach yourself" books available. They can be obtained from good bookshops or from electronics shops such as RS Components or

Maplin. Both of these companies have shops situated in many of the UK's larger towns and provide a mail order service based on their extensive catalogues. (See the box headed "Shopping List" opposite.)


You'll find that it need not be a very expensive hobby – there are lots of interesting circuits that you can build for just a pound or two's worth of components. You can get away with spending very little money on tools, at least to begin with – but a good soldering iron is an essential. Make sure you choose one that isn't too powerful – electronic components, chips especially, are easily damaged by excessive heat. An iron rated at between 15 and 20 watts is ideal – and you should expect to pay from £12 to £15 for one.

15 and 16 goes low while at the same time the voltage across pin 13 goes high, then the transistor will switch and the piezo sounder beeps to give warning of a potential virus. Pin 13 is the disk side indicator, pin 15 indicates the head position for the drive and pin 16 signals whether or not the disk is write-enabled. The fourth pin we take a connection from is pin number 4, which is a ground output.

Veroboard. The next step is then to solder four short lengths of wire to the appropriate tracks on the board. Finally, connect these wires to the correct pins on the 23-way socket.

Apart from the resistor, the other components must be assembled in the correct orientation. The diodes

each have a line around them towards one end. You should mount the diodes so that the end with the line around is the end nearest to the transistor and resistor junction. These two diodes protect pins 15 and 16 – put the two diodes in the wrong way round and you'll short out those pins on the disk drive

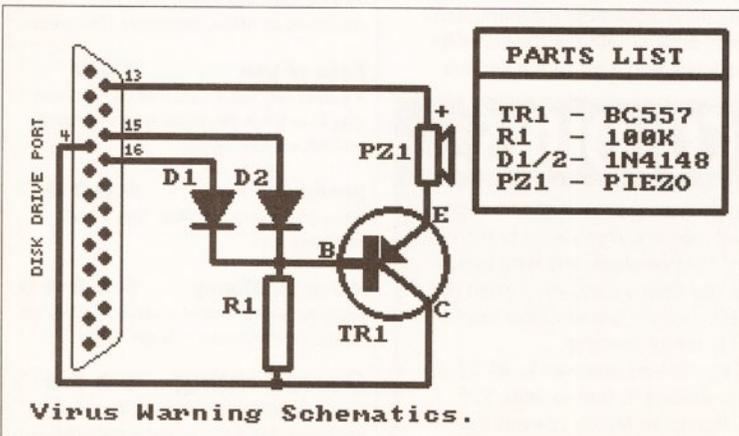


Transistor Pinouts
Check that you know which leg is which on your transistor – put it in the wrong way and you'll blow it.

HOW TO CONSTRUCT THE CIRCUIT

As long as you have some experience of building circuits, this month's project should pose you no problems. There are one or two points you should pay some attention to, though. First, it's worth considering the order in which you go about assembling the circuit. You'll probably find that the simplest way to proceed is to start by assembling the components on the piece of

port. To identify which leg is which on the transistor, hold it so that the flat side – the one with the writing on it – is pointing towards you while the legs point down. The leg on the left is called the collector, the leg in the middle is the base, and the leg on the right is the emitter. In our circuit



PARTS LIST	
TR1	BC557
R1	100K
D1/2	1N4148
PZ1	PIEZO

Virus Warning Schematics.

The circuit diagram for this month's simple hardware project and the parts you'll need for it. They'll cost you under £2 – see "Shopping List" opposite.

SHOPPING LIST


- 1 x BC557 transistor (QQ16S) 8p
- 1 x 100K resistor (M100K) 40p (for a packet of 10)
- 2 x 1N4148 diodes (QL80B) 4p each
- 1 x Piezo sounder (YU85G) 32p
- 1 x D-Type 23-way plug (JZ17T) 68p
- 1 x Veroboard (JP46A) 45p
- Total cost of components £1.97**
(and nine resistors left over...)

construction exercise. They're stock items in most electronic shops, and prices won't vary much. If you live in rural Aberdeenshire, you may find it more convenient to get them by mail order. Maplin and RS Components both provide efficient telephone mail order services – the code in brackets after each item is the Maplin catalogue reference and the prices are also from their catalogue.

• You can contact Maplin on ☎ 0702 554161 or RS Components on ☎ 0536 201201.

You shouldn't encounter any problems in tracking down the bits required for this month's

Amiga's disk drive port it's very important that you make sure you have checked it over carefully. Ensure that all the components are correctly aligned and that there are no short circuits. If you've used too much solder when connecting the wires from the board to



Your board should look something like this (maybe a bit neater). Check the orientation of the components, and be careful connecting it to your Amiga!

pins 15 and 16, then there's a chance that you may have "bridged the gap" between the two pins, thereby shorting them out.

Now for the acid test, plugging the board into the disk drive port. Remember that it's absolutely vital that you have turned your Amiga off *before* you do this, and take precautions against static. Next it's time to test the circuit. Our virus checker is constructed to sound

the beeper whenever anything is written to the boot block on a disk – and we can test this by formatting a blank floppy. If you hear a satisfying beep from the board when you do this, great. The beeping means that you have your own fully-functioning virus detection circuit. **AS**

SEND US YOUR PROJECT

Want to be rich and famous? Well, there's not a lot that we can do about that, but if you send us your hardware project you could easily end up with your name in *Amiga Shopper*. What's more, if we publish your design you'll also end up with £25 in your pocket for putting yourself to the trouble. Please make sure that you send us an appropriate circuit diagram, a list of all the components and a brief explanation of what the circuit actually does. If you have a day-time phone number, then please

include this as well. Whatever you do, *don't* send us a built circuit – we will be in touch with you if we need to get hold of this.

Write to:
**Hardware project
Amiga Shopper
30 Monmouth Street
Bath BA1 2BW**

There's no need to follow up with a phone call to check that we've got your design – we'll contact you if need be. And please allow us plenty of time to give all designs we receive a fair evaluation.


CHECKING AND TESTING THE CIRCUIT

Before you connect the circuit to the




CAUTION

small box or even, if space permits, inside an external drive. If you are going to put the board inside a drive, then you won't need a 23-pin plug – simply solder the four wires from the board on to the appropriate pins on the connector inside the drive. Be sure that you know what you're doing if attempting this. It's easy to damage both the Amiga and the external drive by making a mistake.



Take care soldering the wires to the plug – it's easy to create a "solder bridge" between two pins.




The components arrayed in all their glory, if not their packaging. We strongly suggest that you use an old piece of scrap wood or a workbench (of the real, not the Amiga, variety) to assemble the circuit on, not an antique table.

diagram we've used the standard symbol for a transistor and have also labelled the legs C, B and E. (See the two pictures on page 64.)

The piezo beeper also must be correctly orientated. It has two wires that are colour-coded. Attach the red wire – that's the positive one – to the track leading to the connection for pin 4.

There are a few other points that you may wish to consider. You may find it convenient to fix the piezo beeper sounder to the board. An easy way to do this is with a small blob of Blu-Tac – a piece that measures 2mm or 3mm in diameter is ideal for this purpose. Use this to secure the sounder to the *non-conductive* side of the circuit board. The built circuit board illustrated is laid out on a relatively large piece of Veroboard – this is for clarity. If you're a neat



To break unwanted connections, cut at both sides with a sharp knife and peel off the conductive material.

CALLERS WELCOME AT OUR BRANCHES OPEN 9-5.30, MONDAY TO SATURDAY, (10-4.30 SUNDAYS ST ALBANS ONLY)

WARNING

Due to the exchange rate, many items in this ad may increase in price - including some CBM + HP product. At the time of going to press we are unable to confirm the extent or date of the increases, therefore, all prices must be confirmed by telephone before ordering.

OLD AMIGA TRADE-IN

The best trade-in allowance, extra for peripherals and accessories. Trade in your old machine for a brand new A600/ A1500/1200/3000/4000/CDTV or even PC.

A limited number of refurbished A500/1500/3000s are available, complete with 3 months warranty.

A500s FROM £149
A1500s FROM £249

A600 1MB	169	1500 HD+Controllers	
A600 20HD	(mint) 279	40MB	FROM 199
A3000s	FROM 699	120MB	FROM 379
CDTV	FROM 199	Action Replay	39
A590 20/40MB	129/159	XT B Board	79
Flicker Fixer 1500	79	AT B Board	149

OTHER ACCESSORIES - PLEASE ASK.

**AMIGA 500+
£179.99**

LIMITED NUMBER AVAILABLE - PHONE!

TRADE IN AVAILABLE AMIGA 3000

12 MONTH ON-SITE MAINTENANCE WITH FREE AMIGA VISION

NEW PRICES!	52MB	120MB
1MB video + 1MB Fast Ram	999	1149
2MB video + 4MB Fast Ram	1149	1299
With extra 4MB Fast RAM (fitted if required)	ADD £169.99	
With Philips SVGA 28dpi inc. tilt & swivel	ADD £309.00	

WITH FREE DPAINT AGA OR WORDSWORTH AGA

AMIGA 4000/30

NEW MID RANGE AGA AMIGA

AGA Chip Set + 68030 processor, 68882 25/50 MHz co-processor option, 256,000 colours from 16.6M, scan doubling for flicker free display, Mouse, Amiga 3.5"/1.76 MB 3.5" drive, Hard Drive as below, Amiga DOS 3.0 system and utilities, Gold Service on-site warranty

68030	68882	1+1MB	2+2MB	2+4MB
		STANDARD VERSIONS	SUPER EXPANDABLE VERSIONS	
80MB HD	-	1079.99*	1179.99	
80MB HD	25MHz	1199.99*	1299.99	
120MB HD	-	1199.99*	1299.99	
120MB HD	25MHz	1319.99*	1419.99	
120MB HD	50MHz	1449.99*	1549.99	
160MB HD	-	1279.99*	1379.99	
240MB HD	-	1349.99*	1499.99	

With CBM 1960 multi sync colour monitor inc tilt and swivelADD £349
Per extra 2MB fitted to standard machineADD £89
Per extra 4MB fitted to super exp. machineADD £159

NO OTHER DEALER CAN BEAT OUR CREDENTIALS

- Multi-million company with 9 years experience in Commodore product and here to stay.
- Commodore trained staff are friendly and helpful and are parents, multimedia, educational, games, programming or technical specialists (usually more than one!)
- Open 9-6 pm Monday to Saturday and 10.00 am to 4.30 pm Sundays (St Albans only) for convenient shopping.
- Callers welcome for advice and demonstration at our 1600+ sq ft High St, Town Centre branches
- Same day despatch for most orders received by 5.30 pm; express am and Saturday services available
- Hardware carefully handled and delivered safely and reliably by caged, insured, top name courier service
- Pre-despatch testing on Amiga systems
- Free 30 day, next day courier collection and delivery of NEW replacement (except product with on-site maintenance)
- Hotline support and in-house engineers
- Upgrade and trade in offers to keep you up to date
- Exceptional after sales service
- BFPO and export welcome

NOT JUST ANOTHER MAIL ORDER COMPANY

For years a major player in Amiga Mail Order, Hobbyte also boast extensive expertise and experience in specification and support of multi-machine and specialist systems. Hobbyte have been recommended and trained by Commodore and successfully won major orders and support contracts from London Boroughs, MOD, educational establishments etc. We are pleased to be placed on tender lists.

This expertise is available to all our customers.

Hobbyte

COMPUTING ESTABLISHED 8 YEARS

10 MARKET PLACE ST ALBANS
HERTS AL3 5DG TEL: (0727) 856005/841396
THE GALLERY ARNDAL CENTRE LUTON
BEDS LU1 2PG TEL: (0582) 457195/411281

AMIGA 600

A600, SD & HD versions with 12 month on-site warranty, 1MB, WB 2.05, 3.5" FD + Smart Card Interface Mouse and Manuals

A600 ALONE	189.99	FREE PUBLISHER'S CHOICE RRP £99.99 inc.
A600 20MB HD	325.99	Kindwords - WVP, Pagesetter - DTP, Artists Choice - Art Pack, Headline Font Pack
A600 40MB HD	379.99	OR
A600 85MB* 2MB VERSION ADD £25	469.99	4 FREE 'Hot List' games, mouse mat + joystick

*Top quality 3rd party drives, install disc + full 12 months return to base warranty with FREE collection.

NO DEPOSIT CREDIT
available subject to status,
APR 29.8%

NEW CBM 1084ST
WITH TILT & SWIVEL STAND + LEADS
£179.99 WITH ANY COMPUTER

COMING SOON! CD AMIGA CONSOLE

FIRST SHIPMENT AVAILABLE AUGUST
NEW 1940+1942 AGA MONITORS
1940 - dual sync, 14", 0.39mm dot pitch (approx 8833/1084 equivalent) with speakers, for 1200/4000 **£274**
1942 - multisync, 14", 0.28mm dot pitch (approx 1960 equivalent) with speakers, for 1200/4000 **£374**

PHONE HOBBYTE FOR LATEST DETAILS

NEW PRICES AMIGA 4000/40

New AGA Chip Set + blistering 68040 processor, 256,000 colours from 16.6M, scan doubling for flicker free display, 25 MHz, Mouse, Amiga 3.5"/1.76 MB 3.5" drive Plus Cross DOS for transfer of files between Amiga DOS +MS DOS, 2 rear + 2 front 3.5" bays, 1x 5.25" bay, Hard Drive as below, Amiga DOS 3.0 system and utilities, Gold Service Warranty

FULL 68040	ALONE
120MB HD	2 + 4MB £1989
120MB HD	2 + 8MB £2139
160MB HD	2 + 8MB £2219
240MB HD	2 + 8MB £2289

With CBM 1960 multi sync colour monitor inc tilt and swivelADD £349
Per extra 4MB fittedADD £159

AGA GG PACK (GRAPHICS + GAMES) FOR A1200, 4000 ETC.

- Personal Paint AGA - Top reviews, impressive DP IV clone with additional features inc. image processing, paints in any screen mode **69.99**
- Your choice of - Zoal (1200 only) or Sleepwalker or Trolls **34.99**
- 5 'Hot List' games (AGA compatible) individually boxed **174.95**
- Microswitched Joystick **9.99**
- Mouse Mat + Dust Cover **9.98**
- 10 Blank Discs + 80 capacity lockable disc box **16.98**
- Virus Killer **4.99**

TOTAL VALUE **321.87**
WITH AMIGA/CDTV SEPARATELY **109.99**

STARTER PACK

- Microswitched Joystick **9.99**
- 80 cap. lockable disc box PLUS 10 blank discs **16.98**
- 4 great boxed games - See HOT LIST **159.96**
- Phone for current choice OR DPaint III +700 Clip Art Pics/graphics **9.98**
- Mouse Mat and Dust Cover
- 16 Days Free Hotel Accommodation in UK, Ireland or France - you pay only for meals

TOTAL VALUE **196.91**
WITH AMIGA/CDTV SEPARATELY **29.99**

HOW TO USE THIS AD

For the first time ever, you can choose your own Amiga and software combination, and still benefit from the huge savings only available from package deals. Want an A500 with 1500 software? No problem! Like an A1500 without games? It's up to you!

WE WANT TO BEAT ALL PRICES! CALL US!!

AMIGA 1200

FREE SLEEP WALKER + £10 DONATION TO COMIC RELIEF (WHILE STOCKS LAST)

1200 2MB SD	369	1200 2MB +80MB HD	*575	**595
1200 2MB +20MB HD	*495	1200 2MB +120MB HD	*639	**675
1200 2MB +60MB HD	*535	1200 2MB +207MB HD	*POA	**895

SEE NEW AGA GG PACK BELOW
*1200 SD fitted with top quality 3rd party drives, install disc + full 12 months return to base warranty with FREE collection.

****CBM APPROVED HARD DRIVES**
1200s with hard drives marked ** include CBM approved drives fitted by CBM approved engineers, full legal installation/utility disc and documentation and come with CBM on-site warranty service. Extra 4MB + clock fitted to aboveADD £180

CDTV

1MB, with Disc Caddy, Welcome CD + tutorial + remote control unit.
ALONE WITH MATCHING DRIVE KEYBOARD, MOUSE + WB 1.3

As above **£249*** **£294****
With Megachip 1MB upgrade plus Super Agnus **£157.99 extra**

* Plus Hutchinsons Encyclopaedia + Lemmings **plus FredFish CD
See below/across for software packs

NEW PRICES

WITH ANY COMPUTER

ZOOL, STRIKER, PINBALL DREAMS & TRANSWRITE OR LEMMINGS, SIMPSONS, CAPTAIN PLANET, DP III & GFA BAS
ADD £19.99

THE HOTTEST LOT PACK

- All as Starter Pack PLUS: **203.90**
- Another 10 GREAT individually packaged games, BETTER THAN THE REST previous RRP's up to 39.99 each, phone to choose from HOT LIST, or leave it to us! Children's games available.
- 80 Prog. Hobbyte PD Greats Pack II - Includes top games like Battlecars, Star Trek, Computer Conflict, Megaball, dozens of arcade classics, board classics and 'shoot-em-ups', DPaint clip art, Utilities, Word Processor, Spreadsheet, Database + Desktop Publisher and the ultimate virus killers - a must for every new Amiga owner! **39.99**

TOTAL VALUE **513.71**
WITH AMIGA SEPARATELY **49.99**
SPECIAL: ALSO 10 extra 'Hot List' games **ADD 25.00**

WWW EXTRA PACK

- WWW games: Silly Putty **25.99**
- Formula 1 Grand Prix Pushover **25.99**
- DPaint III with animation **79.99**
- 700 clip art pics/graphics for DPaint III **9.99**
- 3 disc Home Pack incl. W Processor, Dbase, Spreadsheet **9.99**
- Virus Killer **4.99**

TOTAL VALUE **182.93**
WITH AMIGA/CDTV SEPARATELY **24.99**
49.99

EPIC PACK EXTRA

- Epic Pack: Trivial Pursuit, language Lab, Amiga text **29.99**
- Epic, Rome, Myth **77.97**
- DPaint III with animation **79.99**
- 700 clip art pics/graphics for DPaint III **9.99**
- 3 disc Home Pack incl. W Processor, Dbase, Spreadsheet **9.99**
- Virus Killer **4.99**

TOTAL VALUE **212.92**
* SPECIAL THIS MONTH with Amiga CD/TV **29.99**
WITH AMIGA/CDTV SEPARATELY **14.99**
39.99

NO CREDIT CARD SURCHARGES
No deposit credit available (subject to status), 29.8% APR, written details on application. All major debit cards accepted

PROFESSIONAL FAMILY PACK (1MB REQUIRED)

Cartoon Classics Games: Lemmings OR Elf	25.99
The Simpsons Puzznic	24.99
Captain Planet Toki	25.99
Deluxe Paint III with animation + 700 Clip Art pics	89.99
Gold disc Office - WP + UK 'guess spelling' checker, spreadsheet, database, graphics + desktop publishing	169.99
Edd the Duck	29.99
OR GFA Basic OR Round the Bend	
Virus Killer Disk	4.99
80 Prog. Hobbyte PD Greats Pack - see 'Hottest Lot Pack'	39.99
4 disc DP pack inc. Fonts, Clip Art and Disc Tutor	9.99
Hobbyte Primary (specify) or Secondary Educational Pack	19.99
10 Blank Discs + 80 Capacity lockable disc box	26.98
Mouse Mat + Dust Cover and Joystick	19.97
TOTAL VALUE	488.85
WITH AMIGA/CDTV SEPARATELY	79.99
SEPARATELY	99.99

SPECIAL: Also with Citizen 200 24 PIN Colour Printer and Starter Pack ADD 199.00

NEW RELEASE + BEST BUYS

MICROVITEC CUB-SCAN 1440 MULTISYNC COLOUR MONITOR FOR 4000/1200

14", 0.28 dot pitch, scan horizontal 15-40 kHz, infinitely variable, with tilt + swivel stand, 3 year warranty **£429.99**

SUPRA 80MB HARD DRIVE UNIT FOR A500

Expandable to 8MB **£249.99**

CBM 386 + 486 BRIDGEBOARDS FOR 1500/4000 DOWN IN PRICE

386 Bridgeboard **£199.99**
 486 Bridgeboard **£299.99**
 with HD 144MB 3.5" PC drive **ADD £50.00**

1230/40MHZ/4MB 68882 CO-PRO FOR 1200

..... **£479.99**

TRAMPY'S, THOMAS'S OR NODDY'S PACK 2-8 YEARS

AT LEAST 57 EDUCATIONAL/FUN FILLED GAMES!

MAX VALUE/RRP

Thomas the Tank Engine's Fun with Words - 6 separate easy to use learning programmes with animation and sound.	29.99
OR Noddy's Playtime (to 7 years) - 8 magical learning games at 3 levels, PLUS Junior Art package inc. Colouring, electronic 'Fuzzy Fel', FREE Toy Town map, Keyboard overlay and wobbler.	
The Shoe People - 6 colourful and entertaining games featuring Trampy and friends to encourage early number reading and pre-reading skills. With Shoe People music	9.99
OR Fun School 2 (for 3-9 years - specify age)	
Fun School 3 or 4 - the "Fun School" suite have won just about every award going. 5 or 6 wonderful animated games.	24.99
OR Picture Book: 4 colourful and amusing games from ex 'Fun School' design manager will delight young children	
Photon Paint II + 700 Clip Art pics inc. children, Fairytales + Legend characters, Sport, Cartoons, etc.	89.99
Hobbyte Primary Educational PD Pack, containing 10 fun while you learn games	19.99
Hobbyte 30 Easy Children's Games Pack	19.99
10 Blank Discs, Joystick, Mouse Mat	26.96
TOTAL VALUE	221.90
WITH AMIGA/CDTV SEPARATELY	59.99
SEPARATELY	79.99

SPECIAL: Each extra title from first selection add just 18.99



+ SCHOOL PACK

Zool - Number 1 Charbuster	25.99
Striker - 94% CU Amiga	25.99
Pinball Dreams - 94% AUI	25.99
Transwrite UK WP + Spellchecker	49.99
ADI French, Maths or English (11-15, specify age)	
ADI the lovable extra terrestrial gifted teacher, guides you through National Curriculum. Ideally complements school work. From the award winning Fun School team	25.99
OR ADI Junior (under 5's)	
OR 6 HOT LIST Games	209.94
Hobbyte 80 Programme PD Greats Pack - 'See Hottest Lot'	39.99
Hobbyte Secondary Educational Pack	19.99
Microswitched quality joystick	9.99
TOTAL VALUE	407.87
WITH AMIGA/CDTV SEPARATELY	49.99
SEPARATELY	69.99

THE HOT LIST

GREAT INDIVIDUALLY packaged games, BETTER THAN THE REST (previous RRP's up to 39.99 each)

CURRENT TITLES VARY - INCLUDES:

Paperboy II	Hunt for Red October
Colossus Chess	Blinky's Scary School (under 12)
Challenge Golf	Battleships
Neighbours	Licence to Kill - Bond Game
Frankenstein	Silkworm Helicopter jeep mission 93% CU
Edd the Duck (under 12)	Continental Circus - 8 Int race circuits 92% AA
Spiderman/Capt America	Xenon - C+VG Game of the Month
Thunderbirds	Blade Warrior - A Power, A Format, A Action superb reviews

+ LOTS MORE - AT LEAST 25 TITLES TO CHOOSE FROM!

AMIGA 24 BIT - £BEST!

A Video 24 with TV Paint for 500	588.90
DCV	403.99
GVP IV + VIU-S	989.99
GVP IV + VIU-CT	1279.99
Harlequin 4000 24 bit card	POA
Image Master	105.99
Opal Vision 24 bit board + Opal Paint, Opal Presents, Karate 24 bit s/w	629.99
Video Processor for Opal Vision	POA
Video Suite for Opal Vision	POA
Retina 24 bit graphics card + 1MB + VD Paint	339.00
Retina 24 bit graphics card + 4MB + VD Paint	489.00
V lab 24 bit real time digitiser 1200/600 external	334.99
V lab 24 bit real time digitiser 1200/600 internal	289.99
V Lab 4000/3000 internal SVHS	334.99

FOR SPECIALIST ADVICE PHONE JP ON 0727 856005

HARD DRIVES/ACCELERATORS A1500/2000/3000/4000

GVP HCB/II 40MB	278.99	G Force 030 40MHZ 4MB	684.99
GVP HCB/II 80MB	314.99	G Force 030 50MHZ 4MB	984.99
GVP HCB/II 120MB	358.99	G Force 040 33MHZ 4MB	1284.99
GVP HCB/II 213MB	566.99	Prog Mercury 040 28MHZ (3000)	1349.99
Extra 2MB fitted to any above	62.99	NEW!! SCSI II controller for 4000	139.99
G Force 030 25MHZ 1MB	384.99	Sysquest removable HD 88MB	658.99

EXPANSION

A500 512k Ram Exp+Clock	21.99	NEW!! PC1204 4MB exp-dock	184.99
A500+ 1MB exp	29.99	PC1204 4MB exp + 68881 20MHZ	239.99
A500+ 2MB, exp. to 8MB	149.99	PC1204 4MB exp + 68882 25MHZ	274.99
CBM A600 1MB exp + dock	37.99	PC1204 4MB exp + 68882 50MHZ	244.99
A600/1200 2MB exp (card)	117.99	MBX 1200 4MB+68881 14MHZ	268.49
A600/1200 4MB exp (card)	179.99	MBX 1200 4MB+68882 25MHZ	334.49
CDTV 1MB exp + Super Agnus	157.99	MBX 1200 4MB+68882 50MHZ	409.00
A500 Rom Sharer 1.3	37.95	8MB version MBX boards ADD 89.50	
A500 Rom Sharer 2.04	38.95	NEW!! CBM 2.1 upgrade kit	74.99
A600 Rom Sharer + 1.3	49.95	A2065 Ethernet Card	229.95

Chip fitting and board upgrade available, by our qualified engineers. POA

EMULATION

G Gate 386x5 25MHz	386.99	386 Bridgeboard	199.99
GVP 286 for GVP/II +530	146.99	486 Bridgeboard	299.99
GVP 40/4 for 1500	945.99	AT Once	214.99

GENLOCKS/MODEMS

Rendale 8802 (1200 compati)	139.99	Video Pilot v330	1094.94
Rendale 8802 HMC	159.95	ROG+	131.50
Rendale 8802 SVHS/8860	469.99	GVP G-Lock	289.00
Hama Genlock S290	689.99	Supra 2400 Modem	78.95

DISCS

10 Blank DS/DD discs in box	4.99	50 Blank DS/DD discs	17.99
10 Blank DS/HD discs	6.99	50 Blank DS/HD discs	27.99

PRINTERS

Citizen 120+D	108.99	Citizen S24x col*	296.99
Star LC20	116.99	HP Deskjet 510	319.99
NEW! Citizen 90 mono*	156.49	HP Deskjet 500 col*	439.99
NEW! Citizen 90 colour	169.49	HP Deskjet 550C*	639.99
Star LC 100 9 pin col.	158.69	HP Deskjet Portable*	339.99
Citizen Swift 9*	163.49	HP Paintjet*	639.99
Star LC200 col.	174.99	HP Deskjet 1200C*	1349.99
Star LC 24-20 II	218.49	BJ10x5 Bubblejet port.	219.99
Star LC 24-100 24 pin	173.49	BJ 200	349.99
Star LC 24-200	209.99	BJ 330 A3	469.99
Star LC 24-200 col.	248.49	BJ 300	389.99
Citizen 124D	176.99	Star S148	198.99
Epson LQ 100	189.99	Panasonic KXP 4410	
Epson LQ 570	259.99	Laser 5ppm	494.95
Epson LQ 870	469.99	Star L5 laser	616.95
Epson LQ 1170	569.99	HP Laserjet 4L	619.99
Citizen S200 24"	179.99	Star L5 Sex 5ppm	
Citizen S200 24 col.	194.99	dual bin	729.99
Citizen S240 24 col.	259.99	Sharp JX 9500 9ppm	599.50
Epson Stylus 800	294.90	QMS Ink Jet col A4	4999.95

*Studio driver/Utility (WB 2 & above) highly recommended ADD £39.55

SOFTWARE

GRAPHICS/CAD		Publisher	31.90
Aladin 4D	213.99	Saxon Publisher	177.95
AmigaVision	17.90	Superbase Pro 4	148.99
Art Expression AGA	134.90	Wordsworth AGA	72.90
Art Dept. Pro 2.3A	147.90	Works Platinum	38.99
Brilliance	143.90	MUSIC	
Caligari 24	234.49	AD 10 Studio 16	
Deluxe Paint IV	53.99	Sampler	349.95
Deluxe Paint AGA	64.90	Audio Engineer +2	149.49
Distant Suns	49.49	Audio Master 4	41.49
Essence	39.50	Bars & Pipes 2	239.99
Expert Draw	48.99	Clarity Sampler	104.99
Gallery	39.49	GVP DSS	38.99
Image FX	179.99	Amos 3D	21.49
Imagine v2	109.49	Amos the Creator	30.95
Image Master AGA	119.49	Amos Compiler	19.49
IntroCAD Plus	63.99	Amos Prof.	32.99
Pixel 3D Pro	119.95	Amos Prof. Compiler	24.99
ProDraw 4 AGA	POA	Easy Amos	22.49
ProVista AGA	49.49	CamDo 2	97.50
Real 3D Classic	78.90	Cross Dos v5	29.75
Scala 500 HVT	64.49	Directory Opus 4	47.49
Scala Pro 1.13	173.50	Disk Master II	43.75
Scala MM200	434.99	GB Route +	32.99
Sculpt Anim.4D	198.99	GFA Basic	8.99
Spectra Colour	57.99	Gigamem	89.90
Take 2	36.90	SAS/Latrice C	255.99
TV Paint	544.90	Quarterback	39.49
Vista Pro	49.99	Quarter back Tools	43.99
X CAD 2000	89.50	Quarter back Tools Deluxe	34.95
X CAD 3000	245.99	Xcopy Pro	34.95
VIDEO PROD/TITLING		APPLICATION	
Adorage	59.49	Arena Accounts	82.50
AmigaVision	17.90	Excellence 3	39.99
Broadcast Trailer II	173.90	Final Copy V2	74.99
Deluxe Photolab	51.49	Kind Words III	32.99
Morph+	138.99	Maxiprint v4	34.50
Pro Video Plus	137.99	Mini Office	37.49
Scroller	59.99	Pagestetter 2.2	149.90
TV Show Pro	51.39	Pagesetter 3 AGA	42.49
TV Text Pro	79.50	Pen Pal 1.4	34.50
Video Studio 3	115.95	Pro Finance Man +	29.50
Video Director	123.99	Pro. Page 4 AGA	136.49
		THUNDERBIRDS!	12.99
		Sensible Soccer	1
		Sleepwalker	20.90
		Sleepwalker 2MB	9.99
		Streetfighter II	17.49
		Trivial Pursuit	9.99
		Wing Commander	19.49
		Zool	15.99

ORDERING:

TELESALES NO: 0727 856005 FAX: 0727 834944

Some day despatch for debit or credit card orders placed before 5pm subject to availability. Alternatively send cheque, postal order, bankers draft or official order (PLCs, Education and Government bodies only) to: Dept. AS, Hobbyte Computer Centre, 10 Market Place, St. Albans, Herts AL3 5DG. Please allow 7 working days for cheque clearance. Subject to availability, despatch is normally within 24 hours of receipt of cleared payment. Prices are correct at time of press, however, we are sometimes forced to change them, either up or down. Please contact before ordering. Additional services and different packages may be offered in our showrooms, and prices may vary from Mail Order prices. Personal callers are asked to quote this ad to ensure Mail Order packages are offered.

DELIVERY CHARGES:

Small consumables & software items
 Other items, except lasers
 Offshore and Highlands
 In addition we offer the following express services:
 Saturday deliveries
 Am next day

UK MAINLAND (NOT HIGHLANDS):

Despatched by post, please check charges when ordering
 Next day courier service, £10 per box
 Please quote
 Normal rate plus £15
 Normal rate plus £8

NO DEPOSIT CREDIT FACILITIES

Credit terms at 34.8% APR (variable) can be arranged for purchases over £150, subject to status. Competitive leasing schemes are also available for businesses, including sole traders and partnerships. Just telephone for written details and application form.

NOTE SEE ACROSS

TELE-ORDER (0727) 856005

AMOS Action

We're getting back to basics again this month. This new-fangled AMOS Pro business is all very well, but let's face it, most of us are still using bog-standard AMOS – and damned fine it is, too.

It's about time we took a look at a very powerful aspect of AMOS – the Menu command, which enables you to add Intuition-like pull-down menus to any AMOS screen.

Although AMOS's pull-down menus are very similar to those of Intuition, they're created entirely by AMOS and can be attached to any screen opened under AMOS. In many ways, AMOS's pull-down menus are more powerful than those offered by Intuition. One thing's for sure: adding pull-down menus to an AMOS program is considerably easier than adding pull-down menus to a program through Intuition. You simply define an array containing the menu's elements (the items that you can select within the menu), and then a single command is all that is

Jason Holborn offers a mouth-watering guide to producing attractive Intuition-style menus, then some pointers on how to get your AMOS creations published and make money...

Note: the symbol  in listings means do not type a return – the line is simply too long for our narrow columns

needed to get the menu up and running. Let's start then by taking a look at that array.

AMOS menus are defined by putting strings into an array called **menu\$**, a reserved variable that AMOS always uses to hold menu definitions. Because **menu\$** is a reserved variable, you don't have to dimension it (using the AMOS **Dim** command) like other arrays – this is automatically done for you. Defining the menu array isn't just a case of reading in strings held within data statements and then sticking them into the array using a loop. Because the menu array has a very definite structure, placing a string in the

wrong place within the array will cause it to appear in the wrong place once the menu has been attached.

To create a menu, you must first define its heading by placing a string into **menu\$(1)**. This is the first element within the menu array and the **1** is used as a pointer to that first menu heading. So, for example, placing a string such as "System" into **menu\$(1)** would create a menu with a heading of **System**. Further menus can be created simply by incrementing the value held within the brackets – **menu\$(2)**, **menu\$(3)** and so on. Once the menu headings have been defined, you can then start to put elements into them. This is done by extending the menu

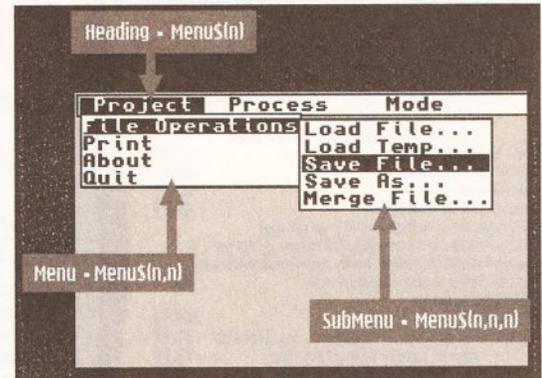
array so that not only is the menu number defined, but the element number too. For example, **menu\$(2,1)** would point to the first menu option under the second menu heading.

Like Intuition, AMOS enables us to attach sub-menus to any of the menu elements that we define. You could, for example, have a menu element called "File Operations" that (when the user moved the mouse pointer over the option) caused a further menu to drop down containing a number of file-orientated operations (load file, save file and merge, for example). This is done by further extending the menu array with a submenu parameter – **menu\$(1,2,3)** would point to the third element of a submenu attached to the second element under the first menu heading. Got it?

Once you've defined your menu, you can set it running simply by issuing the AMOS **Menu On** command. This command doesn't expect any parameters to be passed to it because it assumes that you've placed your menu definitions into the **menu\$()** array. If AMOS manages to find any errors in your menu definition (you've tried to attach a sub-menu to a menu item that doesn't exist, for example), it will refuse to create your pull-down menus and an error message will be produced.

MAKING MENUS WORK

Now that you've created your pull-down menus, all that remains is to make use of them within your program. Unlike some multimedia systems, AMOS doesn't automatically handle the task of performing the functions that you've tied to your menus. For example, if you wanted to jump to the routine that pulls in a data file when the user selects "Load File...", it's up to you



AMOS's powerful menu commands enable you to add impressive-looking Intuition-like pull-down menus to any program, complete with nested sub-menus.

to do all the dirty work. All that AMOS will do is to tell you when a particular menu item has been selected. As with the AMOS Interface language that we covered last month, it's up to you to actually do something once the selection has been made.

AMOS provides us with a function called **Choice** that is used to return the status of your pull-down menus. At its simplest level, the **Choice** function tells you whether a menu item has been selected. All you would have to do is to read the value returned by the **Choice** function using a line such as "If Choice = 1 Then...". If the user hasn't selected a menu option since the last time you checked your menus, the **Choice** function will return a value of 0. If, on the other hand, a menu item has been selected, then a value of 1 will be returned. If this is the case you can then interrogate the **Choice** function further to find out just what menu item was selected.

To do this, the **Choice** function is capable of returning several different values. You can retrieve these values by appending a set of closed brackets containing a single parameter that tells the **Choice** function which aspect of the selection you're interested in. Reading the value returned by **Choice(1)** would tell you under what menu heading the selected item lives and **Choice(2)** would tell you the exact menu item. It's important to check both of these values – just reading **Choice(2)** will give you the

LISTING 1

```

*** AMOS Pull Down Menus Demo ***
Screen Open 0,640,256,8,Hires
Flash Off : Pen 2 : Paper 0 : Cls 0
Menu$(1)=" Amiga Shopper "
Menu$(1,1)="Contents"
Menu$(1,1,1)="AMOS Column"
Menu$(1,1,2)="ARexx Column"
Menu$(1,1,3)="Desktop Video"
Menu$(1,1,4)="Desktop Publishing"
Menu$(1,1,5)="And so much more..."
Menu$(1,2)="Editor"
Menu$(1,2,1)="Cliff Ramshaw"
Menu$(2)=" AMOS "
Menu$(2,1)="AMOS Professional"
Menu$(2,1,1)="AMOS Pro Compiler"
Menu$(2,1,2)="Intuition Extension"
Menu$(2,2)="Easy AMOS"
Menu$(2,3)="AMOS 1.35"
Menu$(2,3,1)="AMOS Compiler"
Menu$(2,3,2)="AMOS 3D"
Menu$(3)=" Quit "
Menu$(3,1)="Yes Please!"
Menu On : Rem *** Turn menus on
Repeat
  If Choice
    Print "MENU = ";Choice(1);
    Print " MENU ITEM = ";Choice(2);
    Print " SUB MENU = ";Choice(3)
  End If
Until Choice(1)=3 and Choice(2)=1
Print "You selected Quit!"
End
    
```


menu item number, but it doesn't tell you which menu heading the item lives under. This doesn't really matter if you create just one menu heading, but life can get very confusing if several are created. (The **Choice(2)** function will return the same value for the same menu items under different menu headings.) In the same way as for menu elements, if you have a sub-menu appended to one of your elements you can use **Choice(3)** to find out which element of the sub-menu was selected.

Anyway, enough of the theory, have a look at Listing 1 for a demo, which you can type in, run and experiment with, that demonstrates AMOS's powerful pull-down menus facility in action.

THE HARD SELL

Making money from your programming skills needn't be just a dream. Jason Holborn gives some handy tips on getting your programs published.

Most of us bought AMOS to launch us on the way to programming fame and, we hoped, a little fortune. While sending the odd listing into *Amiga*



Could your AMOS game make it onto the shelves of WH Smith? The test is, will it make it off the shelves?

Shopper will undoubtedly get you the former, even we won't pretend that you'll make a fortune from getting your listings printed in the magazine.

Quite a few readers have written to me in the past enquiring about the best way to get AMOS programs published commercially. As many AMOS users have discovered, most software houses still hold a very dim view of anything written in BASIC. Even if you were to write the ultimate arcade game, the chances are that most of the software houses would reject it without even viewing it properly as soon as they realised that the game was written in BASIC. Software houses are particularly keen to distance themselves from programs written using so-called "game creators" too, so getting an AMOS program published is no simple feat.

FACING UP TO REALITY

So if you're inspired by this month's cover feature on making money with your Amiga (see page 14), how do

you go about getting an AMOS program published? Well, the first thing is to take a step backwards and ask yourself if the program genuinely is of commercial quality. Better still, get a couple of your friends to take a look at the program for you and take note of any suggestions that they make. If, for example, they say that the graphics are a bit naff or the soundtrack is annoying, then do something about it. The quality of gameplay is vital too – if your friends find the controls frustrating or the screen update too slow, don't go into a sulk and storm out of the room mumbling something along the lines of how they couldn't do any better.

Quite a few "serious" programs have been written in AMOS, but I'm afraid that, even if they are up and beyond the quality of current commercial equivalents, many software houses won't touch AMOS applications. The simple fact of the matter is that serious users like their software to run under Intuition, so until Europress launch the fabled AMOS Professional Intuition extension, commercial applications written in AMOS are definitely out.

The only exception to this rule is educational software – indeed, most educational titles released these days are written in AMOS!

Another good idea is to take a look at the products currently out there in the marketplace. If you've just written a game that has already been done a hundred times before, then it's going to have to offer something pretty dramatic if people are going to shell out their hard earned cash. I'm not just talking about pretty graphics – where non-original games ideas are concerned, we've got to be talking major amounts of playability and addictiveness that will make game players (even those that might already have a game of the same type) buy your version.

One of the areas that lets AMOS games down the most is that of graphic and audio presentation. But



Running your code through the AMOS compiler not only delivers an extra spurt of speed but can also hide your program's origins, making it more marketable.

although you should try to make your game's graphics and soundtrack as attractive as possible, don't worry too much if your game isn't up to the same visual and aural standards as a commercial release. What you must consider is that software houses employ staff specifically for the task of designing game graphics and writing soundtracks. These people spend their entire lives sat in front of either *DPaint* or *SoundTracker*. If a software house decides to market your game, it will probably suggest that one of its graphic artists or musicians provides you with some new graphics or sound.

MAKING YOUR MOVE

Once your game is in a form that is suitable for submission, make a final check for bugs. What you must consider is that the Software Manager (the guy who will check out your program) is regularly sent piles of submissions, all of which he must check through. If your program crashes after little more than a few minutes, he's unlikely to want to wait while it reloads.

Debugging a program before it is submitted is somewhat different to the sort of debugging you'd usually do. Put yourself in the position of

MENU DESIGN MADE EASY

The best way to build up the menu array is to sit down and work out exactly how you want your menus to be structured before committing yourself to code. Say you wanted to define two headings, each of which used sub-menus. Instead of simply sitting down in front of AMOS and coding away, you would save yourself a lot of time if you sketched out the structure of the menus using something like the following (only one menu heading is shown but I'm sure you'll get the general idea).

Once you've got your menu sketched out on paper, it's simple enough to transform it into AMOS source code. The best way to do this is to start from the top and work down, fleshing out the menu array by working out the position of each element according to the table you've drawn. This isn't a difficult exercise if you simply work methodically down your list, but just to illustrate – as if by magic, here's the AMOS menu array definitions required for the above example:

Heading	Menu Element	Sub Menu Element	Rem *** Menu Definitions ***	
Project	File Operations	Load File....	Menu\$(1,1,1) = "Load File...."	
		Load Temp....	Menu\$(1,1,2) = "Load Temp...."	
		Save File....	Menu\$(1,1,3) = "Save File...."	
		Save As....	Menu\$(1,1,4) = "Save As...."	
		Merge File....	Menu\$(1,1,5) = "Merge File...."	
	Print			Menu\$(1,2) = "Print"
		About		Menu\$(1,3) = "About"
	Quit	This Program		Menu\$(1,3,1) = "This Program"
		Current Project		Menu\$(1,3,2) = "Current Project"
				Menu\$(1,4) = "Quit"



Try to avoid using the standard AMOS file requester within your programs – why not use an adaptation of the one published in last month's issue instead?

someone who knows absolutely nothing about computers, let alone your program. Better still, grab someone whom you consider to be totally brain dead (and no, I'm not available for this sort of thing!) and stick them down in front of your program. It's all too easy for someone who is very close to a programming project to miss what would seem to be a blindingly obvious bug to an outsider. Because you already know how to use your program, you're unlikely to start doing things with the program that you shouldn't – striking the wrong key, for instance.

Documentation is also another important factor to consider. Although your game may seem logical enough to you, the Software Manager who will be testing your program doesn't want to have to work out how to play the game for

himself. Don't go totally overboard here – the Software Manager doesn't want to know why a lone spaceship from the outer galaxies is attacking a race of green slimy space pirates.

And don't write too much – if the Software Manager has to wade through hundreds of pages of documentation

just to find out how to load your program, I can guarantee you that your game won't even get near an Amiga disk drive! Just a page or two is more than enough and it should contain the following items:

- Program Title** – the name of your program
- Machine** – what type of machine it runs on. Don't write down every type of Amiga under the sun (A500, A600, A600HD etc) – just write "Amiga". And then make sure it *does* run on all the common Amigas.
- Memory** – the minimum amount of memory required to run the program.
- Description** – all the Software Manager needs is a very brief description of the game. Include such facts as the game type (shoot-'em-up, 3D dungeon exploration game or whatever), a description of how the game is played and the structure of the game (how many

levels it has, any extra power-ups the player can collect, that sort of thing).
Controls – what controls does the game use? If the game is keyboard-controlled, give a full list of all the keys, logically laid out.
Loading Instructions – always make your game auto-booting so that the Software Manager can simply turn on his Amiga, insert the game disk and the game will load. If any setting up is required, document it concisely but in full detail.

TAKE SOME PROTECTION

With all this done, you're almost ready to send your game off. Before you do so, however, protect yourself by posting off a copy of the game to yourself, and when it arrives *do not open it*. The postmark can be used to prove when the game was written and you should therefore place it in the hands of either a solicitor or (cheaper still) take it along to your bank and ask them to hold on to it. Either way, you'll be asked to pay a retaining fee but this is well worth paying if – in the unlikely event you are ripped off – you have to prove that the game (or, in the case of original games, the game idea) was yours. Always keep copies of all letters that you send to a software house and, when you finally do send off your game, use recorded delivery.

So how do you get your game noticed? Well, one of the most common methods used in the music industry is to send in a tape that is

PRO UPDATED (AGAIN!)



After the news that Europress had updated AMOS Professional to version 1.11, I've recently heard that yet another update has been released to take it up to version 1.12. According to my sources, version 1.11 of AMOS Pro locked up on some systems, so Europress had to hurriedly get AMOS Pro 1.12 out on to the PD circuit. As always, the latest updater disks can be purchased from all good PD libraries.

brightly coloured. This works equally well in the computer industry too. Most people send in boring blue or black disks, so sending in a disk that is brightly coloured (red, green and yellow disks are available) will make yours stand out from the rest.

Finally, you need to establish what software houses would be best suited to market your particular game. If, for example, you've written an arcade game, there's little point in trying to sell your game to a company that specialises in strategy games. Always go for a software house that has a proven track record in marketing the same type of game as the one that you have written. Address your game to the "Software Manager" and then sit back and wait. Don't keep hassling a software house if you haven't received a reply from them within a month – because of the large number of disks that they receive, they're unlikely to find time to look at your disk within the first couple of weeks.

Feel free to send your game to several publishers, but don't tell them that other rival publishers have also received a copy. If several companies express an interest, then you can tell them about their rivals. If they are genuinely interested in your game, they'll be happy to compete for it. Don't push your luck though – as they say, a bird in the hand is worth more than two in the bush. **AS**

NEXT MONTH

We'll be starting work on a major applications program – a paint package. With the supreme control AMOS offers you over the Amiga's graphics, it's an excellent language to use for such a task. Next issue sees the start of a step-by-step guide to creating a fully-working package to rival the mighty *Deluxe Paint*.

AMOS IN DISGUISE

If you're still totally convinced that your game is the best thing since sliced bread, the next thing that you absolutely must do is to disguise the fact that it was written in AMOS. We're all proud to be AMOS coders, sure, but software houses don't give a hoot about such banner-waving, so save it for your fellow AMOS coders. The first thing you should do is never (and I repeat *never*) send your game in as nothing more than just source code and expect the software house to own a copy of AMOS.

Before you even think about submitting a game, you should always compile it. Even if you don't own the AMOS Compiler, hold on to your game until you've saved up enough cash to buy a copy. Not only will your game be far more professional (it will run from any disk without the need for a run-time system), but it will probably benefit from the extra spurt of speed. Here's a couple of extra tips worth considering.

- Although Europress would like you

to advertise the fact that you used AMOS to produce your game, you're not bound to do so by any legal obligation. Europress did originally insist that the AMOS logo was included on the title screens of all AMOS-produced software, but after realising the difficulties that AMOS users were encountering when trying to sell software, they modified these obligations a bit.

All you have to do is to inform Europress (preferably in writing – mark your letters for the attention of Chris Payne) that you've written an AMOS game that will be sold commercially. (Note that this letter should only be sent after your game has been accepted!) Chris and the rest of the Europress marketing team will keep this fact a secret for two months after your game has been released. After the two months have expired though, they'll have the right to advertise the fact as much as they like.

Don't worry about the software house getting miffed – if they've made bags of money out of your

game, they'll be too busy counting money to worry! If the game is a flop though, chances are that Chris won't say a thing anyway.

- It may be very handy for your own programs, but never use the AMOS file requester within your game – it's a dead giveaway. Have a look at *Amiga Shopper* 25–27 for details on how to write your own in AMOS Pro. (You'll find back issues information on page 116).
- Another way of giving the game away (if you'll pardon the pun) is to stick with the standard AMOS mouse pointer. To turn it into something less distinctive, simply load the file **mouse.abk** (you'll find it in your AMOS System folder) into the AMOS Sprite Editor and edit its shape.
- Use permanent memory banks as much as possible. There's nothing naffer than having all your graphics and sounds held on disk as separate files. AMOS insists that pictures are stored in standard IFF format, so any Tom, Dick or Harry will be able to load your pictures.

EMPLANT

Electronic Micro Processor Level Amiga Native Task

Amazing MOPEM deal!
US Robotics Sportster
Fax / Modem V.32 bis 14400
Fully BAST approved!
£294.95!!

THIS REVOLUTIONARY BOARD IS NOW AVAILABLE AND IS RECEIVING
EXCELLENT PRESS. JUST LOOK AT THE FEATURES!

- ☆ Multiple emulations from the one board (Reduces cost and saves on Zorro slots!).
- ☆ Currently shipping with the most sophisticated MAC emulation available.
- ☆ Mac emulation boasts full colour (16 standard, 256 AGA, 1.6 Million with RETINA, with other graphics card support to follow) and it multi-tasks!
- ☆ Supports Hard Drives (via on-board SCSI or AmigaDOS partitions), MAC 800K (via SYBIL), MAC/IBM 1.44Mb, IBM 720K, EMLANT and AMAX formats.
- ☆ Support for AppleTalk / Serial ports, Printers, Modems, Midi etc.
- ☆ Supports SyQuest, Any AmigaDOS device (DH0:, RAD:, VDO: etc.), Scanners etc.
- ☆ Emulation speed is comparable to the real machine and compatibility is excellent.
- ☆ The IBM 386/486 emulation is under development, with Atari ST/Falcon, C64/128, SNES/SEGA (among others) all planned in the future.
- ☆ Currently supports any Zorro bus Amiga (A500/A1000 via suitable Zorro bus adapter such as Slingshot, with A600/1200 PCMCIA version to follow).
- ☆ Requires 68020/30/40 with 4Mb RAM recommended. (The MAC emulation requires 256K MacII/x/c/SE30 ROMs).
- ☆ The EMLANT can also provide 2Mb battery-backed static RAM!
- ☆ Additional features being added all the time. We provide full UK support and free Mac upgrades. A UK support BBS is imminent.

EMPLANT DELUXE - £349.95
(Includes AppleTalk/Serial ports
and SCSI Interface)
SYBIL HARDWARE - £59.95

**CHECK OUT THE
REVIEW IN THIS ISSUE!**
NEW SOFTWARE UPDATES
RELEASED FREQUENTLY. THE
LATEST WILL BE SENT WITH YOUR
ORDER WITH OTHERS TO
FOLLOW

AMIGAS

Superb prices on the complete range of top end Amiga computers. We believe these represent the lowest priced performance Amiga's to be found!

A4000/030 25MHz, 4Mb RAM, 80Mb Hard Drive	ONLY 914.95
A4000/030 25MHz, 4Mb RAM, 120Mb Hard Drive	ONLY 999.95
A4000/040 25MHz, 6Mb RAM, 120Mb Hard Drive	ONLY 1059.95
A1200 14MHz, 2Mb RAM, AGA CHIPSET.	ONLY 374.95
A1200+85 14MHz, 2Mb RAM, 85Mb Hard Drive With warranty intact!	ONLY 584.95

RETINA

This amazing little board offers 24-bit graphics and even has a free 24-bit paint package! Supports many monitors for superb crisp displays. EMLANT now supports RETINA for a 16.7 million colour Macintosh!
RETINA (1Mb VRAM) £334.95
RETINA (2Mb VRAM) £384.95
RETINA (4Mb VRAM) £459.95
Less £10.00 if bought with any EMLANT board.

NEW AMIGA MONITORS

Two brand new multi-scan monitors from Commodore for the new range of Amiga's. Both have tilt/swivel base, stereo speakers and can display all the new Amiga screen modes.

1940 (With .39 dot pitch) £289.95
1942 (With .28 dot pitch) £379.95
ORDERS TAKEN NOW!

HIGH DENSITY DRIVES

You no longer need an A4000 to use high density floppies. ANY Amiga with WB 2.04 or higher can use these units. HiDex floppy drives feature CBM's approved high density mechanisms and a full 1 year warranty. They perform as 880K drives and support all A4000 compatible applications. They come in a sturdy, complimentary coloured metal case. Available NOW!

EXTERNAL MODEL £124.95
INTERNAL MODEL £104.95
Please state 2000/3000 for internal.

HOURS:
MON-FRI 9.30 to 5.00
SAT 9.30 to 12.30



ORDER / INFORMATION LINE CALL
(0908) 220196



24 HOURS FAX
ORDER / QUERY LINE
(0908) 220196

NEW SHOP NOW OPEN
at
295 Ditchling Road
BRIGHTON

BCS SUMMER OFFERS

NEW SHOP NOW OPEN
at
295 Ditchling Road
BRIGHTON

★ OFFER 1 ★

Philips CM8833 Mk II + on-site warranty + Lotus Turbo Game + lead
Only £225.99

★ OFFER 2 ★

NEW A1200+ 80Mb Hard Drive
inc. 1 year on-site maintenance
£585.99

★ OFFER 3 ★

A1200 Comic Relief Pack
£364.99

★ OFFER 4 ★

NEW AMIGA 1200
68020 Processor, 14.19 MHz, 2MB Chip RAM, 16 Million Colours, AA Chip Set
£359.99

DISKS! DISKS! DISKS!

100% certified error free
PLUS FREE COLOUR CODED LABELS

50 3.5" DS/DD	£22.99
100 3.5" DS/DD	£36.99
150 3.5" DS/DD	£55.99
300 3.5" DS/DD	£69.99
300 3.5" DS/DD	£104.99
400 3.5" DS/DD	£139.99
500 3.5" DS/DD	£174.99
1000 3.5" DS/DD	£349.99

All prices include VAT/free labels
REMEMBER, THESE PRICES INCLUDE FREE DELIVERY
PLEASE PHONE FOR LATEST PRICES DUE TO POSSIBLE INTRODUCTION OF EC TARIFFS ON DISKS

DISKS + 100 CAP LOCKABLE BOXES

100% CERTIFIED ERROR FREE
PLUS FREE COLOUR CODED LABELS

50 3.5" DS/DD + 100 cap box	£25.99
100 3.5" DS/DD + 100 cap box	£39.99
150 3.5" DS/DD + 100 cap box	£58.99
300 3.5" DS/DD + 2 x 100 cap boxes	£75.99
300 3.5" DS/DD + 3 x 100 cap boxes	£110.99
400 3.5" DS/DD + 4 x 100 cap boxes	£147.99
500 3.5" DS/DD + 5 x 100 cap boxes	£184.99
1000 3.5" DS/DD + 10 x 100 cap boxes	£369.99

All prices include VAT/free labels
REMEMBER, THESE PRICES INCLUDE FREE DELIVERY
PLEASE PHONE FOR LATEST PRICES DUE TO POSSIBLE INTRODUCTION OF EC TARIFFS ON DISKS

DISKS + 80 CAP BANX BOXES

100% CERTIFIED ERROR FREE
FREE COLOUR CODED LABELS

50 3.5" DS/DD + 80 Cap Banx Box	£32.99
100 3.5" DS/DD + 80 Cap Banx Box	£45.99
150 3.5" DS/DD + 2 x 80 Cap Banx Boxes	£74.99
300 3.5" DS/DD + 2 x 80 Cap Banx Boxes	£89.99
400 3.5" DS/DD + 4 x 80 Cap Banx Boxes	£145.49
500 3.5" DS/DD + 5 x 80 Cap Banx Boxes	£187.99
1000 3.5" DS/DD + 10 x 80 Cap Banx Boxes	£375.99

All prices include VAT/free labels & free delivery
PLEASE PHONE FOR LATEST PRICES DUE TO POSSIBLE INTRODUCTION OF EC TARIFFS ON DISKS

5.25" DS/DD Disks21p each
5.25" DS/HD Disks.....39p each

3.5" DS/DD Disks

60p each
100 3.5" DS/HD ..£61.00 INC. P&P

150 Cap 3.5" Posso Box£16.50
70 Cap 5.25" Posso£16.50
60 Cap 3.5" Stackable Box£10.00

3.5" 10 Cap boxes£0.85 each
3.5" 40 Cap boxes£4.10 each
3.5" 100 Cap boxes£4.50 each
5.25" 10 Cap boxes£1.10 each
5.25" 50 Cap boxes£5.10 each
5.25" 100 Cap boxes£5.90 each

PRINTER RIBBONS

PRINTER	BLACK	COLOUR	
	BRANDED	COMP BRANDED	
Citizen 120D	£3.40	£2.70	N/A
Citizen Swift 9	£3.40	£2.70	£15.30
Citizen Swift 24/24E/294	£4.70	£2.70	£15.30
Panasonic 1124	£8.50	£3.58	N/A
Star LC-10	£4.47	£3.06	£6.70
Star LC-20	£4.47	£3.06	N/A
Star LC300	£5.11	£4.70	£19.30
Star LC24 10/15	£5.58	£3.53	N/A
Star LC24-200	£5.58	£3.53	£13.25

Call for prices on any ribbon

ACCESSORIES/JOYSTICKS

1000 COLOURED LABELS	£8
1000 TRACTOR LABELS (WHITE)	£10
MOUSE MAT	£2.75
MOUSE HOLDER	£2.50
14" MONITOR STAND	£10
PRINTER STAND	£6
3.5" CLEANING KIT	£2.75
PRINTER RIBBONS	£CALL
PARALLEL LEAD	£8
ZIPSTICK	£11.50
QS PYTHON IIIIM	£9.50
CHEETAH 125+	£8

Amiga 600 Pack
£197.99

A500 PLUS CARTOON CLASSIC PACK
£191.99

ORDER HOTLINE:

0273 506269 / 0831 279084

All prices include VAT. Add £4 delivery unless stated.
Add £10 next day. Cheques will be held for clearance.

Call or send cheques / postal orders to:
BCS Ltd., 295 Ditchling Road, Brighton, East Sussex BN1 6JH

All offers subject to availability. E&OE. Due to shortages of 3" DSDD disks, prices may change without notice. Due to currency fluctuation, all prices may change without notice.




INKJET CARTRIDGES & REFILLS

HP Deskjet Black Ink Cartridge	£17.50
HP Deskjet Black Dual Capacity Ink Cartridge	£27.47
HP Deskjet 500C Colour Ink Cartridge	£29.37
Canon BJ10e/ex Black Ink Cartridge	£16.99
Black Twin Refill Kit	£14.98
Colour Twin Refill Kit (3 cols)	£29.85
500C Colour Refill Kit	£14.98
Amiga Colour Separation Software	£39.95

DUST COVERS

A500	£3.50
A600	£3.50
STAR LC200	£3.50
STAR LC-24 200	£3.50
CITIZEN 9	£3.50
CITIZEN 24	£3.50
PHILIPS MKI/II	£3.50
ATARI	£3.50



Unsure of your rights when you go Amiga Shopping? Want to know how to protect yourself? Alex Soboslay reviews the law with help from Wilf Rees, Andrew Charlton and the British Standards Institute, no less.

Amiga Advocate

Where's the kitemark, we wanted to know. In *Amiga Shopper 25* we mentioned that the American National Standards Institute (ANSI) had set a standard for the C programming language which most C compilers in the world now adhere to. We said that the British Standards Institute hadn't yet

worked out a standard for C. In fact, the BSI have developed a test suite for C compilers.

The Plum Hall C test suite tests every "shall" and "shall not" constraint and every syntax rule. It consists of 22,000 lines of C code, plus over a million bytes of script-generated C to provide a comprehensive test for any compiler. To help C developers with portability

problems, BSI offer a model C compiler which verifies source code against the C standard and includes run-time checking, warnings where code may cause portability problems, and a system of error messages that refer you to the appropriate part of the standard. In addition to Prolog and other test suites, BSI Quality Assurance also have a Pascal validation suite (developed by NPL)

which has been in use for ten years and is the internationally recognised test for checking conformity to the ISO standard for Pascal. BSI's CERTware logo is displayed on validated products as an endorsement of conformance claims.

This is all part of BSI's push to promote standards in the whole Information Technology (IT) field. ISO 9000 is the international standard for software systems "quality management" and IT generally, and it is designed to assure customers of a defined level of quality and performance from both a company's hardware and its systems setups. Registration to this standard through BSI Quality Assurance is more and more being specified as a mandatory requirement for companies tendering for finance and central government contracts. Large companies in industry too are starting to demand registration to ISO 9000 as a guarantee of the quality management of companies they deal with. BSI QA has registered manufacturing, software development, consultancy and other companies, including names such as Digital, IBM and ICL, as well as the in-house computing operations of such familiar names as British Steel Central Management Services and British Telecom. IBM (UK) Ltd has full company-wide registration to ISO 9000 - which means that all functions within the business, from caterers to the chief

YOUR QUESTIONS ANSWERED

SECOND OPINION

In *Amiga Shopper 26* we published a query from Mr Raphuit, who had bought a second-hand Amiga for £150 from a second-hand shop. When he got the Amiga home, it worked for about four hours before it began crashing repeatedly and then stopped working altogether. When he took the machine back to the shop, they drew his attention to a sign saying "Goods bought as seen" and claimed that they accepted no responsibility, adding that he must have mistreated the machine himself.

Our legal expert's advice was equivocal. On the one hand, the Sale of Goods Act specifies that all goods sold must be "of merchantable quality" and "fit for the purpose" for which they are sold, and the Unfair Contract Terms Act adds that a seller cannot exclude or vary these requirements by any such sign. On the other hand, our legal expert said, an arbitrator may feel that because the Amiga was working when it left the

shop, it was in a condition good enough to be described as "merchantable", considering its price; and what's more, if the defects were such as Mr Raphuit could or should have noticed before he bought the machine (especially if the "bought as seen" sign was in plain view and he knew that those were the conditions under which he was buying), the arbitrator may conclude that he accepted the machine in that condition, with all its defects. The decision, we concluded, might go either way.

Kevin Walsh, a solicitor from Strathclyde, writes to disagree. "On the basis of all the facts narrated," he says, "Mr Raphuit would have a cast-iron case against the trader for a full refund, since a notice such as 'Goods bought as seen' has little significance in law, unless referring to obvious damage, such as a damaged casing for instance.

"Cases upon this point are numerous, and courts are eager to imply durability into consumer sales.

Take as an example a man who purchased an eight-year-old Jaguar for £390. Three weeks later it broke down. In court, the buyer was successful in establishing that the car was not fit for its purpose at the time of sale. From this you can extrapolate that a £150 computer will be expected to last for longer than four hours. Mr Raphuit should contact the Trading Standards department in whose area the shop lies, and they will probably persuade the shop to issue a refund. Failing that, he should see a solicitor as soon as possible."

GONE FOR BROKE

A number of readers have written following the collapse of Future World Computers Ltd, also trading as Dynamite Computers. (We reported on this back in *Amiga Shopper 24*.) Many of Future World's customers had sent money for orders that had not been delivered at the time that the company went into liquidation, and they're now wondering if there is

anything they can do to get their money back.

Unfortunately, when a company goes bust, customers are generally classified simply as "unsecured creditors". This means that they take their place in the queue, behind the tax man, the VAT inspectors, and "secured creditors" (which usually means bodies like banks and building societies that lend money in return for first claim on certain property, like a mortgage on a house - if you don't keep up the payments on the mortgage, the building society get the house and can sell it to get their money back, no matter who else might be after you for money). Unsecured creditors also include everybody the company owed money to, whether for stock the company had bought or for less material things like advertising. (Future Publishing, publishers of *Amiga Shopper*, were also owed a substantial amount by Future World, but they're in exactly the same boat as customers with outstanding orders.) If a company could afford to pay all its debts, it wouldn't be going bust in the first place, so even if all of its assets and stock are sold off,

exec, have been assessed against the standard.

BSI QA runs a complementary accreditation scheme called TickIT especially for software developers. Software houses, consultancies and large IT organisations have signed up, including Admiral plc (developers of software for Nationwide Building Society) and Andersen Consulting.

What about applications programs? BSI has developed a series of Kitemark schemes for software, laying down product specifications developed in conjunction with developers, representative industry organisations and user groups. A software Kitemark will guarantee buyers that any package meets a standard level of functionality and is stable and well-tested, and also provide suppliers with a guide to the minimum level of functionality their product should meet. The first of these Kitemarks covers accounting software and requires suppliers to:

- operate a quality system to ISO 9001;
- conform to relevant product approval specifications; and
- document the software in accordance with established standards.

What's more, suppliers must agree to devise tests for all user-reported bugs and ensure that new versions of the software have eliminated these before being released, and

they must not release new versions bearing the Kitemark until all outstanding faults have been resolved.

The first Kitemark licence for accounting software is likely to be awarded this year, and BSI are working on extending the scheme to payroll packages, electronic data interchange, data security and open systems products. There are plans to begin work on Kitemark schemes for applications software, but these are still a little way off in the future. So when you buy some new software you can't quite yet have a guarantee of exactly how it will perform – but at least you can be reasonably confident that BT's computer systems are up to scratch.

• Thanks to BSI Quality Assurance (☎ 0908 220908) for their information.

ON THE RECORD

In previous instalments of *Amiga Advocate*, we have mentioned that even if you take action in the County Court under its small claims procedure (as detailed in *Amiga Shopper* 25) and win your case in court, that may not be the end of the story – you might still have to get the losing party (who is now known as a "judgment debtor") to pay up. If you are able to get a judgment but are having a spot of bother getting your cash, then a point always worth making to your debtor is that County

Court judgments are now automatically registered (in the Register of County Court Judgments, as it happens). So what? Well, if the debt is paid within 28 days of judgment, then the registration is deleted, but if it is unpaid after that time it will remain on the register for six years after payment – it will be marked "satisfied" when finally paid, but not removed, so it sits there as a matter of public record. These days, credit checks carried out by potential suppliers will show that the debtor is a bad payer, and it may be that his creditworthiness will be adversely affected. In fact, if your debtor is an individual, it may have more serious ramifications: it could stop an individual opening a bank account, getting a mortgage, buying a car or

getting a credit agreement.

Be wary, though, of harassing someone who owes you money, even if it's a "judgment debt". It is a criminal offence to do so, whether it is by threatening violence or just publicity or criminal proceedings, or by causing distress, alarm or humiliation to the debtor or the debtor's family. In one case, a newsagent who was owed money parked his van outside the debtor's home with a sign on the side saying "Debt Collector" – a great joke, you may think, but the courts did not agree. The newsagent was charged and had to pay a fine of £2,000 – more than the debt he was owed! It is always safer to leave it to the court to enforce its judgment and collect the money for you. **AS**

USEFUL CONTACTS

Check the telephone book for how to contact your nearest:

- Citizen's Advice Bureau
- Trading Standards Office (look under your local council)
- Office of Fair Trading
- County Court (ask about the "small claims procedure").

Please note: if you are involved in a dispute of any kind, always try to resolve the matter with the dealer

or supplier first in an amicable way. If that doesn't work, seek independent advice from the contacts above or from a solicitor. *Amiga Advocate* is intended only as a guide to the law in England and Wales, and you should not rely solely on anything said here. We cannot give direct advice on individual cases, act as arbitrators in any dispute, or reply personally to any correspondence.

it's very unlikely that there will be enough money to pay everybody in full. More likely, all the unsecured creditors will get only a fraction of the money they're owed.

So, not much consolation if you'd sent money to Future World. But what can you do to protect yourself when buying by mail?

1 Trusts. The general rule that customers are unsecured creditors doesn't apply if the money involved is held "in trust" by the trader. This can arise if the trader holds all deposits in a separate bank account, which a court might regard as a trust account, though this is not very common. It can also arise if you specify when you send a payment that the money is to be held in trust until the order is completed. If you can prove this – say, if you can get the cheque returned by the trader's bank and show you had written this on the back – then you are entitled to your money back in full. However, this is true only if the trader still has the money at the date of liquidation (or bankruptcy if the trader is an individual). The money legally *should not* have been spent, but if it is gone you're no better off than before, so even this is not likely to help here.

2 COD. You could enquire before you order whether you can buy Cash-on-Delivery. Many traders won't even consider this because they have to wait (up to 28 days) for their money after sending the goods (rather than the other way around!), and you will almost certainly have to pay the fee yourself, but that's only £2 on top of the invoice cost and at least you don't have to pay until the goods actually arrive. Note that Royal Mail's Parcelforce offers the facility only up to a maximum invoice value of £500.

3 Check first. You should do whatever you can to check that the trader is reputable. Ask among your friends, and check back issues to make sure that the trader's adverts have been running for some time and without unexplained absences – the trader may have been on the publisher's "Stop list" for not paying its advertising bills. Ring up the trader first to confirm that the goods you want are in stock, what their refunds and returns policy is, and how quickly they can deliver – assurances made to you over the phone may be an enforceable part of the contract. Personal recommendations from people you trust are always more reliable than

just taking a punt. However, even reputable companies can go bust, so there is no absolute guarantee.

4 Protection schemes. Some publishers put money into funds which reimburse customers if mail order companies go bust, but these have only a set amount of money each year, and once it's gone, that's it. If more than one company goes under, or a big one like Future World folds owing a large amount, you won't be covered anyway.

5 Plastic protects. The very best protection you can get is to pay by credit card. Under the Consumer Credit Act 1974, if the goods you buy cost over £100 and if you pay any part of the price by credit card, then the credit card company are liable along with the seller for any breach of contract. If the goods don't turn up or even if they just don't work, you can claim against the seller or the credit card company or both. You can't get your money back twice, of course, but you have a better chance of getting a satisfactory settlement, especially if the seller has gone bust. Even if it hasn't, credit card companies often have their own insurance to cover claims like these (sometimes even for transactions

where the amount is less than £100 – but don't rely on this), or they might take up the matter with the seller on your behalf.

A couple of things to remember. It doesn't matter if you pay only *part* of the price by credit card, so long as the total price is over £100 (and, incidentally, under £30,000). Also, it must be a *credit* card, like Access or Visa, not a card you have to pay off in full when the statement comes and *not* a "debit" card like a Switch or Delta card (one you can only use if you actually have enough in the bank to cover the amount). The law also says the sale must be a "commercial" agreement, but if you're buying goods from a trader there's no problem here.

Credit card companies may not tell you all this – understandably enough, they don't want to invite an avalanche of claims – but it applies to all credit sales. Plastic protects!

- If you paid for undelivered goods from Future World Computers (or Dynamite Computers) and have not yet contacted the administrators, do so now, explaining your position in full. The administrators are: Pannell Kerr Forster, 159 Charles Street, Leicester LE1 1LD, ☎ 0533 856611.

Reader Ads

...or your chance to reach 50,000 fellow Amiga owners for only a fiver.

FOR SALE

A1200 6Mb, 60Mb HD, FPU, clock, Philips monitor, 24-pin printer, genlock, digitizer, disk drive, loads of magazines, approx. 1000 disks. £1,500
 ☛ Mike 0325 316009

Amiga 500 (boxed). 1 Mb, PSU, CM 8833 colour monitor, external second drive. Two joysticks. Mouse. Lots of software and games. £300 or best offer. ☛ Crawley 0293 886725

Amiga 2000, Wbench 2.04, 3Mb RAM, Philips 8833 MkII monitor, 42Mb HD, 2 floppy drives. Star LCIOC printer. Loads of games, mags, utilities. £500 ONO. ☛ Paul 0816712643

GVP A530 120Mb hard drive, 68030 40MHz, 1Mb 32-bit RAM, 6 months old, inc software. A bargain at £600 OVNO. ☛ Arthur 061 427 3626 after 6 pm. GVP PC286 emulator £100.

Amiga 1500 4Mb RAM, GVP 030 card, flicker fixer, £600 ONO. ☛ Andrew 0380 850553 after 7pm.

Amiga A1200 20Mb hard disk. Brand new, unused. Free joystick. Genuine reason for sale. Only £400 Some software

available. Could deliver West Yorks. Too good to miss!
 ☛ 0532 866179

A500 1.3, Mb Chip RAM, boxed, as new £200, Cumana disk drive £30. *Vidi Amiga 12* digitiser, brand new £60. Games and software, call for titles available. ☛ 0844 353257

GVP-HD 80Mb £300, Philips 8833-Mk II monitor £150. Star XB24-10+ colour and *Flexidump* £250. *AFormat* lss1-44 + disks £60. *AShopper* lss1-24 + disks £25. *AComp'ing* lss14-58 + disks £60. Offers considered. ☛ Paul 071 7005549 (evenings)

Accelerator speed up with this SSL 68020 board fitted with 1Mb 32-bit RAM, suitable for A500/500+. £130. ☛ 0536 813322

Microbotics M1200XA 40MHz accelerator with 40MHz maths coprocessor. Brand new condition, under 11 months warranty, cost £430, sell for £300. Expandable upto 128Mb 32-bit Fast RAM. ☛ David 071 328 5249

Amiga 600 (2Mb) inc Trojan light phazer, Easy Amos, mags, disks and joystick, as new, £275. Philips 8833 MkII colour monitor inc cables, as new, £150. ☛ Paul 0954 31045

Videotape streamer: save hundreds, non-protected (ie XCopy DOScopy) floppies, hard drive files to video (error free), £45. 68010 ceramic CPU £15. Apex copier hardware £19.50. A Barr, 16 Ogilvie Road, Stirling, FK8 2HJ

Amiga 500 WB 1.3, Chip RAM, £100. GVP 52Mb HD with 8Mb Fast RAM and PC 286 emulator, £390. CBM 1084 monitor £100. Roctec floppy £40. All for £600. ☛ Sean 0243 820068

A1200, only few months old, with LC 10 printer, games, disks, joystick etc, worth £600, Selling due to emigration, still under warranty, £450. ☛ 0822 854148 after 7pm

A500 accessories. Official 2.1 enhancer kit with 2.04 ROM £60. 4Mb RAM expansion £150. Keyboard ROM sharer £15. All one month old. Rombo Vidi-Amiga splitter, powerpack £40. ☛ 0573 223242

A500, 1Mb RAM, with GVP 60Mb with 4Mb RAM, all leads, dustcover, joystick, *Simpsons* game £500. ☛ 081 950 2716 evenings or weekends.

Supra Modem 2400+. V42bis and MNP5 up to 9600bps. Five year warranty. Still boxed. £65. ☛ 0762 337582 after 6pm. Ask

for Adrian.

Amiga B2000HD with A2091 SCSI controller, 40Mb and 87Mb SCSI disks, CM8833 monitor, Kickstart 2.04 and 1.3, Genius mouse and loads of PD wares. Good condition, only £900. ☛ 0483 34171 (evenings)

A500 (3Mb), 1084s monitor. GVP 52Mb hard drive, external disk drive, joysticks plus lots of software. Bargain £500 ☛ 0784 453343

Amiga A1500, WB 2.00, GVP 125 Mb HD, 4Mb RAM, 2x3.5in, 1x5.25in floppies. KCS power PC card, 1084 monitor. Midi interface. Software. May split. £1,000 ONO. ☛ George 061 600 3488 (day), 061 688 9230 (evenings)

A1500, WB 2.04, A2091 52Mb Quantum 3Mb memory, flicker fixer, all manuals, boxed, £685 ONO ☛ Neil, East London, 071 474 4019

Supra Fax Modem. 9600 BPS fax. 2400 BPS modem. Unused, new, leads and *Atalk3* software, £85. ☛ 0933 278264

A1500+, GVP 120Mb HD and 2Mb Fast RAM, WB 2.04, boxed as new, one year old, £250's of games, £350 ONO, £300 w/out games. ☛ Mark 0584 810 970

GVP 52Mb + 2Mb, boxed, as new £250; *Sculpt Animate 4D* £60; *Real 3D turbo* £25; plus selection of boxed original games; all good condition. ☛ Kevin 0602 612945

DTP Software Kindwords 2.0 £15. *North and South* £08, *Sherman M4* £05. *Comicster* incl. x3 packs Comic Art, mrg £145, only £50. *Midwinter* £08, *Curse of Guchantga* £10. All prices include P & P. ☛ 0342 822203

B2000, 3Mb RAM, 52Mb HD, bridge board with 20Mb HD, 5.25 + 3.5 floppy, 8833 monitor *Propage*, *Superbase*, *Protext*, *Design 3D*, *Falcon*, *Future Wars*, *F29*, *Epic*, *Space Xenta* and many others. £650 ☛ Trevor 0256 703146

Amiga 2000, 20Mb hard disk, 2x3.5 disk drives, 1084s monitor, Kickstart, Workbench 1.3, printer, programming software, manuals, 20+ games, mouse, music studio, *Photon*, *Deluxe Paint*. Only £850 ☛ 0602 765138

Amiga 2000HD, 40Mb HD, 3Mb RAM, monitor, 1.3/2.0 switcher, £350. External 286Mb SCSI HD £250. *Action Replay III* for 1500/2000 £25. 4Mb 32-bit SIMMs £60. ☛ 081 845 8065

Amiga A1200, as new, some software incl. AV8B, 200L etc, external disk drive £350 ☛ 0256 64666 after 6pm. Ask for Mark.

A2000 + 1084S monitor WB 2.0 + Super Denise + freezer cartridge, 5Mb RAM + 52Mb GVP hard drive, two disk drives + power scanner + Golden Image mouse. 100's of disks, £800, boxed. ☛ 0446 721054 evenings

Complete system: Amiga 1500, 3Mb RAM, 105Mb HDD, Canon BJ10e, colour monitor, MIDI interface, heaps of software, all leads and manuals. Offers; will consider split. ☛ 0403 210824 answerphone.

GVP A530 Turbo 120Mb hard disk; 40MHz 68030 processor; 4Mb 32-bit RAM; boxed exactly as new. Cost £1,078; will sell for £750 or offers. ☛ Chris 081 332 6959 (leave message)

PERSONAL

Amiga Games Programmers. I'm interested in meeting other experienced 68000/hardware programmers with a view to setting up a commercial development collaboration. Andy, 64 Worthington Road, Surbiton, Surrey, KT6 7RX

Draught Flow BBS, Amiga-based, the friendly BBS. All welcome. Beginners or experts. Free membership, free downloads. ☛ 0733 310827 10.30pm thru 09am. Speeds to v32Bis.

It's only £5 to sell your used hardware and software in Amiga Shopper

Sell your excess hardware and software with *Amiga Shopper* Reader Adverts. Just fill in the form and send it to us along with a cheque (made payable to Future Publishing) or postal order for £5. But **BE WARNED.** This magazine is not a forum for selling pirate software or other illegal goods. Software must include all issue disks, manuals and

a signed statement that all other copies have been destroyed. Please advise us if you are offered pirate or copied software by advertisers. All ads are accepted in good faith. The editor reserves the right to refuse or amend ads. We accept no responsibility for typographical errors or losses arising from the use of this service.

Trade ads will not be accepted, including anyone advertising the sale of PD software.

Name Issue 28
 Address (not for publication)
 Postcode Date
 Tel.....

Tick one box to show required section heading

For sale

Wanted

Personal

Fanzines

Use one space for each word. Only the words in this section will be printed.

Return with your cheque to:
 Reader Ads,
 Amiga Shopper,
 30 Monmouth Street,
 Bath,
 Avon BA1 2BW

Unfortunately we cannot guarantee insertion in a particular issue. I have read and understood the conditions for the inclusion of my ad.

Signature

CITIZEN PRINTERS

FROM SILICA SYSTEMS

- **FREE DELIVERY** Next Day - Anywhere in the UK mainland
- **WINDOWS 3.1** Free Windows 3.1 driver with Starter Kit
- **2 YEAR WARRANTY** (including the dot matrix printer head)
- **FREE HELPLINE** Technical support during office hours
- **FREE STARTER KIT** With Citizen dot matrix printers from Silica



FREE! STARTER KIT
WORTH £57.58
INC. VAT

- FREE STARTER KIT INCLUDES:**
- 3 1/2" Disk with Amiga Printer Manager
 - 3 1/2" Disk with Windows 3.1 Driver
 - 1.8 Metre Parallel Printer Cable
 - 200 Sheets of Continuous Paper
 - 100 Continuous Tractor Feed Address Labels
 - 5 Continuous Envelopes on Tractor Feed

AMIGA PRINT MANAGER V2.01
For faster printing from your Amiga, with clearer images and more vibrant colours. Available free of charge as part of the Silica Printer Starter Kit.

Features include:

- Improved Image Smoothing
- Image Scaling
- Gamma/Colour Correction
- Colour Separation
- Reduces/eliminates Banding

KIT VALUE £49 +VAT

CITIZEN PRINTERS

WITH 2 YEAR WARRANTY

24 PIN 270 CPS 80 COLUMN



2 YEAR WARRANTY

COLOUR KIT
OPTIONAL
EXTRA

FREE! STARTER KIT
WORTH £49
SEE LEFT

- Citizen Swift 200 - 24 pin - 80 column
- 270cps SD (15cps), 216 cps Draft, 72cps LQ
- 8K Printer Buffer (40K max) + 6 LQ Fonts
- Parallel Interface
- Graphics Resolution: 360 x 360 dpi
- Epson, IBM, & NEC P20 Emulations
- Quarter Printing and Auto Set Facility
- Ultra Quiet Mode - 43dB(A)
- Colour Kit - Optional Extra (See Below)
- FREE Silica Printer Starter Kit

SWIFT 200
RRP £250
SILICA STARTER KIT £49
TOTAL VALUE: £308
SAVING: £129
SILICA PRICE: £179

£179
+VAT=£210.33 - PRI 2490

9 PIN 144 CPS 80 COLUMN



2 YEAR WARRANTY

FREE! STARTER KIT
WORTH £49
SEE LEFT

- Citizen 120D+ - 9 pin
- 144cps Draft, 30cps NLO
- 4K Printer Buffer + 2 Fonts
- Parallel or Serial Interface
- Graphics Resolution: 240 x 216dpi
- Epson and IBM Emulation
- Pull tractor & bottom feed
- FREE Silica Printer Starter Kit

CITIZEN 120D+
RRP £199
SILICA STARTER KIT £49
TOTAL VALUE: £248
SAVING: £133
SILICA PRICE: £115

£115
+VAT=£135.13 - PRI 2120

The Citizen 120D printer comes supplied with a parallel interface as standard. If you require a serial interface instead, please state ref. PRI 2125 when placing your order with Silica.

PERIPHERALS & ACCESSORIES

STAND OFFER

PRINTER NOT INCLUDED

NEW LOW PRICE!

SHEET FEEDERS

PRA 1200 120D+ £71.38
PRA 1222 124D/224/Swift 80 Col Printers £88.13
PRA 1228 124D/224/Swift 80 Col Printers £42.00

SERIAL INTERFACES

PRA 1189 120D+ £56.45
PRA 1209 Swift 9/90/124D/224 £32.25
PRA 1709 Swift 24/24x/24e/200/240 £26.38

32K MEMORY EXPN

PRA 1753 224/Swift 24/24x/24e £14.45

PRINTER STAND

PRA 1274 Swift 9/24x/200/240 £34.95

ORIGINAL RIBBONS

RIB 3520 120D/Swift 9/90 Black £2.91
RIB 3948 Swift 9x Black £7.15
RIB 3924 124D/Swift 24/200/240 Black £4.20
RIB 3936 224/Swift 9/90/24/200/240 Col. £15.63
RIB 3248 PN48 Single Strike £3.61
RIB 3348 PN48 Multi Strike £3.61

COLOUR KITS

PRA 1236 224/Swift 9/90/24e/200/240 £35.25
PRA 1240 Swift 9x/24x £45.25

PN48 ACCESSORIES

PRA 1148 PN48 Battery £46.70
PRA 1155 PN48 Cable Extn £23.37
PRA 1162 PN48 Car Adaptor £18.74

CITIZEN PRINTER STAND

For Swift 9, 90, 24, 24e, 200, 240 and 224 Printers

- Helps keep pace with Citizen Printer's powerful paper handling
- Robust & Durable Construction
- Saves space and protects continuous stationery from dust and damage
- Compatible with bottom and rear feed

RRP £19
+VAT=£22.33 - PRA 1242

24 PIN 300 CPS 80 COLUMN



2 YEAR WARRANTY

FREE! STARTER KIT
WORTH £49
SEE ABOVE

- Citizen Swift 240/240C - 24 pin - 80 col
- 300cps SD (15cps), 240 cps Draft, 80cps LQ
- 8x Printer Buffer - 40K maximum
- 9 LQ Fonts + 2 Scalable Fonts (8-40pts)
- Font Cartridge Slot - for plug in 'style' fonts
- Parallel Interface
- Graphics Resolution: 360 x 360dpi
- Epson, IBM, NEC P20 & CEL Emulations
- Quarter Printing Facility
- Auto Set Facility - Bi-directional I/F, Auto Emulation Detection
- Command View IV Front Control Panel
- Ultra Quiet Mode - 43dB(A)
- Colour Printing Standard - Swift 240C, Colour Printing Optional - Swift 240C
- FREE Silica Printer Starter Kit

SWIFT 240 MONO
RRP £330
STARTER KIT £49
TOTAL VALUE: £388
SAVING: £149
SILICA PRICE: £239

SWIFT 240C COLOUR
RRP £359
STARTER KIT £49
TOTAL VALUE: £408
SAVING: £149
SILICA PRICE: £259

£239
+VAT=£280.83 - PRI 2560

£259
+VAT=£304.33 - PRI 2571

9 PIN 240 CPS 80 COLUMN



2 YEAR WARRANTY

FREE! STARTER KIT
WORTH £49
SEE ABOVE

- Citizen Swift 90 - 9 pin - 80 column
- 240cps SD (10cps) 180cps Draft, 48cps NLO
- 8K Printer Buffer
- 6 Fonts Built-in
- Parallel Interface
- Graphics Resolution: 240 x 216dpi
- Epson and IBM Emulation
- Auto Set Facility
- Ultra Quiet Mode - 45dB(A)
- Advanced Paper Handling
- Colour Printing Standard - Swift 90C
- Colour Printing Optional - Swift 90
- FREE Silica Printer Starter Kit

SWIFT 90 MONO
RRP £190
STARTER KIT £49
TOTAL VALUE: £239
SAVING: £39
SILICA PRICE: £149

SWIFT 90C COLOUR
RRP £219
STARTER KIT £49
TOTAL VALUE: £268
SAVING: £39
SILICA PRICE: £169

£149
+VAT=£175.06 - PRI 2290

£169
+VAT=£198.58 - PRI 2297

INKJET 360 CPS 80 COLUMN

- Citizen Project Inkjet - 80 column
- 360cps Draft, 120cps NLO
- 50 Nozzle Head - Whisper Quiet 47dB(A)
- 8K Printer Buffer
- RAM Card Options
- 3 Fonts Built-in
- Optional HP Compatible Font Cards
- Parallel and Serial Interface
- Graphics Resolution: 300 x 300dpi
- HP Deskjet Plus Emulation
- 2 Year Warranty



2 YEAR WARRANTY

NEW LOW PRICE!

RRP £496
TOTAL VALUE: £496
SAVING: £217
SILICA PRICE: £279

£279
+VAT=£327.83 - PRI 2090

- Citizen Swift 24x - 24 pin - 136 col
- 192cps Draft, 64cps NLO
- 8K Printer Buffer + 4 Fonts
- Parallel Interface
- Graphics Resolution: 360 x 360dpi
- Epson, IBM and NEC P6 Emulation
- Colour Option Available
- FREE Silica Printer Starter Kit

RRP £489
SILICA STARTER KIT £49
TOTAL VALUE: £538
SAVING: £239
SILICA PRICE: £299

£299
+VAT=£351.33 - PRI 2574

192 CPS 136 COLUMN



2 YEAR WARRANTY

NEW LOW PRICE!

FREE! STARTER KIT
WORTH £49
SEE ABOVE

- Citizen PN48 Notebook Printer
- Non-impact Printing on Plain Paper
- 53cps LQ - 4K Buffer + 2 Fonts
- Rear and Bottom Paper Loading
- Parallel Interface
- Graphics Res: 360 x 360dpi
- Epson, IBM, NEC P6 & Citizen Emulation
- Power: Mains, Battery or Car Adaptor

RRP £325
TOTAL VALUE: £325
SAVING: £126
SILICA PRICE: £199

£199
+VAT=£233.83 - PRI 2100

64 CPS 80 COLUMN



2 YEAR WARRANTY

NEW LOW PRICE!

SILICA SYSTEMS OFFER YOU

- **FREE OVERNIGHT DELIVERY:** On all hardware orders shipped in the UK mainland.
- **TECHNICAL SUPPORT HELPLINE:** Team of technical experts at your service.
- **PRICE MATCH:** We normally match competitors on a "Same product - Same price" basis.
- **ESTABLISHED 14 YEARS:** Proven track record in professional computer sales.
- **£12 MILLION TURNOVER (with 60 staff):** Solid, reliable and profitable.
- **BUSINESS + EDUCATION + GOVERNMENT:** Volume discounts available 081-308 0888.
- **SHOWROOMS:** Demonstration and training facilities at all our stores.
- **THE FULL STOCK RANGE:** All of your requirements from one supplier.
- **FREE CATALOGUES:** Will be mailed to you with offers + software and peripheral details.
- **PAYMENT:** Major credit cards, cash, cheque or monthly terms (APR 29.8% - written quotes on request).

Before you decide when to buy your new printer, we suggest you think very carefully about WHERE you buy it. Consider what it will be like a few months after you have made your purchase, when you may require additional peripherals and accessories, or help and advice. And, will the company you buy from contact you with details of new products? At Silica Systems, we ensure that you will have nothing to worry about. We have been established for almost 14 years and, with our unrivalled experience and expertise, we can now claim to meet our customers' requirements with an understanding which is second to none. But don't just take our word for it. Complete and return the coupon now for our latest FREE literature and begin to experience the "Silica Systems Service".

MAIL ORDER HOTLINE
081-309 1111



MAIL ORDER: 1-4 The Mews, Hatherley Rd, Sidcup, Kent, DA14 4DX Tel: 081-309 1111
Order Lines Open: Mon-Sat 9.00am-6.00pm No Late Night Opening Fax No: 081-308 0608

LONDON SHOP: 52 Tottenham Court Road, London, W1P 0BA Tel: 071-580 4000
Opening Hours: Mon-Sat 9.30am-6.00pm No Late Night Opening Fax No: 071-323 4737

LONDON SHOP: Selfridges (Basement Arena), Oxford Street, London, W1A 1AB Tel: 071-629 1234
Opening Hours: Mon-Sat 9.30am-7.00pm Late Night: Thursday - 8pm Extension: 3914

SIDCUP SHOP: 1-4 The Mews, Hatherley Rd, Sidcup, Kent, DA14 4DX Tel: 081-302 8811
Opening Hours: Mon-Sat 9.00am-5.30pm Late Night: Friday - 7pm Fax No: 081-309 0017

ESSEX SHOP: Keddies (2nd Floor), High Street, Southend-on-Sea, Essex, SS1 1LA Tel: 0702 468039
Opening Hours: Mon-Fri 10.00am-5.30pm (Sat 9.00am-6.00pm) Late Night: Thursday - 7pm Fax No: 0702 468039

To: Silica Systems, AMSHP-0893-55, 1-4 The Mews, Hatherley Rd, Sidcup, Kent, DA14 4DX
PLEASE SEND A BROCHURE ON THE CITIZEN RANGE

Mr/Mrs/Ms: Initials: Surname: Date:

Company Name (if applicable):

Address:

Postcode:

Tel (Home): Tel (Work):

Which computer(s), if any, do you own?

CALL US NOW ON (0386) 765500 • Evesham Micros

Evesham Micros

WINNER OF TWO PRESTIGIOUS



'Customer Service Excellence' 'Support & Service Excellence'

PRICES INC. DELIVERY & VAT @ 17.5%

HERE TODAY ~ HERE TO STAY

Evesham Micros First. First for choice, prices and service. Established for over ten years, with a strong financial status and secure future. Our Computerised Telesales Order Processing investment means fast, efficient service. Well appointed Retail Showrooms with large product range on display. Our huge Customer database, high percentage of repeat custom and personal referrals underlines our popularity. REMEMBER - when you need us, we will still be here. Our extensive expansion program means we could eventually be there as well ...

HOW TO ORDER.....

Call us now on **0386 765500**

TELESALES OPENING TIMES:
9am - 7pm Monday-Friday
9am - 5.30pm Saturday

Send Cheque, Postal Order or Access/Visa/Switch/AmEx card details to:

Evesham Micros Ltd.,
Unit 9, St Richards Road,
Evesham, Worcs. WR11 6TD

..... or FAX your Order with Access, Visa, Switch, AmEx card details to us on: **0386-765354**

Government, Education & PLC orders welcome • Same day despatch whenever possible • Prices include delivery (UK Mainland only) • Express Courier delivery (UK Mainland only) £6.50 extra • Please note that 5 banking days must be allowed for cheque clearance. Immediate clearance on Bank Drafts • Credit card orders: We do not charge the card until the goods are despatched.

Cards Welcome



Always A Good Sign

RETAIL SHOWROOMS

Normal Opening times: Monday-Saturday, 9.00-5.30
Late Night Opening Until 7pm Wednesday-Friday

EVESHAM Unit 9 St Richards Rd, Evesham Worcs WR11 6TD ☎ 0386-765180 fax: 0386 765354	BIRMINGHAM 251-255 Moseley Rd, Highgate Birmingham B12 0EA ☎ 021-446 5050 fax: 021 446 5010
--	---

CAMBRIDGE 5 Glisson Road, Cambridge CB1 2HA ☎ 0223-323898 fax: 0223 322883	MILTON KEYNES 320 Witan Gate, Milton Keynes MK9 2HP ☎ 0908-230898 fax: 0908 230865
--	--

TECHNICAL SUPPORT ☎ **0386-40303**
Monday to Friday, 10.00 - 5.00

1 YEAR WARRANTY ON ALL GOODS
Details correct at time of going to press • All goods subject to availability

AMIGA 500 SOLDERLESS RAM UPGRADES

A500 512K RAM/CLOCK UPGRADE

ONLY £19.99
INC. VAT AND DELIVERY

ALSO WITHOUT CLOCK FOR ONLY: **£16.99**


★ CONVENIENT ON / OFF MEMORY SWITCH ★ AUTO-RECHARGING BATTERY BACKED REAL-TIME CLOCK ★ COMPACT, ULTRA-NEAT DESIGN

'A500 PLUS' 1MB RAM UPGRADE

THE FASTEST AND EASIEST WAY TO UPGRADE YOUR A500+ TO 2MB RAM!

Simply Plugs into trapdoor expansion area ★ Increases total RAM capacity to 2Mb 'ChipRAM' ★ RAM On/Off Switch ★ Compact unit size ★ Only 8 low power RAM IC's ★ High reliability

ONLY £42.99




UPGRADE TO 2MB FOR ONLY £69.99!

1.5MB RAM BOARD

Fully populated board increases total RAM in A500 to 2Mb! ★ Plugs into trapdoor area, & connects to 'GARY' chip ★ Includes Battery-Backed Real-Time Clock ★ Socketed RAM ICs on 512K / 1Mb Versions

Unpopulated RAM board with clock £ 34.95
With 15Mb FASTRAM installed £ 69.99

N.B.: The expansion board requires Kickstart 1.3 to operate - Kickstart 1.3 upgrade available from us for £29.95



'MEGABOARD'

With our MEGABOARD, you can further expand your A500's memory to a total of 2MB without disposing of your existing 512K upgrade (must be 4 x RAM-chip type, or not exceeding 9cm in length).

ONLY £47.99

CONNECTS TO YOUR 512K RAM UPGRADE TO GIVE 1.5MB

MEGABOARD needs Kickstart 1.3 to operate (Kickstart 1.3 upgrade available from us for £29.95). Installation requires connection to the GARY chip. Easy to follow instructions provided.

ROCGEN GENLOCKS

OFFERING EXCEPTIONAL VALUE FOR MONEY, the Roggen Genlocks offer levels of quality, function and sophistication not normally available in this price category.



Genlock Plus

SPECIAL OFFER! ROCGEN MK.II INCLUDES 'HOME TITLER' SOFTWARE FOR A500

GENLOCK MK.II ONLY £79.99 **GENLOCK PLUS ONLY £149.99**

NEW PHILIPS TV/MONITOR



With its dedicated monitor input, this model combines the advantages of a high quality 15" medium resolution colour monitor with the convenience of remote control Teletext TV - at an excellent low price! Features dark glass screen for improved contrast.

£249.00 Including VAT, delivery & cable

Philips CM8833 Mk.II Monitor (Genuine UK version), includes cable, 1 Year on-site maintenance and 'Lotus Esprit Turbo 2' game £ 229.00

PRINTERS

Prices Include VAT, Delivery and Connection Cable

ALL EVESHAM MICROS STAR PRINTERS INCLUDE 12 MONTHS ON-SITE WARRANTY

Star LC 20 Successor to LC 10, 4 fonts, 180/44cps	£ 129.99
Star LC 100 Entry level 9-Pin Colour, 4 fonts	£ 168.03
Star LC 200 9-Pin Colour, 4 fonts, 180/45cps	£ 198.58
Star LC 24-100 24-Pin, 5 fonts, 192/64cps	£ 196.23
NEW! Star LC 24-200 MkII 24-Pin, 210cps high speed draft	£ 229.13
Star LC 24-200C Superb 24-Pin Colour, 5 fonts, 200/67cps	£ 276.13
Automatic Sheet Feeder for 10" LC printers (pls.state model)	£ 64.95
Star XB24-200 COLOUR 24-pin, 80 col. power printer	£ 405.38
Star XB24-250 132 column version of XB24-200	£ 492.33

Citizen 240 COLOUR printer	£ 299.99
NEW! Hewlett-Packard Deskjet 510	£ 327.83
Hewlett-Packard Deskjet 500C Colour	£ 445.33
Hewlett-Packard Deskjet 550C Colour	£ 645.06
Canon BJ-10SX Inkjet Printer	£ 233.83
NEW! Canon BJ-200 Inkjet Printer 360dpi, upto 240cps, 8 fonts, 80-sheet feeder, IBM and Epson emulation	£ 339.58
Epson LX400 budget 10" carriage 9-pin 180/25cps	£ 139.00
Epson LQ100 24-pin 180/60cps, 8k buffer	£ 205.00
Panasonic KXP1124i updated 24-pin model 300/100cps	£ 279.00
Panasonic KXP2123 good value 24-pin colour model	£ 269.08

3 1/2" EXTERNAL FLOPPY DRIVES



AMAZING LOW PRICE!
£52.99
including VAT & delivery

- Very quiet
- Slimline design
- Suits any Amiga
- Cooling vents
- Sleek, high quality metal casing

- Quality Citizen/Sony drive mechanism
- Enable / Disable switch
- Full 880K Formatted Capacity
- Long reach connection cable
- Throughport facility for addition of further drives

REPLACEMENT A500 INTERNAL 3.5" DRIVE KIT



Fully compatible, with 1Mb unformatted capacity. Straightforward installation procedure. Kit includes full fitting instructions.

ONLY £44.99

Evesham Micros • CALL US NOW ON (0386) 765500 • Evesham Micros • CALL US NOW ON (0386) 765500 • Evesham Micros

TOP VALUE 400dpi HANDY SCANNER

QUALITY SCANNING - AT THE RIGHT PRICE!

At a genuine 400dpi scanning resolution, this scanner produces truly superb quality scans. Has a full 105mm scanning width, variable brightness control and 100 / 200 / 300 / 400dpi resolution. DataScan Professional Version 3 - scanning and editing software allows real-time scanning in either line art or in up to 64 simulated grey scales. Provides powerful editing features and excellent compatibility with most DTP and Paint Packages, eg. Deluxe Paint 4, Touch-Up. Also supplied is The Publisher DeskTop Publishing package, ideal for incorporating your scanned images into flyers and newsletters.



Now includes DATA SCAN PROFESSIONAL VERSION 3 and THE PUBLISHER'S DESKTOP Publishing software

STILL ONLY **£99.99**

TRUEMOUSE



WE GUARANTEE that this is the smoothest, most responsive and accurate replacement mouse you can buy for the Amiga. Excellent performance, now with a 300dpi resolution. Amazing new price!

£14.99 SATISFACTION GUARANTEED

GOLDEN IMAGE OPTICAL MOUSE Amiga/ST compatible - excellent travel-accuracy assured. NEW LOW PRICE!... **£29.00**

TRACKBALL



High performance trackball, directly compatible to any Amiga or Atari ST. Plugs into mouse or joystick port. Super-smooth and accurate - you probably won't want to use a mouse again after using this Trackball! Full one-handed control. Top quality opto-mechanical design, giving high speed and accuracy every time. No driver software needed!

ONLY **£29.95**

NEW! A500 ROM SWITCHER

SWITCHING BETWEEN VERSIONS OF KICKSTART ON YOUR A500 IS EASY WITH OUR NEW ROM SWITCHER!


You can improve software compatibility on your A500 Plus! By fitting our ROM switcher, you can alternate between the Kickstart 2 already resident and another version of Kickstart ROM chip, giving you the freedom of choice. Fitting is very simple indeed, and requires no soldering or special technical knowledge. Fitting allows two methods of switching: either by keyboard reset, or by an external toggle switch. N.B. Kickstart ROM not supplied. A500 Revision 5 boards will require circuit modification.

ONLY **£24.95**

Kickstart 1.3 ROM supplied separately.....only **£29.95**
 Kickstart 2.0 ROM supplied separately.....only **£39.95**
 A500 Revision 5 PCB Circuit Modification Service.....**£29.95**

ZY-FI Amplified Stereo Speakers

REALISE THE TRUE SOUND POTENTIAL OF YOUR AMIGA WITH THIS PAIR OF FULL RANGE SPEAKERS!



Your Amiga produces fine quality hi-fi stereo sound. Enjoy quality stereo sound reproduction to the full with this new design twin speaker system! Incorporates a built-in amplifier with separate adjustable volume controls for each speaker unit. Runs from PSU (supplied) or from batteries (not included).
 Speaker Dimensions 160x95x105mm (HxWxD)

ONLY **£39.95**

REPLACEMENT POWER SUPPLIES



Genuine Commodore Amiga A500 type replacement Power Supply Unit. Good quality 'switch mode' type. Super low price!

ONLY **£39.95**

Replacement Power Supply for A590 Hard Disk.....**£49.95**

ACCESSORIES

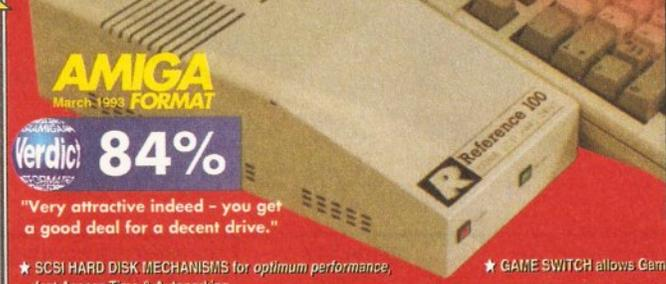
MIDI Interface connects to serial port.....**£19.95**
 Virus Protector fits to last drive in system, protecting all drives.....**£6.95**
 VIDI-12 Amiga video digitiser package inc. VIDI-Chrome.....**£110.00**
 Amiga 500 Dust Cover.....**£4.95**
 Amiga 600 Dust Cover.....**£4.95**

SOFTWARE

Digitia Wordworth.....**£99.00** MR Backup.....**£29.95**
 Kind Words 3.....**£49.95** AMOS.....**£37.50**
 Protekt V5.5.....**£120.00** HiSoft Lattice C.....**£199.00**
 Home Accounts V2.....**£49.00** GFA BASIC Compiler.....**£24.95**
 Deluxe Paint 4.....**£79.99** Devpac 2.15.....**£44.95**
 Deluxe Video 3.....**£84.95** Workbench Management.....**£9.95**

R A500 HARD DISKS

Reference All the features...without the price



AMIGA March 1993 FORMAT

Verdict **84%**

"Very attractive indeed - you get a good deal for a decent drive."

- ★ SCSI HARD DISK MECHANISMS for optimum performance, fast Access Time & Autoparking
- ★ Includes its own DEDICATED PSU. CBM recommends against use of Hard Disks without independent power supply.
- ★ Option for up to 4MB additional easy RAM EXPANSION, using 'SIMMS'
- ★ COOL.... by popular demand, we have fitted a Cooling Fan!

- ★ GAME SWITCH allows Games to be loaded without disconnection
- ★ Includes SCSI THROUGHPORT at rear for further expansion
- ★ Compatible with Reference Add-On Hard Drive and Reference RAM unit
- ★ High quality metal casing, colour and style matched to the Amiga 500
- ★ Includes 'HD Setup 3' (external SCSI low level format and partition utility) and 'MRBACKUP PRO' (backup utility)

40Mb MODEL ONLY £229
100Mb MODEL ONLY £329
 2Mb RAM Version: ADD £70.50
 4Mb RAM Version: ADD £141.00
 Reference Add-On Hard Drive
 Cased Hard Disk with power supply
40Mb...£199 100Mb...£299

R A500 RAM UNIT



- ★ RAM access LED
- ★ RAM test/run switch
- ★ Uses 1Mb 4-bit ZIPS
- ★ Style matched to the A500
- ★ Very low power consumption
- ★ Throughport for further expansion
- ★ Compatible with A590 and most other SCSI Hard Drives (please call to check)
- ★ Optional PSU (allows Amiga to power other devices)
- ★ Available fitted with 2Mb, 4Mb, or fully populated with 8Mb

Incorporating the latest 'ZIP' DRAM technology, our External Memory Upgrade allows the A500 / A500+ to be upgraded by up to a further 8Mb of auto-configuring FASTRAM.

N.B. Any memory fitted to this unit is in addition to that on your machine already, to a maximum of 8Mb on the external unit.

With 2MB fitted...**£112.99** with 4MB...**£159.99** with 8MB...**£259.99**

PARTIALLY POPULATED UNITS EXPAND TO 8MB WITH 2MB MODULES, AVAILABLE SEPARATELY AT ONLY £89.99 PER 2MB • OPTIONAL POWER SUPPLY £14.95

AMIGA 600 AMIGA 600

STANDARD PACK With 12 months on-site maintenance
ONLY £199.99
 2MB RAM/CLOCK VERSION **£239.99**



STANDARD PACK Special Hard Disk Model
 Supplied with Evesham Micros fitted 60Mb Hard Disk.
 Please note that the Hard Disk installation is not covered by on-site maintenance
ONLY £364.99
 2MB RAM/CLOCK VERSION **£404.99**

WILD WEIRD WICKED PACK
 Features: 20Mb Hard Disk • Push-over Grand Prix • Putty • Deluxe Paint III • 12 months on-site maintenance
ONLY £229.99
 2MB RAM/CLOCK VERSION **£269.99**

Built-in TV Modulator • Built-in IDE Hard Disk Controller • Kickstart 2 • 1Mb ChipRAM • Accepts Memory Cards

4MB RAM CARD
 For any A600.....**£189.00**

EPIC PACK
 40Mb Hard Disk • 12 months on-site maintenance
ONLY £389.99
 2MB RAM/CLOCK VERSION **£429.99**

AMIGA 1200

KickStart/Workbench 3.0 • Fast 68020 processor • AGA chipset • CPU/DMA expansion port • PCMCIA expansion slot **£379.99**

Hard Disk Model With Evesham Micros fitted 60Mb Hard Disk. **£549.99**

UPGRADE YOUR OWN A600/1200 TO HARD DISK


Bring the benefits of a Hard Disk installation to your existing Amiga 600/1200 with our easy to fit upgrade.
60Mb kit....£229.00

A600 1MB RAM/CLOCK UPGRADE

UPGRADE YOUR NEW A600 TO 2Mb WITH THIS SIMPLE PLUG-IN MEMORY UPGRADE!

- ★ Simply Plugs into the A600's trapdoor expansion area
- ★ Increases total RAM capacity of A600 to 2Mb 'ChipRAM'
- ★ RAM Enable / Disable Switch
- ★ Battery-Backed Real-Time Clock


ONLY **£44.99**



**COMMODORE
386 BRIDGEBOARD**

For 1500/2000
£219.00

**GOLDEN GATE
386/25
BRIDGEBOARD**
FOR 1500/2000/3000
£279.00



Open Monday to
Saturday 9am - 6pm
Callers and Mail
Order Welcome
Easy Parking

**KCS POWERBOARD
PC EMULATOR**
For Amiga A500
PLUS
ONLY £79.00

**GVP / SUPRA
HARD DRIVE
POWER SUPPLIES**
ONLY £55.00

GVP SERIES II 1500/2000 120Mb Maxtor Space for 8m RAM £379.00	ROCGEN PLUS GENLOCK £119.00	HITACHI VIDEO CAMERA £169.00	XT BRIDGEBOARD 1500/2000 £49.00	CLEARANCE OF EX DEMO STOCK HARDWARE AND SOFTWARE AT BELOW COST PRICE SEND S.A.E. FOR LIST.
---	--	---	---	---

HARDWARE

AT ONCE IBM EMULATOR.....	£49.00
PHILIPS MONITOR SPARES OR REPAIR.....	£39.00
ROCGEN GENLOCK.....	£73.00
SUPRA A500 52 MEG HARD DRIVE.....	£229.00

**AMIGA A4000
6M RAM
120M HD
£2150.00**

AMIGA A600 PACKS

Wild, Weird, Wicked Pack.....	£319
Cartoon Classic Pack.....	£299
Epic Pack.....	£479
Standard Pack.....	£279

SOFTWARE

CROSS DOS V5.....	£39.00	AMOS PROFESSIONAL.....	£45.99
AMOS + EXTRAS.....	£32.00	EASY AMOS.....	£24.00
PRO-WRITE.....	£19.00	PRO-WRITE V3.2.....	£59.00
VIDI 12.....			£79.00
KIND WORDS V3.....	£39.00	PHOTON PAINT 2.....	£12.00
PAGESETTER V3.....	£52.00	DESIGN WORKS.....	£39.00
PAGESTREAM V2.2.....	£151.00	DOS 2 DOS.....	£28.00
PAGESTREAM FONTS.....	£49.00	O/BACK TOOLS.....	£39.00
FINAL COPY 1.....	£19.00	AMIGA VISION.....	£19.00
TRANSWRITE.....	£19.00	AMI-BACK.....	£25.00
ADORAGE Effects Generator.....			£45.00
PEN PAL V1.5. excellent easy to use word processor.....			£39.00
K DATA DATABASE.....			£9.95
ART DEPARTMENT PROFESSIONAL.....			£135.00
BROADCAST TITLER 2.....			£119.00
DIGI VIEW GOLD MEDIA STATION.....			£59.00
SUPRA GP FAX MODEM SOFTWARE.....			£29.00
PROJECT D DISK COPIER.....			£8.99
3D CONSTRUCTION KIT.....			£25.00
HOMEBASE DATABASE.....			£9.95
IBM EMULATOR Emulates a PC on the Amiga.....			£39.00
MINI OFFICE Integrated Package.....			£39.00
THE DIRECTOR Animation Package.....			£21.00
HOME ACCOUNTS 1.....			£9.95
GFA BASIC 3.5 Interpreter.....			£7.95
Publishers Choice, Kind Words, Pagesetter, Clip Art.....			
All In One Word Processor, Music, Midi, Paint.....			

MODEMS + FAX

Supra 9600 Fax Modem v32.....	£219.00
Supra 14400 Fax Modem v32 bis inc comms software.....	£315.00

MEMORY

ROM 1.3/V2.0 Sharer by Keyboard reset (Rom 1.3).....	£22.00
ROM 1.3/V2.0 Sharer by switch.....	£12.00
A500 512k with clock.....	£29.00
A500+ 1Mb.....	£15.00
A600 1Mb.....	£47.00

HARDWARE

HARD DRIVE MOUNTING KIT FOR GVPS.....	£29.00
FRAMEGRABBER 256 Real Time Video Capture.....	£249.00
A570 CD ROM FOR A500.....	£129.00
VIDI COMPLETE COLOUR SOLUTION.....	£59.00
PCMCIA Card 2Mb for A600 or A1200 (16 bit).....	£109.00
PCMCIA Card 4Mb for A600 or A1200 (16 bit).....	£159.00
AMIGA 3000 52Mb HD 2 Megs Ram.....	£659.00
DCTV 24 Bit Graphics Board.....	£329.00
GOLDEN GATE MONITOR STATION.....	£49.00
AMIGA A1500 Workbench 2.....	£389.00
AT ONCE PLUS.....	£99.00
240 Meg SCSI Hard Drive Quantum.....	£419.00
120 Meg SCSI Hard Drive Maxtor.....	£279.00
80 Meg SCSI Quantum Hard Drive.....	£209.00
GENLOCK.....	£55.00
A530 GVP 40MHz, 120 Meg Hard Drive, 1 Meg RAM.....	£525.00
Microphone for Sampling.....	£9.00
Cordless Microphone.....	£29.00
40 Mhz Co-Pro for A530 GVP.....	£189.00
4 meg 32 Bit RAM for GVP A530.....	£149.00
Rendale SVHS 8806 Genlock.....	£249.00
ROM 1.3.....	£19.00
DENISE CHIP.....	£15.00

PRINTERS

STAR LC20 9 pin mono inc. free lead.....	£132.00
CITIZEN PROJET Inkjet mono printer inc. free lead.....	£299.00
HP DESKJET 550 COLOUR Inkjet inc. free lead.....	£535.00
CITIZEN SWIFT 9 COLOUR 9 pin colour printer inc. free lead.....	£175.00
CITIZEN Semi Automatic sheet Feeder.....	£12.00
STARJET SJ48 bubble jet printer inc. free lead.....	£215.00
HP DESKJET 500 Inkjet inc. free lead.....	£349.00
HP DESKJET 500 COLOUR Inkjet inc free lead.....	£425.00
CITIZEN 200 COLOUR 24 pin printer inc. free lead.....	£239.00

ACCELERATORS

68881 25Mhz Co-Pro For Microbotics VXL ACC.....	£35.00
68882 25Mhz Co-Pro For Microbotics VXL ACC.....	£69.00
Microbotics Accelerator VXL 40 Mhz.....	£229.00
Microbotics Accelerator VXL 25Mhz.....	£159.00
Speed Merchant Doubles Amiga A500 Speed.....	£79.00

HOW TO ORDER:
Either call our number
below with your credit
card details, or send
cheque/PO or credit
card details to our
address. Cheques made
payable to
THE 16 BIT CENTRE
Prices subject to change without
notification.

All prices include VAT and Courier Service

16 BIT CENTRE

Units 15-17,
Lancashire Fittings Science Village
Claro Road, Harrogate HG1 4AF

Tel (0423) 531822/526322

IMPORTANT NOTICE
Although every effort is
made to ensure the
prices are correct, we
recommend calling for
confirmation prior to any
order.



Our journey into ARExx programming has taken us through some pretty complex subjects. If you've been following the series since the very beginning, then you should now be a fairly proficient ARExx coder. With your new-found skills, you should be in a position from where you can quite easily code ARExx scripts to handle just about any task. You might even feel such unbridled confidence with ARExx that you've stopped using other languages whenever you need to knock up a "quick and dirty" program to carry out a particular task. They still have their place for larger projects, but no other language is as immediately "on tap" as ARExx.

So far, though, this is about all we've used ARExx for – as an alternative to a conventional programming language. It serves this purpose admirably, but restricting your use of ARExx to nothing more than simple scripts is like using an Amiga as a colourful calculator. ARExx is also capable of a number of other powerful uses, including the control of external tasks and as a macro language for other applications. This month we'll be taking our first steps into the world of ARExx task communication, which

AREXX FOR ALL

Having covered the basic ARExx groundwork in past issues, Jason Holborn shows you how to get it to control external applications.

Note: the symbol  in listings means do not type a return – the line is simply too long for our narrow columns

commands that it understands. The best way to visualise task communication is to think of each task as having its own phone, with each phone connected through a central exchange by phone lines.

CROSS TALK TRAFFIC

In ARExx terms, this central exchange would be the ARExx server (RexxMast) and the phones are what ARExx calls "message ports". Each

the name of the message port that you're trying to access and the commands which the task that the message port is attached to actually understands. In many ways, opening a link with an ARExx-compatible task effectively adds new commands to the ARExx language. For example, if you opened up a link with CygnusSoft's *Cygnus Ed* text editor, ARExx would suddenly become equipped with a whole range of text processing commands! Open up a link with ASDG's *ADPro* and ARExx suddenly becomes a very powerful image processor.

Of course you're not actually adding these commands to ARExx. Far from it. All ARExx is doing is acting as a scripting language that sends commands (meaningless to ARExx itself) to another program. Each command instructs the task that ARExx is controlling to perform a particular operation defined by that command. You could quite easily control the task yourself by clicking on its various gadgets and pulling down menus, but ARExx provides a quick and easy method of carrying out the same operations automatically without having to click on a single gadget. It is essentially

acting as a macro language.

Each and every ARExx-compatible program has its own unique message port name that is used to make the process of accessing the task that you want as simple as possible.

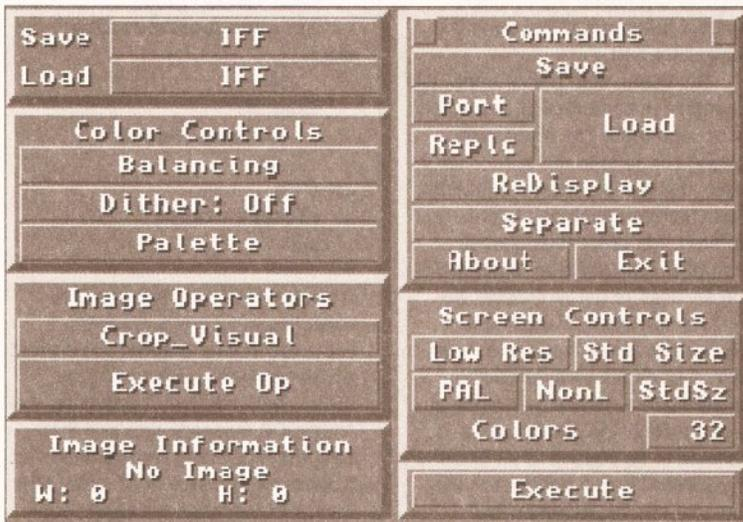
THE NAMING OF PORTS

ARExx ports aren't necessarily named after the task that they are attached too.

So how do you find out the name of a particular task's port? Well, all software vendors that release ARExx-compatible programs publish the name of their program's port name somewhere within its documentation. Alternatively, the following ARExx script will tell you. (Don't forget to run the task you're interested in before executing this script.)

```
/*Display all message ports*/
say 'The following ports are available'
say show(ports)
exit
```

If all went well, you should get a list of all the various message ports



If you need to perform the same image processing task on several different images, then let ARExx do all the hard work for you.

is perhaps the most powerful aspect of the language.

Before we go any further though, let's backtrack a little by covering some theory. Task communication is a very powerful facility made possible by the Amiga's multitasking operating system. It means that several completely independent programs (tasks) can talk with each other. Obviously the communication that goes on between tasks isn't the sort of idle banter that we humans indulge in – task communication allows one task to control the actions of another by sending it

port has its own name which is used to distinguish it from any others that might be available. Whenever ARExx wishes to communicate with a particular task, it must first "dial up" that task by attempting to open a link between them. If the task isn't currently running (you've forgotten to load it, for example), then the attempted link will be unsuccessful.

If the task is running, then the link will be complete and ARExx will then be free to communicate with the task. All this jiggery-pokery must be carried out from within your script, so it's up to you to tell ARExx both

AREXX-COMPATIBLE PROGS' PORTS OF CALL

Application	Supplier	Port Name
ProPage 4.0	Gold Disk	PPageARExx
ProDraw 3.0	Gold Disk	PDrawARExx
TypeSmith	Soft Logic	TypeSmith
Art Department Pro	ASDG	ADPro
Directory Opus	INOVAtronics	DOPUS.1
SuperBase Pro 4	Precision	SBPro4
CygnusEd 2.0	CygnusSoft	Rexx_CED
AmigaVision	Commodore	AV.Rexx
HyperBook	Gold Disk	HB_Rexx
ShowMaker	Gold Disk	ShowMakerARExx.port
Professional Calc	Gold Disk	PCalc
DigiPaint 3	NewTek	DigiPaint

available on your system. The list that you get will depend entirely upon what software is currently running, and indeed some hardware devices may also create their own message ports (a hard disk, for example). Software vendors usually give message ports pretty clear names, so it shouldn't be that hard to find the name of the message port that you're after. Just for your reference, the table on the previous page contains a selection of message port names for a few popular ARexx-compatible applications.

TALK TO THE TASKS...

Now we've got all that theory behind us, let's take a look at the commands required to get ARexx talking to other tasks. First we need to open the link between ARexx and the task that we wish to control. This is achieved using the ARexx "Address <portname>" command. The Address command opens up a link between ARexx and the message port specified by the <portname> parameter. Once the port has been opened, you can then send commands to that port. Let's take a look at the Address command in action.

```
/* Address Demo */
Address 'ADPro'
'iformat IFF'
exit
```

Not very exciting, is it! Believe it or not though, this tiny little demo not only opens a link between ARexx and ASDG's Art Department Professional (note the ADPro port name), but it also sends a message to ADPro instructing it to change its load operator (ADPro users will understand what a load operator is) to "IFF". If you look closely, you'll notice that the command that was sent to ADPro is enclosed within single quotes - this is necessary so that ARexx knows which commands it should keep to itself and which

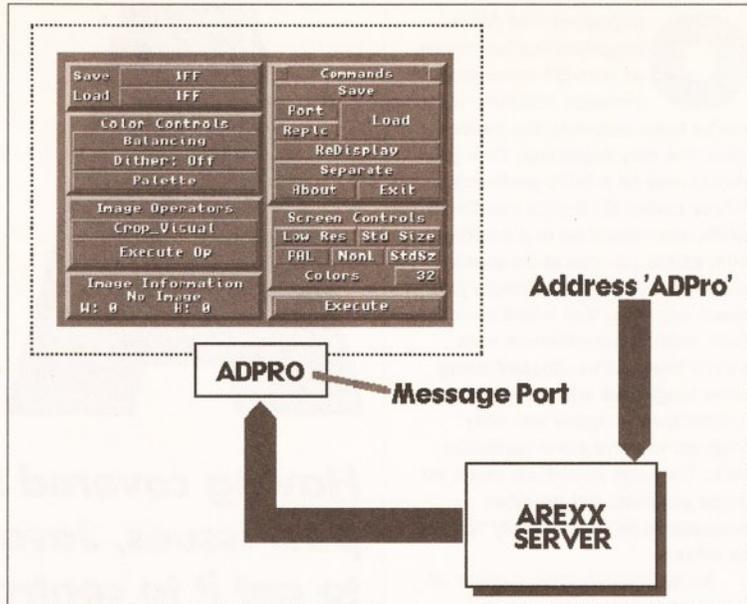
commands it should send. For example, there's little point in sending the exit command to ADPro because it is an ARexx command and not an ADPro one.

The Address command doesn't enable us to actually check whether an attempted link with a message port proved to be successful. If we want to do this, we must rely on another ARexx function - show(). As we saw earlier, the show() function is used to display a list of all the message ports available, but it can also be used to check the existence of a given port. Say, for example, you wanted to check that the user had actually loaded ADPro before your program attempted to open its message port. You could use the following code:

```
/* Check port */
if show(ports,'ADPro') then
  address 'ADPro'
else do
  exit
end
```

ARexx treats AmigaDOS simply as another task, so it's also possible to get your ARexx script to execute AmigaDOS commands as if they were part of the ARexx command set using exactly the same technique. AmigaDOS, too, has its own port, which is identified by the port name Command. In order to run an AmigaDOS command, all you have to do is to enclose the command in single quotes and it will automatically get passed through to AmigaDOS.

```
/* ARexx -> AmigaDOS demo */
Address Command
say 'Enter pathname of
directory to display'
pull pathname
'Dir' pathname 'opt a'
exit
```



ARexx communicates with other applications through "message ports". Each ARexx-compatible application has its own uniquely-named message port.

If you understood the theory that we covered before, the above listing shouldn't be that hard to follow. It starts by opening the link between ARexx and AmigaDOS using the Address command. One thing worth noting here is the fact that - unlike the ports for other programs - AmigaDOS's portname isn't enclosed within single quotes. If you do enclose Command within single quotes, ARexx will fail to open the AmigaDOS port.

The listing then prompts the user to enter the pathname of a directory to be displayed. The ARexx pull function is used to store the user's input in a variable called pathname. Once the pathname has been entered, the script then passes control to AmigaDOS by calling upon the services of the AmigaDOS Dir command. Note how the line is broken into three separate strings, two of which are enclosed within single quotes. This is necessary in order to allow the contents of a variable to be passed to an external application. In this particular case, the contents of the pathname variable are passed to AmigaDOS, which in turn runs the AmigaDOS Dir command and passes the value held in pathname to that.

AREXX TAKES THE HELM

This ability to run AmigaDOS commands from within an ARexx script can come in very handy - it gives ARexx almost complete control over the contents of your system's hard disk (or floppy, depending upon your system's configuration). You could, for example, use this facility to actually run a task that you'd like ARexx to control. To demonstrate this, let's go back to Art Department Professional. In our previous ADPro listing, the script simply ended if

ARexx was unable to find the ADPro message port, but we could quite easily get the script to actually run ADPro for us.

```
/* Run ADPro Demo */
if ~show(ports,'ADPro') then
  address Command
  'run ADPro:ADPro'
  call delay(1000)
  if ~show(ports,'ADPro')
  then
    exit
  else do
    address 'ADPro'
    end
  else do
    address 'ADPro'
    end
```

This version of our original ADPro script begins in pretty much the same way as the original, but instead of exiting when it fails to find the ADPro message port, it opens up the AmigaDOS message port and then calls the AmigaDOS Run command in order to force ADPro to execute. After waiting 20 seconds (this gives your Amiga plenty of time in which to load ADPro from hard disk), the script then attempts to find ADPro's message port again. If it is still unsuccessful, the script gives up trying and exits. If it is successful, though, the ADPro message port is opened and we're in business! **AS**

ADPRO SHORTCUTS

You don't have to launch ADPro-controlling scripts from the Shell. ADPro enables you to attach up to 50 different ARexx scripts to the Amiga's function keys so that they can be executed from within ADPro.

All you have to do is to transfer your ARexx scripts to the logical device REXX: (which, by default, is set to the s directory of your boot disk) and give them special filenames that tie in with those required by ADPro.

If, for example, you wanted to

attach a script to function key 1 (F1), you must call the script "F1.ADPRO". Now, every time you press [F1] from within ADPro this script will be executed. Here's a quick guide to the other key combinations (note that the letter "n" should be replaced by the function key number, with the digit "0" representing [F10]):

- Function key Fn.ADPRO
- F key + [Shift] SHn.ADPRO
- F key + [ALT] LFn.ADPRO
- F key + [Amiga] AFn.ADPRO
- F key + [CTRL] CFn.ADPRO

NEXT MONTH

Over the coming months I'll be bringing you a whole selection of comprehensive tutorials specifically aimed at the more popular ARexx applications. Next month we take a deeper look at Art Department Professional 2.0.

Modern art from an old master

Doesn't time fly? It's been over a year since *Amiga Shopper* last reviewed *Art Department Professional*. (It was back in *AS 10*, actually.) In the meanwhile ASDG have continued to improve their flagship image processing package, adding more features and functions in a bid to keep their self-proclaimed lead in a three horse race with *Black Belt's Imagemaster* and *GVP's ImageFX* (both of which I have reviewed in *Amiga Shoppers* past – issues 18 and 27 respectively. If you missed any of these issues, turn to page 116).

If you haven't a clue what I've been talking about so far, *ADPro* (as it is familiarly known) has been around almost as long as the Amiga itself and introduced many of the innovations which were responsible for the growth of image processing on the Amiga. Always professional, each version of the program has brought more firsts and ever increasing stability, maintaining ASDG's reputation for innovative, quality software.

With version 2.3.0 *ADPro* continues its evolution, adding yet more features to an already burgeoning list. Over the years almost all the common image formats have found a place in *ADPro's* Loaders and Savers lists, making it possible to load an image in one format and convert it easily to another, even if it originates on another computer platform altogether. Certain "professional" formats (including TIFF, Targa,

Keeping up with the Picassos is the name of the game in image processing. Gary Whiteley dons his smock, breaks out his palette and squeezes Art Department Professional 2.3.0 to put it to the test.

SunRaster, *Rendition* and *XWindow*) still require the addition of the optional Professional Conversion Pack, but most users will find that everything they need is already present in the basic program.

Don't get the idea that *ADPro* deals only with converting still images – far from it. A very welcome addition is the support for animation files – both building and splitting them. Then there's the powerful image compositing department, where several pictures can be superimposed over each other according to various strategies, which include Alpha channel and transparency effects.

Again, such effects can also be applied during animation construction, and sequences of frames can be combined in special ways to produce wipes, fades and other visual effects.

SMOOTH OPERATORS

Augmenting the Loaders and Savers are the Operators, a powerful, but easy-to-use, set of tools which provide a wide range of image processing functions from text addition, scaling and special effects to direct support for many of the top Amiga graphics display devices. New in this version is the ability to launch

ARexx scripts directly from the Operator window – another time-saving feature which will please many users.

Direct support for Centaur's *OpalVision* and *OpalPaint*, MacroSystem's *VLab* (and its officially acknowledged YUVN format) and – more significantly for the US market than the UK, perhaps –

NewTek's framestore image format (version 2 and later only) have all been added for this new version. *Deluxe Paint IV* AGA users will be pleased to hear that *ADPro* can now exchange images with Electronic Arts' favourite paint program.

ADPro regulars will immediately notice that the GUI (Graphical User Interface) has had something of a spring clean. *Separate*, the colour separation tool, is designated as a



Regular users will notice slight changes to *ADPro's* plain but functional main Graphical User Interface.

Saver, rather than a dedicated menu button, and tools have been added both to reflect the new graphics modes delivered by the AGA chips and to provide more control of the dithering settings. In fact, not only have two new dithering modes (large and small ordered) been added to the list, but it is now possible to control the level of dither applied to an image, as well as its type.

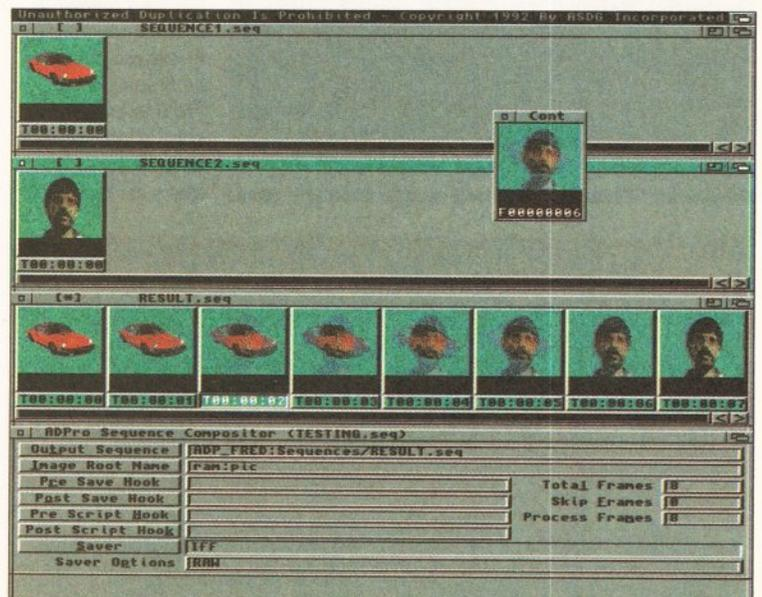
All these new additions and

WHAT IS IMAGE PROCESSING?


In a nutshell, image processing is any process which can be applied to an image (or a selected part of it) to change its appearance or format in any way. Modifications like colour changes, rescaling, enhancement, blurring, combination effects such as embossing, special effects like twirling, multiple compositing with transparency and other effects may all fall within the realm of image processing.

Any image processor worth its


salt will convert and temporarily store an image in 24-bit for the highest possible quality, regardless of the initial input format. The final output format can be determined by the user, but all processing operations will be done in 24-bit to achieve the best results. Because of this high quality, image processors are ideal for making changes to scanned and grabbed images, and are used to provide the output required by publishers, artists and animators.



Older versions of *ADPro* made it hard for non-programmers to process several images. Now *FRED* gives you visual batch processing – if you can work it out.



Outlook a bit grey? The solution is easy. Just take your digitised image, add a simple twirl to the weather map...



... And put the British Isles in a spin! If you wanted to, you could even turn Suzanne green with envy as well.

changes certainly appear to be worthwhile, and on balance they all contribute to making *ADPro* even more flexible. However, unlike the competition, ASDG seem to be intent on keeping morphing away from their image processor and don't yet seem interested in providing any true painting or drawing functions, or even any tools which would provide for the processing of selected areas, rather than the whole image, such as those already provided by both *Imagemaster* and *ImageFX*. *ADPro* is still very much a power tool, but more akin to a hammer drill in comparison to the more versatile tool-kit approach of its rivals.

Mind you, if you're into ARExx then *ADPro* is almost certainly going to be your favourite image processor – it has a very comprehensive and well-documented ARExx

implementation. That's not to say that either of the other two programs is lacking in this respect – its just that *ADPro* packs so many scripts and ARExx features that if you do have to write your own programs then there are plenty of varied programming examples to draw your inspiration from.

RIGHT, SAID FRED

But what if you're not a programmer and you want to process batches of files? Previous versions of *ADPro* made such a task either mind-numbingly dull because of the endless repetition involved or demanded that you learn ARExx. Even the addition of the *FRED* program (short for FFrame Editor, I think) still left many users confused and thinking that writing their own ARExx scripts would probably be a

better bet. Well, ASDG have tried to address this mass desertion by providing a range of new ARExx scripts for *FRED* to "hook" on to. What this basically means is that the requested ARExx programs will be fired up while *FRED* is doing its stuff, triggering such batch processing tasks as converting

a sequence of 24-bit images into an IFF format defined by the user, cross-fading between two separate images (or sequences), making IFF anims (both ANIM5 and ANIM8 formats) from single images, bulk rescaling – in fact practically the whole range of functions which *ADPro* has to offer, either singly or in combination.

If all this sounds too good to be true, well it almost is. For a start, it can be quite a complex task to get *FRED* up and running successfully. Sequences of frames must first be loaded in, after which it may take quite a few further settings from several different menus and requesters before you can finally get down to the processing. To make matters worse, both novices and reasonably technical people are likely to quickly become confused both by the fairly sparse, technically heavyweight (and sometimes downright mysterious) descriptions of how the various parts of *ADPro* work – *FRED* being no exception – and the annoying fact that there is a mistake in the only *FRED* tutorial provided means that it doesn't come up with the expected results! This, and the complicated setting-up processes, can leave you feeling that *FRED* is a program better left alone, which is a shame, since there are many valuable treasures locked up inside its vaults.

In fact, if I was sorely tempted to leave *FRED* alone altogether after my third attempt at getting the tutorial to work. I persevered (I had a review to write!), and eventually at least got in through the vault door, but my exploration of *FRED*'s darker recesses is still far from over.

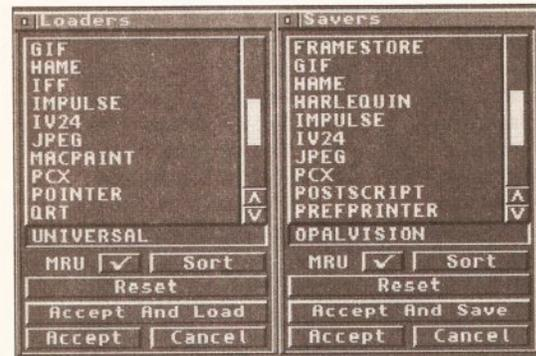
ON GUARD

Compared to *FRED*, using *ImageFX*'s *IMP* multi-effects processor seems like child's play. Perhaps this is why ASDG have included a new program called *Sentry*, which performs a similar task to both *IMP* and the shareware program *Rend24* (which I highly recommend, by the way). Ostensibly, *Sentry* can be used for

batch-processing images, both pre-existing and generated by programs such as *Real 3D*, *Imagine* and so on. Like *FRED*, the processing commands are controlled by *Sentry* making calls on ARExx programs to do the donkey-work and determine just how the images are to be affected and re-saved.

In use I found *Sentry* to be almost as awkward as *FRED*, not because its interface is difficult to use but because processes which I'd already tried out with *FRED* refused to work successfully with *Sentry* – though I couldn't for the life of me figure out why. Perhaps a more verbose error-reporting system would help – or at least one which makes some sense to the "normal" user who's not a programming expert.

I had used a two-stage process with *FRED* to convert a series of 24-



Here are just a few of the many formats which Art Department Professional is now able to Load and Save.

Who needs an image processor?

- Computer animators who wish to composite foreground action over backgrounds, convert images into animations or produce certain special effects.
- Artists who want to merge, change, title, or otherwise manipulate electronic images for print, graphics, video or other media.
- DTP producers who need to crop, scale, colour-convert and enhance

- images for inclusion in printer output, as well as make colour separations for full-colour printing.
- Video makers who require 24-bit special effects and animation sequences
- Anyone who needs to convert images between different formats.
- 3D modellers who need to scale and convert scanned and grabbed images into photo-realistic surface maps for their objects.

JARGON BUSTING

COMPOSITING: Laying down one image over another to create a new composite image. One common kind of compositing is "chromakeying", where an image is shot against a background of a uniform colour which is then replaced digitally by a separate image. This is how shots of spaceships in orbit, and the like, are conventionally created.

DITHERING: A way of making an image appear to contain more colours than it actually does by rearranging its pixels according to certain mathematical formulae.

GENLOCK: A device that "slaves" one video source (say an Amiga) to another (say videotape) in order to synchronise their signals. This enables stable mixes and other effects including compositing between the two.

24-BIT: "True colour" graphics, containing up to 16.7 million colours for the best possible clarity and depth. In contrast, 32 colours are 5-bit, 16 colours 4-bit and so on.

TWIRLING: A method of distorting an image (or part of an image) by "twisting" it about a fixed point, as if wringing a cloth with the image on it. The method involves setting the fixed point, defining the boundaries of the effect, selecting a range of "twirl points" (which can be thought of as the points at which you are taking hold of the cloth), then letting the software do the rest. See the example on this page.

bit frames first into rendered HAM images and then into an ANIM5 animation, so I thought I would try to do the same thing with *Sentry*. I used exactly the same ARexx hook programs and the same images, but to no avail. Everything I tried left me dead in the water, with only the unfathomable error messages for company. Sure, I could get the images converted into rendered HAM files, but that was the end of the matter. I was left feeling aggrieved and confused, more so because I had already been able to knock together the anim much more easily with *Rend24* just minutes before. Okay, I accept that programs like *Sentry* and *FRED* offer much more potential power than *Rend24* – but if the user can't figure out how to get at it, then what's the point?

As a "bonus" the latest version of *View* (a freeware image and animation viewer by Michael Hartman) is bundled with *ADPro* 2.3.0. *View* is a neat little program which can display most IFF images (including the AGA modes) and play back ANIM5, ANIM6 and (if you have a suitable Amiga) ANIM8 animations. It's quick and it's easy. And it saves ASDG writing their own ANIM8 player. I'd been regularly using an earlier version of *View* for over a year, so I was pleased to see a new, improved, version doing the rounds.

THE BOTTOM LINE

ASDG have obviously taken up the challenge thrown down to them first by BlackBelt Systems and then by GVP. As far as image conversion, colour separation, full-image processing effects, ARexx operations, input/output flexibility and relative ease-of-use (at least for non-batch operations) are concerned, *ADPro* remains a high-class package. More work still needs doing to simplify both *FRED* and *Sentry* to make them truly user-friendly, and in terms of value-for-money the rivals are looking more and more tempting – especially if you need morphing and painting functions too. Let's hope that competition brings only stronger challengers and improvements for all, rather than one or more vanquished losers.

REQUIREMENTS

Any Amiga, preferably with AmigaDOS 2.04 (or greater) and 4Mb of memory or more. Hard drive and accelerator (for 68000 Amigas) recommended. AmigaDOS 1.3 is supported but not all functions will work under it. ARexx is also required on AmigaDOS 1.3 machines. Software can be run from floppy disk but this isn't really recommended. Full installation requires 3.5Mb of HD space (2.2Mb if compressed with *Imploder*). Note that version 2.3.0 will be the last

version of *ADPro* to incorporate support for AmigaDOS 1.3.

Gary Whiteley can be contacted by e-mail as drgaz@cix.compulink.co.uk.

SHOPPING LIST

Art Department Professional v2.3.0 By ASDG£179.99

From Micro-PACE UK Ltd, Unit 10,
Perth Trading Estate,
Perth Avenue, Slough,
Berkshire, SL1 4XX.
☎ 0753 551888.

CHECKOUT ADPro v2.30

Features ●●●●○

ADPro, like its competitors, has many features in its extensive repertoire which make it worth having, although most are no longer unique enough to ensure the domination of the image processing market which *ADPro* once had. Perhaps ASDG should consider incorporating their optional Scanner software, "professional" converters and morphing products into *ADPro* itself.

Documentation ●●●○

Well-written and extensive, but heavy on technical details and short on practicalities such as how to really get to grips with the software and get the best out of it. Great for programmers but not so hot for the average user or non-technical creative type.

Ease of use ●●●○

ADPro makes it easy to do all the basic, single-image processing things, but batch processing requires patience, ARexx familiarity, experimentation with *FRED* or *Sentry* and a measure of no-nonsense head-banging determination to succeed.

Flexibility ●●●●○

For full-size image conversions, compositing and effects, *ADPro* is probably still the boss, but the great potential it offers for batch processing is obscured by its ever-increasing swarms of petty menus and confusing instructions.

Value for money ●●●○

ADPro is starting to look a tad expensive when compared with both *ImageFX* and *Imagemaster's* pile-the-features-high approach, particularly while it is still lacking "painting" functions.

Overall rating ●●●●○

ADPro has become an established favourite among Amiga professionals, but ASDG are going to have to work hard to keep it that way, with both GVP's *ImageFX* and Black Belt's *Imagemaster* packing in morphing, paint functions and more at comparatively reasonable prices. Even so, there's no doubt that *ADPro* still has a secure future – especially if it can continue to keep up in the race for image processing supremacy.

Step into my world

Amiga landscape generators just keep getting better, and VistaPro 3 is no exception. Gary Whiteley puts on his virtual boots and takes a hike in search of reality.

Not long ago, I met a computer artist who showed me *VistaPro 3* running on a PC clone and proudly boasted "I bet you can't do that on an Amiga!" Some people never learn. *Vista* actually made its debut on the Amiga and went from strength to strength. No doubt it's because of this success that PC users can now share in our delight at all the marvels we can create with *VistaPro 3*.

VistaPro 3 is the latest version of Virtual Reality Laboratories' outstanding 3D landscape generator. And now it's got even better. The user interface has been slightly jazzed up to accommodate several new features – among them buildings (don't hold your breath, they're little more than concrete cubes), roads, clouds, and the possibility of manually placing trees, grass, roads and buildings just where you want

them. AGA graphics modes are supported, and setting the rendering quality you require has become a matter of a single mouse click.

All the favourite features are still there, of course – you can import DEM (Digital Elevation Model) files, or use IFF pictures to make landscapes. You can generate scripts to fly the camera around a landscape (though it's easier to use the *MakePath* program I reviewed in *Amiga Shopper* 26) and then output the whole fly-through as an animation or sequence of frames.

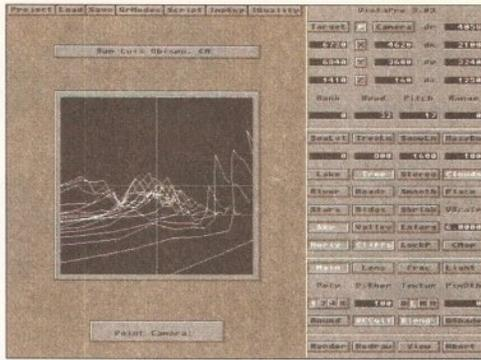
What's more, some of the features have become easier to use as well as more flexible. One nice touch is the addition of an option to show the camera's field of view over the topographic screen map, making its placement that much easier. Another is added control for positioning the light source and the amount of shadowing it creates,




Have a nice picnic by a frozen river, or visit the sunny fjords – *VistaPro 3* can generate a 3D landscape for you, in AGA quality if your Amiga is capable of it.



Neat and tidy – that's VistaPro 3's user interface. Note the plan-view topography map on the left.



For a quick camera preview of your landscape, the topography map is replaced by a wireframe view.



It might not look exciting, but the Tree Requester can really bring your landscapes to life.

imparting more realistic depth to a rendered landscape. And, if you have enough memory to cope with it, a rendered image can now be up to a staggering 4,096 x 4,096 pixels square (yikes!).

CLOUDS AND TREES

But the changes which probably add most to the increase in VistaPro 3's realism are the improved cloud and vegetation features. Clouds enhance our sense of depth and scale and, since they are very rarely absent from our skies (at least that's the case where I live), a pure blue sky, while ideal for holiday brochures, doesn't really add much to a rendered landscape – and even deserts have clouds. The great thing in this latest version of the program is that clouds are now a menu item, with easy access to control over their density, height, fluffiness and distribution, and not the complex operation they were in VistaPro 2. And another thing – these clouds do look extremely realistic.

As for the trees, well, they can now be rendered in either full 3D or in their original 2D style. The obvious advantage of this is that three-dimensional trees still look convincing whatever the angle. The problem is that they can take ages to render – especially if you need a forest – so 2D trees may work better in some situations.

Trees can also be tailored to fit the seasons – so you can choose trees without leaves for winter scenes. Or at least, you can choose

the leafless version of one of the four generic "styles" of tree available: Pine, Oak, Palm and Cactus (yup, cactus – and yes, I know that palms, cactuses and even most pine trees are evergreens, but only the David Bellamys of this world are going to look that closely at virtual trees). There are also settings to determine how dense the tree growth will be – both on the ground and for each individual tree. A new vegetation category, Grass, has been added for even better results. The trees don't bear any close comparison to their real-world counterparts, but like clouds they add a silver lining of the overall look of VistaPro 3's landscapes. Be warned, though, both clouds and trees can significantly increase the rendering time for a scene.

DOWN TO EARTH

Although there are a wide range of landscape files of "famous" locations provided, there's no reason why you can't construct a place yourself. VistaPro 3 offers several methods for this: you could generate them from a numerical "seed" (try your birthday, or just go random) or load an IFF picture and convert it into an altitude file. If you want to go the whole hog there's a program called TerraForm (available separately for £34.99 – see the review in AS 26) which enables you to actually "build" landscapes. Once produced, any landscape can be given realistic (as well as surrealistic) proportions and you can even colour it as you wish by

making adjustments to the ColorMap settings. Anyone for green skies and red lakes?

Lastly, something for the techies – scripting. VistaPro 3 has a complete scripting language which can be called either as ARexx commands or as script files to control virtually every aspect of the program, should you so wish. Most users will have absolutely no desire to get into scripting, but there's always someone who wants more control – and this is just for them.

OUTPUT

In addition to supporting most IFF output formats (including 24-bit), DCTV, HAM-E and four different animation formats (IFF, IFF24, RGB and VistaPro's own proprietary VAnim format), VistaPro 3 can save its landscapes out as true 3D models. Although this is only available in Impulse's TurboSilver 3 format (which is great if you use Imagine, by the way) you could always convert the output to a format suitable for your 3D software – though you'll almost certainly lose the surface colouring which is saved with the TS3 version. Watch out for memory too – if you want to save an object at the highest possible detail levels, it could easily require over 2Mb of filing space and up to 10Mb of memory to render with your 3D software. Most of the time such high detailing is not actually necessary, and adding a surface map and smoothing will likely be all you need to make a convincing 3D landscape.

IN PERSPECTIVE

There's no doubting that VistaPro 3 is an excellent landscape renderer – which is no doubt why so many animators and artists are using it in their work. If you have a suitable Amiga and you fancy a dabble in something a little more real than a shoot-'em-up, then I highly recommend VistaPro 3 as one of the best-value – and best-presented – packages around. Even the box is impressive! What else can I say, except... let me get back to it!

REQUIREMENTS

At least 4Mb of Fast RAM (6Mb for AGA graphics). Accelerated Amiga and hard drive recommended. **AS**

SHOPPING LIST
VistaPro 3.0.....£59.99
 By Virtual Reality Laboratories Inc.

From Micro-PACE UK Ltd, Unit 10,
 Perth Trading Estate,
 Perth Avenue, Slough,
 Berkshire, SL1 4XX.
 ☎ 0753 551888.

CHECKOUT VISTAPRO 3.0

Features ●●●●●
 Extensive and practical. Almost everything you'd want in a landscape generator.


Documentation ●●●●●
 Excellent – detailed, helpful and understandable.

Ease of use ●●●●○
 After only a short and fairly painless learning process, no-one should have any difficulties using VistaPro 3.

Flexibility ●●●●○
 Better path setting would be nice, but there's little else to complain about.

Value for money ●●●●●
 Great Power-for-the-Pound value.

Overall ●●●●●
 If you want great-looking landscapes, VistaPro 3 does the business.



Build your own worlds. No pollution, no noise, no cars. Perfect – except that it's only virtual reality...



... So enjoy yourself a little! Add virtual trees for the virtual birds to nest in, or even cactuses in the Arctic.

SAILING THROUGH C

It's time to start coding up our Address Book application this month. Toby Simpson offers his guidance...

This month we'll be writing the first parts of our address book application, so dust off your compiler and prepare your typing fingers!

Before doing anything, dig out June's *Amiga Shopper* (issue 26 – see page 116 if you're missing that one), and refresh your memory about our file structure. Remember that we are using fixed length records, and fixed length fields, for convenience and ease of data access.

If you don't have the **include** files, then I'm afraid you won't actually be able to run any of this month's program, so it really is time to get that money sent off to Commodore.

PROJECT ORGANISATION

Almost every experienced programmer has a different method of organising files and data for each separate project, so you might not necessarily agree with the way I'm doing it here. I have every project I'm working on in a different drawer to avoid any confusion. The address book application consists of several files, and each has a very different purpose. I suggest you create a drawer somewhere called **Address Book** and as you type in the various files, put them in this drawer.

C programs tend to consist of lots of little files, and our address book is no exception. So what exactly are you going to have to type in this month? Quite a lot. We'll be

typing in two .c files, containing C program instructions which will need to be compiled, and three of our own .h files, which are **include** files. We'll be also typing in two DICE specific files to help us compile our program. Let's look at all these:

● address_book.c

This is the main program file. It contains our **main()** function, which is where the program starts when you run it from the CLI. In this month's case, our **main()** function is very simple, and presents the user with a menu giving a choice between one of three options: **Create** a record, **Read** a record and **Quit** program.

● address_functions.c

This is where we will be putting all our functions which access our file in any way. Initially we'll be putting two functions in here, **read_record** and **write_record**. More on these later.

● address_book.h

This file contains all our **DEFINES**. Several key pieces of information will remain constant throughout the program, such as the record length and the number of fields. Should we want to change this in the future, we don't want to have to change several occurrences with the danger that we might miss one, so we define a constant or two here so that we only have to change these values in one place.

Note: the symbol  in listings means do not type a return – the line is simply too long for our narrow columns

ADDRESS_BOOK.C

```
/* address_book.c
 * MAIN CODE MODULE
 * By Toby Simpson. (C)
 Copyright AmigaShopper 1993.
 */
#include "address_includes.h"
/* Embed a version string in
our program */
UBYTE *version =
"\0$VER:"VERSION_STRING;
/* Our "main" function */
void main(void)
{
    BOOL quit_program = FALSE;
    char command_line[512];
    char command;
    printf("Welcome to the
address book test program\n");
    /* Enter options until we
ask to quit */
    while (!quit_program)
    {
        printf("\nMain Menu\n\n"
            "R - Read a
record\n"
            "C - Create a new
record\n"
            "Q - Quit
Program\n\n"
            "Enter your
choice:");
        gets(command_line);
        command = command_line[0];
        /* If we entered lower
case force to upper */
        if (islower(command))
            command = command - 0x20;
        /* Act on our command */
        switch(command)
        {
            case 'R':
                read_record();
                break;
            case 'C':
                create_record();
                break;
            case 'Q':
                quit_program = TRUE;
                break;
        }
    }
    /* User selected quit */
    printf("\nExiting
program.\n");
    return;
}
```

● address_includes.h

Each one of our .c files will need to have pretty much the same **include** files. Some of these **include** files are our own, specially written for the address book program, such as **address_book.h** above, some are DICE's special C ones, and the rest are Commodore's **include** files.

● functions.h

This is the file in which we are going to place all of our prototypes.

Function prototypes, as we've discussed before, tell the compiler what a function looks like – that is, its name and how many parameters it has, what sort of

parameters they are, and what sort of value the function returns. Prototypes enable the compiler to spot any errors in your source code if you call the function incorrectly.

● dice_make

This is a DICE-specific file which lists all of our .c files that need to be compiled in order to make the total address book application. This list

will grow in the future.

● make_app

This is an AmigaDOS script file which, if executed from the CLI by your typing **execute make_app**, will take care of compiling the program for you. This is also DICE specific.

Each file is shown in a separate box, titled by its filename. You can type these in at any point, but you must save them with these file-

ADDRESS_BOOK.H

```
address_book.h
/* address_book.h
 * All DEFINES for the
address book application */
#define RECORD_LENGTH 582
#define TOTAL_FIELDS 9
#define VERSION_STRING
"Address Book 1.00 (05-Jun-
93)"
```

names. If you're not sure about some of the code, then refer back to previous instalments of this column in *Amiga Shopper* – most of it is explained there. There are also a few new concepts introduced this month. First,

we've made use of the Commodore **include** files to access some DOS functions. If you sent off for the Native Developer's Toolkit, you will now have the AutoDocs, which describe every single function in the Amiga's operating system. If you look at the **dos.doc** file, you will be able to read up on the four basic functions which we have used this

ADDRESS_INCLUDES.H

```
address_includes.h
/* address_includes.h
 * A file which includes all
the stuff we need for each
part of the program. */
/* Those include files we
keep talking about! */
#include <ctype.h>
#include <string.h>
#include <stdlib.h>
#include <stdio.h>
#include <exec/exec.h>
#include <exec/types.h>
#include <dos/dos.h>
#include <dos/dostags.h>
#include <dos/dosextns.h>
/* Prototype definitions for
system functions */
#include <clib/exec_protos.h>
#include <clib/dos_protos.h>
/* Include our own include
files */
#include "address_book.h"
#include "functions.h"
```

ADDRESS_FUNCTIONS.C

```

/* address_functions.c
 * Functions and support routines for our
 * address book application, for
 * file, record, and field access. */
#include "address_includes.h"
/* Arrays to hold information on field
lengths and names */
int field_lengths[TOTAL_FIELDS] =
{
    40, 64, 64, 64, 64, 10, 20, 128, 128
};
char *field_names[TOTAL_FIELDS] =
{
    "Name", "Address Line 1", "Address Line 2",
    "Address Line 3",
    "Address Line 4", "Post Code",
    "Phone Number",
    "E-Mail Address", "Comment"
};
/* void create_record(void);
 * This function creates a new record, the
 * user entering field data
 * in from the keyboard. */
void create_record(void)
{
    char record[RECORD_LENGTH];
    char *record_pointer;
    char temp_line[512];
    int loop;
    BOOL entered_ok = FALSE;
    BPTR file_channel = 0;
    printf("Create a new record\n\n");
    /* Clear our record in case its re-used
 * memory */
    for (loop = 0; loop < RECORD_LENGTH;
loop++)
        record[loop] = 0;
    /* Get a pointer to the start of our
 * record */
    record_pointer = record;
    /* Input fields */
    for (loop = 0; loop < TOTAL_FIELDS; loop++)
    {
        entered_ok = FALSE;
        /* Enter this field, with error checking
 * on length */
        while (!entered_ok)
        {
            /* Prompt with field name */
            printf("%-30s", field_names[loop]);
            /* Now input a value for this */
            gets(temp_line);
            if (strlen(temp_line) < field_
lengths[loop])
                entered_ok = TRUE;
            else
                printf("Error, field too long.
 * Try again.\n");
        }
        /* Insert this field into our record */
        strcpy(record_pointer, temp_line);
        /* Point to next field */
        record_pointer = record_pointer +
field_lengths[loop];
    }
    /* Open our file */
    if (!(file_channel = Open("addresses",
 * MODE_READWRITE)))
    {
        printf("Can't open our file.\n");
        return;
    }
    /* Seek to the end of this file */
    Seek(file_channel, 0, OFFSET_END);
    /* Write out our data */
    Write(file_channel, record, RECORD_LENGTH);
    /* Now close up the file */
    Close(file_channel);
    return;
}
/* void read_record(void);
 * This function reads an existing record.
 */
void read_record(void)
{
    char record[RECORD_LENGTH];
    char temp_line[512];
    char *record_pointer;
    BPTR file_channel;
    int loop = 0;
    long record_number = 0;
    long data_read = 0;
    /* Input a record number */
    printf("\nWhich record number to read? ");
    gets(temp_line);
    record_number = atol(temp_line);
    /* Open our file */
    if (!(file_channel = Open("addresses",
 * MODE_OLDFILE)))
    {
        printf("Can't open our file.\n");
        return;
    }
    /* Seek to the correct position of this
 * file */
    data_read = Seek(file_channel,
(record_number * RECORD_LENGTH),
 * OFFSET_BEGINNING);
    if (data_read == -1)
    {
        printf("Error reading record %ld\n",
 * record_number);
        Close(file_channel);
        return;
    }
    /* Read in our data */
    data_read = Read(file_channel, record,
 * RECORD_LENGTH);
    if (data_read < RECORD_LENGTH)
    {
        printf("Error reading record %ld\n",
 * record_number);
        Close(file_channel);
        return;
    }
    /* Now close up the file */
    Close(file_channel);
    /* Now display this record on the screen */
    record_pointer = record;
    printf("\nRecord number %ld:\n\n",
 * record_number);
    for (loop = 0; loop < TOTAL_FIELDS; loop
++)
    {
        /* Show field name and data */
        printf("%-30s%s\n", field_names[loop],
 * record_pointer);
        /* Go to next field */
        record_pointer = record_pointer +
field_lengths[loop];
    }
}

```

month: **Read, Write, Open** and **Close**.

Also, we've used some C functions that you haven't seen before, which are supplied as part of the standard ANSI C. As well as the regulars, we've used functions such as **islower** and **gets**. One of a whole collection of character functions which return **TRUE** or **FALSE** depending on whether or not a specified condition is met, **islower** returns **TRUE** if the supplied character is in lower case. There are absolutely loads of similar functions, such as **isupper** (Is UpperCase), **isalpha** (Is Alphabetic) and so forth. We use **islower** so that our menu accepts **R** and **r** as the same thing.

The function **gets** means "Get a string from the console". We use it to take the user's input from the

keyboard. It has some advantages over routines such as **scanf** and **getc** - it gets the entire string entered, spaces and all.

Also this month we've actually used pointers for the first time. Pointers are powerful, flexible, and a great way to introduce bugs. We've defined a variable as follows:

```
char *record_pointer;
```

The "*" means "of type pointer". This means that our variable **record_pointer** is actually just what its name implies -

a pointer to characters. We also have a record, which is an array of characters of the length of a single record (**RECORD_LENGTH**) which we define like this:

```
char record[RECORD_LENGTH];
```

We make our pointer point to the start of it by simply doing this:

```
record_pointer = record;
```

By adding the length of each field to

our pointer each time, it can be made to point to each successive field in the record. We use this feature in a **for** loop in both **read_record** and **create_record** to show all the fields, or enter them. We have two arrays holding the names of each field, and the length.

So, how does it all work then? The **main()** function in

address_book.c contains a simple menu with three options. Depending on which one of these you select, it will either quit the program, or call one of two functions in the file

address_functions.c for reading a record or creating one in our file.

Once you've typed all this in, you'll be wanting to test it. It's likely that you've made a couple of mistakes, so there will be a bit of simple debugging to do. You'll need to refer to the DICE documentation to de-code some of the compiler's more cryptic error messages. Almost all errors will be spelling or punctuation errors. Also, beware of omitted semicolons at the end of a line. Once you've compiled your program, you'll

DICE_MAKE

```

# DICE specific.
# This file contains a list
of .c files to compile.
address_functions.c
address_book.c

```

MAKE_APP

```

echo "Compiling..."
dcc @dice_make -o address.x

```

have an application called **address.x**. From the Shell, type **address.x** to run it. Remember that record numbers start from 0, so after you've entered your first name and address, you access it by specifying record 0.

The address book will create a file called **addresses** in the directory that was current when you ran the program.

If it compiles, runs, but does not work properly, approach the problem in an orderly fashion. Work out where the bug *isn't* first, thus reducing the amount of code that you have to check to find the error.

We'll go into more detail about how this lot works next month. In the meantime, try and get to know the program and maybe improve it by adding bits in at the end of **create_record** to ask if the user is sure before it writes the data. The **create_record** and **read_record** functions are test functions; we won't be doing anything particular to improve these, so you can add what you want to them without fear!

FUNCTIONS.H

```

/* functions.h
 * All prototypes for our
 * functions */
/* Prototypes for our test
 * routines */
/* Read a record */
void read_record(void);
/* Create a new record */
void create_record(void);

```

Come out of your Shell

Forget the Shell, and searching through directories, and loading programs. Gary Whiteley sings the praises of Directory Opus 4.

Directory Opus 4 is a "directory utility" which makes using the Shell virtually a thing of the past. It can be used to launch programs, play animations, animbrushes, sounds and tracker-type music, show images, display text files, manage all your disk and program filing needs and centralise most of the everyday tasks which you use your Amiga for.

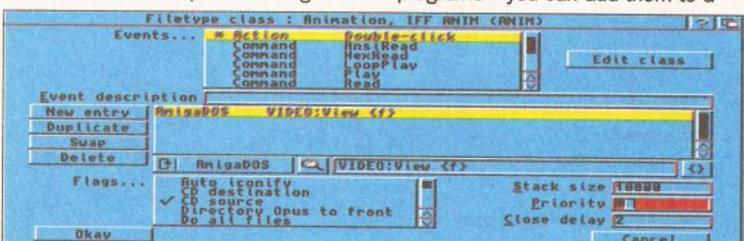
Using DOpus 4 is very simple – select a file (or several, in some cases) with the mouse and then perform an operation on it, either by double-clicking (which automatically starts certain procedures, according to the program's configuration and the kind of file you've selected) or by just selecting a file and then applying a function to it from the bank of buttons at the bottom of the screen.

You can use DOpus 4 "straight

from the box", but almost everything about it is configurable: colours, screen type, button functions, directory window sizes, colours and gadgets, pull-down menus for launching programs directly, how specific file types are treated when double-clicked on – right down to details like how the date and time are displayed.

With so much being configurable you might initially get confused, but don't panic – almost every aspect of the program has on-line help, which can often save you a trip to the manual (excellent though it is). Just don't expect to become a power user overnight – it can take time to understand all the subtleties.

Although Directory Opus 4 can perform a wide range of tasks on its own, one of its great abilities is to act as a launch pad for other programs – you can add them to a



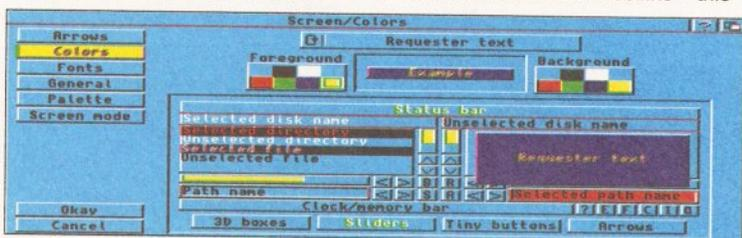
It's not as hard as it looks to get Directory Opus to jump through hoops.

"I USE MINE EVERY DAY"


Here are some of the everyday tasks I use Directory Opus 4 for:

- Viewing 24-bit, IFF, JPEG and GIF images by simply double-clicking on their file names to load their pre-designated viewers
- Editing text by launching Transwrite
- Viewing faxes from my Supra Faxmodem
- Copying, deleting or otherwise managing disk files (both hard drive and floppy)
- Compressing or decompressing files to and from LHa or other compact formats for storage
- Reading text files, formatting disks, running programs, previewing bitmap fonts, reading text files, playing animations... and on and on.

pull-down menu system or launch them straight from buttons or "hot keys" or by setting "global" hot keys which will work at any time as long as Directory Opus 4 is loaded (though not necessarily active). Finally, there's the ultimate system for the lazy Amiga user: by specifying how different filetypes respond to certain actions (a double mouse-click, for example), it is possible to have Directory Opus 4 show a 24-bit image by opening the appropriate software, or maybe play a sound sample, or perhaps load a text file



One of many Configuration requesters that make DOpus your flexible friend.



Let Directory Opus take over your Workbench and directory functions. This is how I configure DOpus – yours could look completely different!

into your favourite editor – the choice is yours. If none of this appeals to you, then there's obviously no hope left for you.

As well as being able to run Workbench programs, DOpus can run ARexx programs, Batch files and any of a series of pre-programmed Directory Opus commands.

DOpus also includes full printer support and can search directories and text files for key words supplied by the user. It now has full support for AGA graphics files and also includes a comprehensive guide to DOS errors, for when your Amiga's misbehaving. One small negative point is that owners of versions of Directory Opus before v3.4 who are considering upgrading will be disappointed to find that they can't just copy their old config file across to v4 – the program has changed so radically that the old system no longer works, so the only thing to do is to configure it from scratch. Mind you, this is nowhere near as hard as it was with v3. Here's a handy tip:

use a screen grabber (such as GrabIFF) to grab your main screen layouts and refer to these grabs when you are configuring Directory Opus 4 – then you can set it up exactly like you had v3 and enjoy all the advantages of v4.

IT'S MAGIC

I've been trying to keep an eye on just how much I use Directory Opus 4 and I would estimate that it must be at least 50 or 60 times on an average day, sometimes much more. Now, that indicates to me just how useful this program really is. Never mind the latest Jackie Collins – this

is something you really won't be able to put down. If you want an eminently flexible, friendly, fast and easy-to-use multi-purpose disk utility, which of course you do, then look no further than Directory Opus 4 – it really is a gem. I don't know what you'll call yours, but I call mine magic! **AS**

REQUIREMENTS

Any Amiga with 1Mb RAM or more. Some functions are only available with higher releases of AmigaDOS.

SHOPPING LIST

Directory Opus 4 £64.95
By INOVAtronicz ☎ 0707 662861

From: Silica Systems, 1-4 The Mews,
Hatherley Road, Sidcup,
Kent DA14 4DX.
☎ 081 309 1111

CHECKOUT

DIRECTORY OPUS 4

Features ●●●●●
If a disk management function's not here, it's probably not worth having.

Documentation ●●●●●
Clear, concise and well presented.

Flexibility ●●●●●
Possibly the most flexible Amiga software I know – it's amazing how far it stretches.


Ease of use ●●●●○
Happiness is seldom more than a mouse-click away, but it takes experimentation to crack all of DOpus's diverse functions.

Value for money ●●●●○
Even at this price you'll find there's nothing to touch it, PD or commercial.

Overall ●●●●●
DOpus 4 is more powerful and easier to use than earlier versions, but maintains the excellence you'd expect. Strongly recommended for anyone who needs an effective disk management system.

PREMIUM BULK 3.5" DS/DD DISKS

25	11.49
50	20.99
100	37.99
200	71.99
250	88.99
500	173.99



ALL DISKS ARE FULLY GUARANTEED AND ARE COMPLETE WITH LABELS

3.5" SUPERIOR LOCKABLE DISK BOXES

Qty	100 Cap.	140 Cap.	Bank Box
1	4.49ea	6.49ea	9.95ea
2	4.39ea	6.39ea	9.75ea
4	4.19ea	6.19ea	9.50ea
6	3.99ea	5.99ea	9.25ea

3.5" PREMIUM DISKS WITH OUR BOXES

100 Cap. box + 50 3.5" DS/DD	24.99
100 Cap. box + 100 3.5" DS/DD	41.49
140 Cap. box + 100 3.5" DS/DD	43.99
90 Cap. Bank box + 50 3.5" DS/DD	29.99



SNAP COMPUTER SUPPLIES LTD

HOTLINE

0703 
457111

RIBBONS - POST FREE

Full Mark Brand	2 off	4 off
	PRICE EACH	
Citizen 120D/124D Swift 24	2.75	2.55
Citizen Swift 24 Colour	13.95*	
Panasonic KXP 1080/1123/1124	3.25	3.05
Star LC10/LC20	2.60	2.40
Star LC10-4 Colour	5.90	5.70
Star LC24-10/24-200	2.95	2.75
Star LC24-10 Colour	10.95*	
Star LC200	3.00	2.80
Star LC200 Colour	10.95*	
Star LC24-200 Colour	10.95*	
Ribbon re-ink	12.95	

COMPATIBLE INK JET REFILL

HP Deskjet 500 Double Refill	9.95
Canon BJ10E Double Refill	9.95

Minimum order - 2 ribbons, except those marked with an asterisk *

ACCESSORIES - POST FREE

Mouse Mat	2.99
Mouse Holder	2.99
Roll 1000 3.5 Disk Labels	8.99
Amiga A500/A600 dust cover	3.50
Phillips monitor cover	3.99
Star/Citizen/Panasonic 80 colour Printer cover	3.99

All products are subject to availability - All prices include VAT. Please add £3.50 p+p for disks and boxes. E&OE.



SNAP COMPUTER SUPPLIES LTD Fax: 0703 457222
Unit 16, The Sidings, Hound Rd, Netley Abbey, Southampton SO3 5QA



AMIGA REPAIRS

Repairs undertaken to Amiga 500 computers at £44.95 inclusive of parts, labour, VAT and return postage/packing

Commodore registered for full technical support

Computers repaired in the quickest possible time

All machines will be overhauled with a full soak-test to ensure optimum reliability

Entrust your machine to the experts, full 90 day warranty

Repairs to disk drive and keyboard also included (extra charge possible if found to need complete replacement)

Repairs to other Commodore systems undertaken - phone for details

Upgrades and expansions supplied and fitted - phone for details collection service available

£44.95

To take advantage of this exceptional offer, simply send or hand deliver your computer to our workshop complex, address details below, enclosing this advertisement-voucher, payment, fault description, return address, along with your daytime and evening telephone number and we will do the rest. Should you require Group 4 Security return delivery, simply add £5.00 to the repair charge.



WTS Electronics Ltd Chaul End Lane Luton Bedfordshire LU4 8EZ Tel 0582 491949 (6 lines)


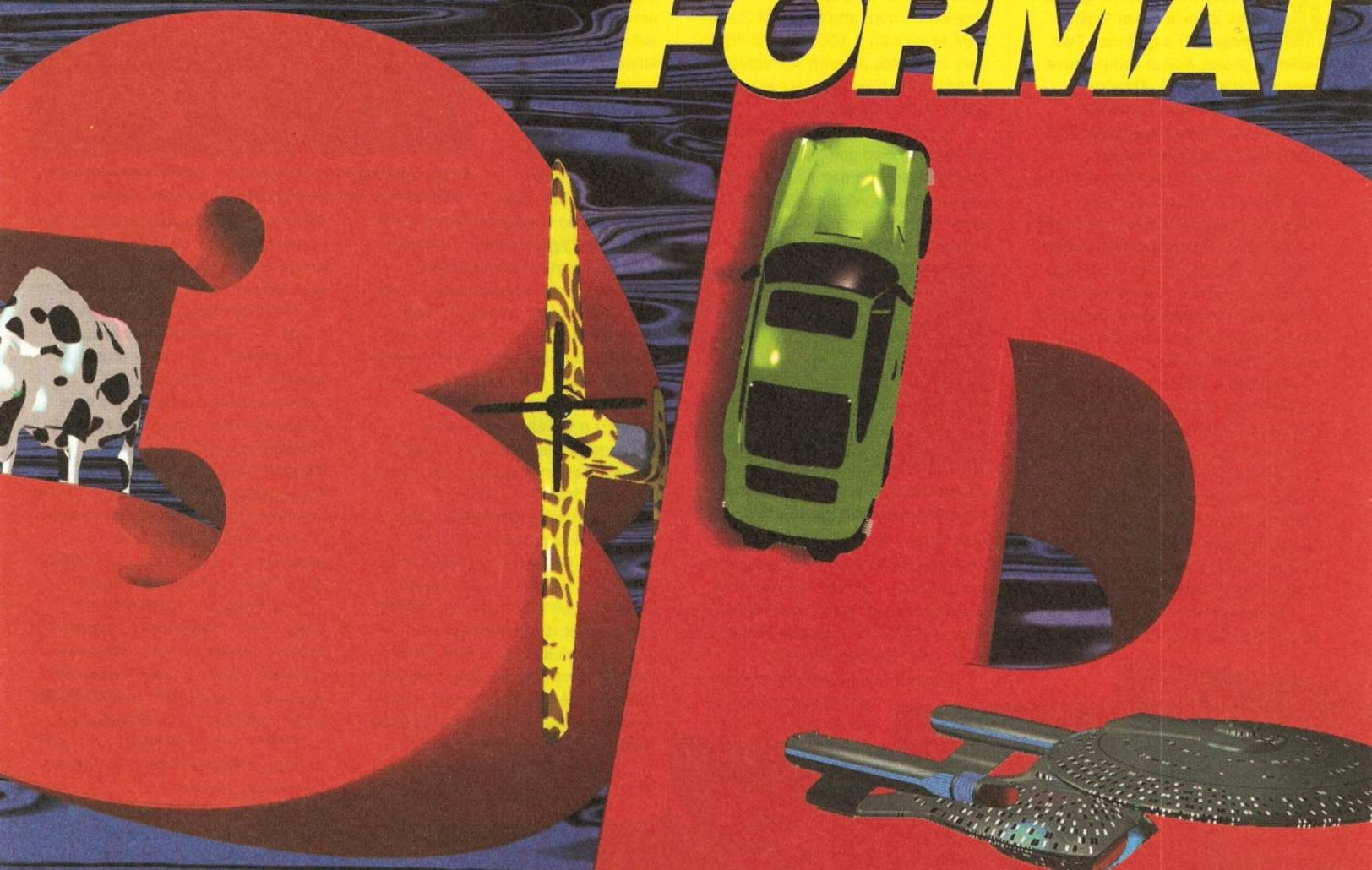
(We reserve the right to reject machines which, in our opinion, are beyond repair- Normal charge applies)

THE WORLD'S BEST-SELLING AMIGA

AMIGA FORMAT

SUE 49 ■ AUGUST 1993 ■ £3.25

On Sale
NOW!



Create new worlds

with our essential
guide to Amiga 3D

ACCELERATORS ten speed machines tried and rated.
PLUS: Syndicate, Lost Vikings, Gunship 2000, War in the Gulf, ICD Trifectas, SyQuest Drive.

Future
PUBLISHING
Your guarantee of value



Amigas on the box

Ever wanted to see your name in lights (well, at least in the credits of a TV programme)? Two Amiga artists will soon be on the ether.

Like the thought of making money with your Amiga, as this issue's cover feature (page 14) suggests? Two talented young Amiga artists have been doing just that. They've produced a series of top-class animations that are being used to illustrate a television feature.

Their work will soon be seen in a new series of arts programmes called *Opening Shot* being produced by the team responsible for London Weekend Television's long-running *South Bank Show*. The animations will be used to illustrate a feature on a new book by Terry Pratchett, the popular fantasy author.

The two artists are Simon Hough and Anthony Murray, both based in the West Midlands. They met about five years ago when they were both at Halesowen college. Simon was taking a computer course and Anthony studied art – but when it comes to producing graphics on the Amiga, they have learnt to share their skills effectively.

Anthony and Simon have long been impressed with the power of

A2000s. These they soon upgraded, adding a GVP G-Force 040 accelerator card and 12Mb of 32-bit RAM along with a 120Mb hard drive. They have also recently purchased an A1200 to give them access to the power of the AA chipset.

To market their skills they have set up their own company, now trading under the name of Crystal Haze Graphics. An important break came when Simon noticed a magazine article on a chap called



Crystal Haze Graphics – not to be confused with that game show...

Matt Black. Matt was on the lookout for someone to produce graphics for a music video he was involved with, so Anthony and Simon sent him a disk containing a selection of their work – and they got the job.

It was through this association with Matt that Simon and Anthony were to

contract, they had only two weeks to provide Gerald with a set of finished animations that could be edited into the programme. The brief that they were given to work with was this. In Terry Pratchett's new book *Only you can save mankind (OYCSM)* the central figure, Johnny, is caught inside a futuristic shoot-'em-up computer game which has the same title as the book. Johnny is required to do battle with hordes of hostile alien spaceships and, unsurprisingly enough, save mankind. The task for Crystal Haze Graphics was to produce a series of simulated sequences that would give viewers the impression that they were seeing the game from the "inside".

As a starting point Simon and Anthony were provided with the scripts for the show, and their first job was to draw up a "storyboard" detailing their ideas for the *OYCSM* game – that is, a sequence of scenes in sketch form. This means that ideas can be developed with the client before lots of time and effort have to be invested in producing the final broadcast-quality graphics.

With the storyboards approved, they could now move to the next



As you see opponents explode in front of your cockpit, you'll believe you're really inside a shoot-'em-up.

DPaint IV was employed for painting up the cockpit or front panel of the game, and they also needed to use the facilities in *Art Department Pro* to convert their files to the correct format for delivery to the client.

Obviously there were a number of problems that they had to overcome before they arrived at a finished version. Anthony says that perhaps the hardest part was designing realistic-looking explosions for a spaceship disintegrating. At one point they had to "downgrade" some of their work, by using less 3D rendering, to give more of an arcade game "feel" to the final product.

Both director Gerald Fox and author Terry Pratchett are impressed with the finished results. When we contacted Terry to ask what he felt about the visualisation of his *OYCSM* game that Simon and Anthony had produced, he commented: "I'm quite amazed with what they were able to produce in the time."

You'll be able to judge for yourself if you make sure that you catch the edition of *Opening Shot*

A sequence from the finished animation you'll be seeing on your TV screen.

the Amiga's graphic capabilities. Both had bought A500s about five years ago before deciding that their interests in producing high-quality graphics justified more powerful machines. They went ahead and acquired two

get their commission with LWT. Matt happened to meet up with Gerald Fox, the director of the *Opening Shot* series, who was trying


to find someone to produce a set of "computer-like images" to run with their feature on Terry Pratchett and his latest book. Matt recommended Simon and Anthony. Naturally they were very interested – television is an ideal medium for an animator's work.

After agreeing a

stage – turning the collection of simple sketches into the high-class Amiga graphics that will be seen during the programme. The main software they chose for doing this was *Real 3D*. Using *Real 3D* they were able to draw up the collection of objects (spaceships and the like) that are to appear on the game's "display" and plot the paths along which these objects will be moving in the final version of the animation.

They did require some other software in the course of the project.

scheduled for broadcast on ITV on Saturday 4 September – check the time in your local listings. If you miss it or forget to set your video, there will be a repeat on Channel 4 – unless they're re-running the Grand National or something... – but it hasn't yet been scheduled. **AS**



The preliminary work included the design of graphic elements like spaceships – all done on Amigas!

HOLD THE BIBLE

Having just bought a Commodore A570 CDTV for my Amiga 500 Plus, and being very pleased with it, I was amazed to find that there was no catalogue listing the CD titles which are available. Now come on – if you want people to buy this add-on you've got to show what is available in disc form. Couldn't you print a list of discs available every month or so?

Also, while I am having my say, we are told that these discs can hold the equivalent of 600 floppies. If so, why is it that I have three floppies that hold the Bible, and if I buy a CDTV disc of the Bible I'll be left with the equivalent of 577 floppies worth of wasted space?

Peter H Downes
Worcester

If you give a company called Capri a ring on ☎ 0628 891022, they'll happily send you a full catalogue of the available CDTV titles. They have just announced that they are to stock every CDTV title available.

We'll happily print a full list of titles in *Amiga Shopper*... if more people ask for it. I'm not sure there's much call for such a list, myself. However, rest assured that we'll continue to review what new software does emerge for the machine.

As for your Bible quibble, I don't think it's incumbent on developers to completely fill a CD. CDs have a large capacity, sure, and that's the medium's greatest asset, but if the application they're being used for doesn't need all that space then there is no sense in just filling it.

CARD IS A GODSEND

A couple of years ago I bought an Amiga 1500 and, since I wanted to use it for video titling, I also bought a Commodore 2300 genlock for £75. Why has your magazine never reviewed this genlock?

For anyone with an A2000/1500 this card is a godsend. Apart from being a genlock, it provides a second RGB port, which enables the parallel port to be used with peripherals such as Rombo's *Vidi Amiga* (how come your reviews have never mentioned that *Vidi* cannot be used on the A2000/1500 because it obstructs the RGB port?), you get a pretty good colour composite video output which enables you to connect your machine to a TV set or video recorder and you don't have to find room for an extra box on your desktop.

On the subject of video, it might be worth mentioning that a lot of the new AGA graphics modes are absolutely useless for home video work because you can't record them on domestic equipment! Basically, if you need a multisync monitor to view a graphics mode, it can't be used. Professionals may be able to make use of these high resolutions, but not home users.

Regarding Jason Dilling's letter, "In Effect, Unfinished" in last month's issue, I wonder if he has used any PC software recently? **Windows 3.1 is still one of the most unstable programs I have ever come across. It tends to crash at the slightest provocation. Unfortunately for the user, bug-ridden software is the norm, especially upon its initial release. This doesn't mean that this**

Talking Shop

Welcome to the Amiga world's liveliest letters page – where you get the chance to speak your mind. To join your host, the editor, Cliff Ramshaw, all you have to do is send your missive to: "Talking Shop", *Amiga Shopper*, 30 Monmouth Street, Bath, Avon BA1 2BW. Get to it!...

is acceptable, just that you have to grit your teeth and live with it.

Kevin F Stubbs
Warrington

The Commodore 2300 genlock was released some time before our magazine was launched, and, it not being the best of genlocks, we haven't seen the value in reviewing it retrospectively.

You should be able to get *Vidi Amiga* to work without blocking your ordinary RGB port – Rombo (☎ 0506 466601) supply a parallel port adaptor cable for A2000/1500 owners.

THE OBLIGATORY £600

I've been thinking about upgrading my A1500 and was prepared to outlay the obligatory £600 on a "basic" accelerator, but now, with the release of the A1200 and A4000-030, we are in a completely different situation. I expected to see GVP reducing the price of their entry-level kit to around £200. What dismay! How can they possibly justify charging £700 for an '030 and 4Mb? Comparing this to the price of an A4000-030, it means my current system (A1500 with 3Mb RAM and 52Mb hard disk) has effectively dropped in value to £200, and even with the accelerator it would be missing AGA graphics.

So come on, GVP and the rest! Why should consumers be forced to absorb the cost of new technology by seeing their kit lose £500 in value every time Commodore invent a new number? Upgrades must drop in price, or you may end up with a worthless accelerator mountain.

Ian McNeill
Carnoustie

£25 WINNER ★ £25 WINNER

I just had to write to thank you for the article on modifying the A500 to 1Mb of Chip RAM [AS 27]. For a month before I had been ringing repair shops for this information and the amount the modification is likely to cost. I have been quoted as much as £70 by one repairer. I was beginning to wonder what my next move would be when my July issue of *Amiga Shopper* dropped through the letterbox and solved all my problems. Thanks to your explicit text and pictures I was able to complete the modification successfully in about an hour. Pity about the colour registration on the diagrams – I think you should have a word with the printers about that.

I wish you would run a postal readers' reply service for problems. I am sure that everyone would be prepared to pay for this with a standard charge to cover costs. I

wrote in to you with a hard disk problem in January and haven't seen it in *Amiga Answers* yet. You could still answer a selected number of problems of general interest within the pages of the magazine.

I presume that you will be printing a letter of apology for the misprint on page 41 of the July issue. A £12 increase in subscription charge! Drop the cover disk, print the magazine in black and white on toilet paper if you must, but don't kill yourselves off. The magazine is good, but not worth a £12 increase.

Alan Kendall
Bristol

Ah, a satisfied customer! As you say, the colour registration was slightly out. We've had a word with our printers, and everything should be hunky-dory from now on.

Sadly, a postal help service is unfeasible. Aside from anything else, we print the answers in the magazine so that many readers can benefit from each solution. Sorry about the delay in replying to your hard disk query – there has been something of a backlog, which is just about cleared now, putting us in a position to provide a much quicker service.

I'm afraid the new subscription price is not a misprint, but at least you've got a chance to take out a subscription at the old price. The cost of producing the magazine has gone up, and the money we're making from advertising is going down. We have to up the price of the magazine to keep it profitable. This issue costs £1.95; future issues with disks will cost £2.95. The rise in subscription price simply reflects the rise in cover price. It's unfortunate, but necessary.

I see your point, Ian, but I think your maths is a tad confused. You're forgetting that with your proposed expansion you'd have 3Mb more memory than a new A4000-030. To give you an idea of how expensive RAM is, Commodore have been forced to release the A4000-030 for £999 with only 2Mb of RAM rather than the planned 4Mb. So in fact you'd end up with 5Mb more than an A4000-030 owner.

What do other readers think? Should third-party manufacturers be expected to make up for equipment devaluation due to Commodore's pricing policies? **AS**

Take control of OctaMED

Last month we saw the basic concepts behind *OctaMED* and how to record and play some music with it. (If you missed that issue, with *OctaMED* on the cover disk, turn to page 116.) This month we're going to delve a bit deeper and look at some of the powerful controls available to you in *OctaMED*.

To start, first boot up *OctaMED* and do as we did last month – load the demo song *Esc2Heaven*, found in the **Demos** drawer of the *OctaMED* disk. Now go to the MISC panel and select CLEAR SONG ONLY followed by CONFIRM. Press N to answer No to the question "Flush Unused Instruments?" Now once again we have just the instruments from the demo song without the song itself.

The first shortcut we can take is to put together a drum kit. In last month's tutorial it was kind of fiddly to enter drum parts because each part of the kit was entered into its own track and we had to keep changing the sample we were playing. It's sometimes good to keep the independent drum parts separate so that you can keep track of what's going on, but often you don't want the kit taking up extra tracks. So, here's how to put together a drum kit to make life a lot easier in future.

First we're going to enter all the samples that will form the drum kit into a track. Choose the Bass Drum sample on the status panel (05 BassDrum.u20), move the cursor to the top of the first track (Track 0), make sure that **Edit** is turned on (the fastest way is to click on the little E in the status panel to highlight it)

After last month's look at how to get started with *OctaMED*, Tim Tucker is back with more tips and advice on how to get the most out of the program.

sample in the status panel (06 SnareDrum.u20) and press the key [P] on the Amiga keyboard to enter the snare drum. Line 001 should read E-3 6000. Choose the tom drum sample (07 TomDrum.u20) and press keys [P] then [Y] then [W]. The next three lines should read:

E-3 7000
A-2 7000
D-2 7000


Select the closed hi-hat sample (08 CloseHiHat.u20), press the [P] key on the Amiga keyboard to enter the note E-3 8000, and finally select sample 09 OpenHiHat.u20 and press the [P] key to enter the note E-3 9000. If you play this block it sounds like a drummer hitting every drum on his kit in succession – not much use yet, but now we can start assigning the drums to their own individual keys.

First turn **Edit** off (click on the E in the status bar to de-select it) and move the cursor back to the top of the track, onto the bass drum note. Then click on EDIT to bring up the Edit panel. On the right hand side of the panel you'll see the number 0 in

this case, holding down Shift and pressing the number 1 key (on the main keyboard, *not* the numeric keypad) will now play the bass drum. To assign the snare drum, move the cursor to the next line (001), click on the arrow in the edit panel so that the box reads 2 and click on PICK: NOTE to store the preset. Now holding down Shift and pressing the number 2 key will play the snare

us, so click on the gadget **H > B** and it will be displayed correctly from now on. If you don't like the little man on the end of the pointer, and you'd prefer a normal Workbench style pointer, click on the gadget **JUMP: OFF**. You can also change the screen colours from here. Now click on **SAVE PREFS**, so all these presets load every time you boot *OctaMED*.

The drum kit assignments we



The CHORD function enables you to space a chord out over more than one track, one note per track.. Here we've put a D minor chord in tracks 1 to 3.

drum. Assign the rest of the drum kit the same way, and you should finish up with these assignments:


- Shift + 1 – Bass drum
- Shift + 2 – Snare drum
- Shift + 3 – High Tom
- Shift + 4 – Mid Tom
- Shift + 5 – Low Tom
- Shift + 6 – Closed Hi-Hat
- Shift + 7 – Open Hi-Hat

From now on, entering drum patterns is a lot easier, because you don't have to keep changing the sample for each part. Don't worry, you don't have to go through this procedure every time you load up the program. You can save the assignments as part of the default settings which are loaded whenever you boot *OctaMED*. Let's do that now and look at what else we can save as defaults.

Click on MISC to bring up the **Miscellaneous** panel, which is where you save your preferences. You may have noticed while playing around with *OctaMED* that whenever you play the note B it's displayed as an H. This is because some European countries call the note by that name. However, B makes more sense to

made will also be saved, but the samples themselves won't be loaded. You'll have to load the drum samples in the same place every time, or the assigned keys won't play them. For example, if instead of loading a bass drum as instrument number 05 you load a guitar, pressing Shift + 1 will play the note G-2 on the guitar. The best thing to do is clear track 1 of the notes you entered earlier and save the current set-up as a dummy song called **Default**, so that all the instruments will be loaded in the right place and you can just begin recording music straight away. This saves having to load the demo file every time and clearing the tracks of notes.

Now let's enter a drum part using the assigned keys. First we need to remove the drum sounds which we entered to assign the keys in the first place. Make sure that the cursor is still somewhere in the first track, click on RANGE to bring up the **Range** panel, select the **SELECT TRACK** gadget and then click on **CLEAR**. Move the cursor to the top of track one, ensure that **Space** is



This is how the screen should look after you've entered the separate drum samples. You can then create a drum kit using these sounds.

and **Space** is off (if it is on, click on the SP in the status panel to turn it off – it should not be highlighted). Now press the key [T] on the Amiga keyboard to input one note of the bass drum. The first line (line 000) of the first track should now have the entry G-2 5000 and the cursor should have moved down to the next line (001).

Now choose the snare drum


a box with two arrows beneath it. Click on the right arrow to change the number to 1, then click on the gadget PICK: NOTE underneath the arrows. You should see some numbers and letters entered into the box next to the number.

What you have done is assign the note and sample under the Shifted number key indicated – in

turned off and hold down the Shift key all the time while entering the following key sequence on the main keyboard (not the numeric keypad):

- 1 6 7 6
- 2 6 7 6
- 1 2 7 6
- 2 6 7 6

(We've shown the key sequence in groups of four here for convenience



Creating chords, or more accurately Arpeggios, in one track of OctaMED. Track 1 contains the commands necessary to produce the effect.

when you're typing them in.) This should take you up to line 015. Select the entered notes by holding down the right mouse button and dragging from line 000 to line 015, click on **COPY** in the **Range** panel, move the cursor to line 016 and click on **PASTE** in the **Range** panel. Now move the cursor to line 032 and click on **PASTE**, and finally move the cursor to line 048 and click **PASTE** again. You've now filled the track with the drum pattern, and not only was it quicker, it's also only taken up only one track, not four. This leaves the remaining tracks free for other instruments, but it does mean that you can't have more than one drum playing at a time. However, click on **PLAY BLOCK** in the **Play** panel and you should hear that it sounds fine if you arrange the pattern carefully, and it actually gives the impression of constant hi-hats and so on.

CHORDS

So far we've only entered monophonic lines into OctaMED – that is, parts which only play one note at a time. However, there is a

facility which enables you to enter chords straight into the program. A chord is a group of notes, most often three, which are played at the same time to produce harmony. Let's now use the remaining three tracks to see how chords are entered.

The **Range** panel is where all the parameters for entering chords can be accessed, so click on the **RANGE**

gadget to display it. A chord is spread across a number of tracks, with one note per track, so the first thing to do is to select the tracks using the track number gadgets in the row across the top of the panel. First click on the **CLR** gadget at the end of the row to get rid of any previous selections, then select the **1, 2** and **3** gadgets. This enables us to enter a note each into tracks 1 to 3 to create three-note chords. Next, click on the gadget marked **CHORD** to enter **Chord mode** (there is a gadget marked **CHRD** on the status panel which does the same thing).

Choose sample 03 E.Guitar1 on the status panel and move the cursor to the top of the second track (Track 1) and press the [Q] key. While still holding the [Q] key, press and hold the [E] key, and finally with both the [Q] and [E] keys still held down press the [T] key. Now let go of all three keys. With each key press you will have seen the cursor skip to the same line in the next track, and you should end up with a chord of C major across tracks 1 to 3. Play the Block to hear the effect.

Move the cursor down to line 008, press and hold the keys [W], [R] and [Y], then move the cursor to line 010 and do the same again. Move the cursor down to line 016 and press and hold the keys [T], [U] and [O], then move the cursor to line 018 and do the same again. Move the cursor down to line 026, press and hold the keys [T], [U] and [O]. Move the cursor to line 028, press and hold the keys [R], [Y] and [I]. Finally, move the cursor down to line 030 and press and hold the keys [T], [U] and [O] again. Play the Block to hear the chord progression. It only takes up half the block, so we need to do some more copy-and-pasting to fill the block. Using the right mouse button, drag-select all three tracks from line 000 to line 030 (you can drag horizontally as well as vertically, remember). Click on **COPY** in the **Range** panel, move the cursor back to the second track (Track 1) to line 032 and click on **PASTE**. Now listen to the block again to hear the drum track and chords together.

There is a way of creating chords in OctaMED using only one track. This has the obvious advantage of freeing up the other tracks for other

As always, the first command is numbered 0, so the command number doesn't need entering (it's set to 0 automatically when you enter the note). All you need to enter are the data bytes, which indicate the other notes which will form the arpeggio. There are three notes to an arpeggio – the first is the note actually entered, the second is a pitch of however many semi-tones up you stipulate in the first data byte, and the third is a pitch of however many semi-tones up you stipulate in the second data byte.


To illustrate, let's create the chord of C major. This consists of the notes C, E and G. Here's how we'd create this in OctaMED:

C - 3 1 0 4 7

| \ |

0 = Arpeggio \ | data bytes

C-3 is the original tone. The first data byte has a value of 4, indicating that the second tone will be four semi-tones higher than that – which is E-3. The second data byte has a value of 7, so the third tone will be seven semi-tones higher than the original note, which gives G-3. Thus we have a chord of C major. Just putting the



The Block editor is not the easiest way to see at a glance what chords are being played, so you can use the Notation editor to view the chord sequence.

instruments, but the resulting chord is not as smooth as with the method just described. The way it works is by using the player commands and effects settings.

If you look at any note entered in OctaMED you'll see that it's presented in this form:

C-3 1 0 0 0

| \ |

command number \ | data byte

C-3 is the note itself, 1 is the sample number, and the other three numbers are the command number and data bytes. The command number indicates which effect you're applying to the note, the data bytes give values for that command, and you enter the values by moving the cursor to the relevant field and typing them in. The effects available range from pitch slides to vibrato and volume effects, but for now let's look at the first, arpeggio. This changes the pitch of the note very quickly – six times during each note in fact. The change is so quick that it's perceived as a simultaneous chord.

values on the first note would produce such a short chord that the effect would not be properly heard, so you need to extend the chord for a longer time. You don't need to enter the note and sample number details again, just the data bytes.

Try an example using the Brass sound, 01 JPBrass2.u20. To make a chord last two beats, enter this (press the key I to get the note C-3):

C-3 1047

— 0047

— 0047

— 0047

— 0047

— 0047

The warbling effect you hear is due to the pitch changing so quickly. Here's a list of data byte values for the different chord types:

Major chord – 047

Minor chord – 037

Diminished chord – 036

Augmented chord – 048

Sus 4 chord – 057

Next month we'll look at some more of OctaMED's many functions. **AS**

SOME HANDY KEYBOARD SHORTCUTS

PLAY SHORTCUTS

- Spacebar** – Stop playing
- Alt + Shift + Spacebar** – Play song
- Shift + Spacebar** – Continue song
- Alt + Spacebar** – Continue block
- There is no short cut for Play Block

EDIT SHORTCUTS

- DEL** – Delete the note or number under cursor
- Shift + DEL** – Delete the note and the command numbers
- Alt + DEL** – Delete only the command numbers
- Backspace** – Deletes the note and moves following notes up
- Shift + Backspace** – Inserts an

- empty note slot
- Alt + Backspace** – Deletes the current track
- Alt + Shift + Backspace** – Inserts a new track
- Shift + Cursor up** – Previous block
- Shift + Cursor down** – Next block
- Shift + Cursor left** – Previous sample
- Shift + Cursor right** – Next sample
- Left + Alt + Cursor up** – First block
- Left + Alt + Cursor down** – Last block
- Alt + Cursor left** – Moves the cursor to previous track
- Alt-Cursor right** – Moves the cursor to next track

Make music on a budget

FUTURE MUSIC

You and your computer can make amazing sounds, without burning a hole in your wallet.

This month *Future Music*, Britain's best-selling music technology magazine, shows you how it's done.

Plus...

- ◆ Utah Saints – their chart-storming, sample-mangling secrets revealed.
- ◆ Evelyn Glennie – the world's top percussionist and her dream studio.
- ◆ Technosound Turbo 2 – the low-down on the latest sampling package.
- ◆ All the latest music software and high-tech hardware reviewed.

FM 10 is at your newsagent on 15 June – don't miss it!



Window SHOPPER

In the shop window this month: a fascinatingly varied selection of Amiga-related goodies, including a book, a video, a CD and a mouse.

APPROACHING ZERO

Authors: Bryan Clough & Paul Mungo
ISBN: 0-571-16813-2
Publisher: Faber & Faber
Price: £4.99 (paperback)

Enter the midnight world of computer hacking – perhaps the most anonymous of “white collar” crimes – as Clough and Mungo lucidly describe the practices of phreaking, dumpster diving, social engineering, war dialling and other methods employed by the digital burglar to force entry to computer systems around the world.

This book is likely to become the seminal work on this subject – required reading for everyone from security managers at large computer installations to psychology students who want an understanding of the Jekyll-and-Hyde personality of the high-tech criminal. Its style is concise and well-written, so it will also appeal to the casual reader who has a

passing interest in the history of computer fraud.

PHREAKING THE PHONE COMPANIES

Approaching Zero starts by taking a look at “phreaking” – a term coined in the States in the late ‘50s for the first hackers who attacked the phone system to obtain free calls. When ingenious young men – hackers tend to be almost exclusively young and male – first employed their talents in this direction they found that the billing system could be switched off by a 2,600 Hertz tone (when the phone is hung up, the released line emits a tone at this frequency to signal that the call is finished). Armed with this information, phreakers found that they could get a free phone call just by whistling. Those phreakers without the ability to whistle in perfect pitch had to wait until the 1960s, when Quaker Oats gave away a cheap kiddies’ whistle in a breakfast cereal that happened to produce a 2,600 Hertz tone.

Defrauding the US phone system became an even more popular pastime towards the end of the ‘60s when “Ma Bell” – the then-

monopolistic Bell

Telephone Company, now broken up into the “Baby Bells” – began updating their network to work by tone-dialling. Tone dialling is the use of musical notes to represent the different numbers (and function keys) on the telephone key pad, as distinct from the stream of clicks that were used with the older Strowger manual exchanges.

Soon after these new tones became commonplace, American phreakers

discovered that they could duplicate the sounds using a device that became known as an “MF’er” – a multi-frequency tone generator. With these “MF’ers” or “Blue Boxes” (the first of these devices discovered by the phone company was in a blue box) phreakers could dial up 1-800 numbers – free numbers like the UK’s 0800 ones – and then route calls anywhere in the world for nothing using the “MF’er” to provide the tone signals.

The next generation of phreakers soon adopted more sophisticated methods of “attaching” the phone company as they discovered that it was possible to break into the exchange computers responsible for call routing and billing – “switches” as they are termed in the jargon. This turned out to be trivially easy – switches have spare lines, or service ports that are there to allow access to the system by telephone company engineers for running test and repair programs. Phreakers uncovered these numbers by a variety of techniques, the simplest being “dumpster diving” – scavenging through telephone exchange rubbish bins looking for discarded technical literature and printouts from test procedures. Other tricks in their armoury include “war dialling” and “social engineering”. War dialling utilises the wonderful brute force skills of computers – simply program a computer attached to a modem to wade through all the permutations of phone numbers and keep a record of those that are answered by a computer tone. Social engineering requires the talents of the con artist, the “mark” being the person at the end of a phone line from whom you’re trying to extract confidential information – such as unlisted dial-up numbers for an exchange switch.

Once a phreaker has gained access to a switch he can reprogram it for his own purposes. This was made easier by the fact that all of these switches were programmed in UNIX (a very user-friendly and well-documented operating system developed by AT&T, Ma Bell’s parent company).

While phreaking may appear to some to be a relatively innocuous pastime – apart of course from the fraud that’s being perpetrated on the phone company – the potential for disaster is enormous: just imagine a

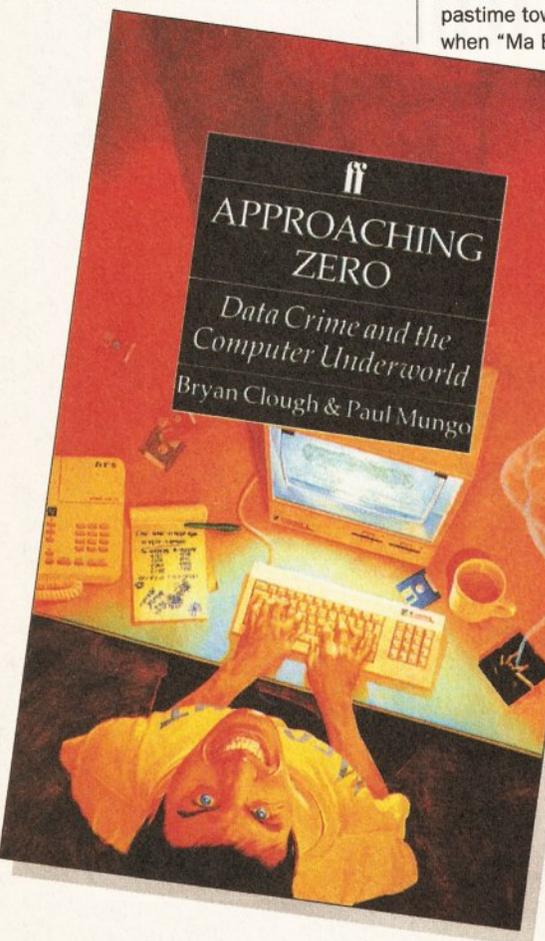
city deprived of the telephone for hours or even days – no emergency calls, nothing. In 1989 a hacker attached switches in three US cities – Atlanta, Georgia; Denver, Colorado; and Newark, New Jersey – and this apocalyptic vision almost came true. He had planted “logic bombs” (damaging programs set to “explode” on a particular date or when a certain instruction is processed) in the three switches. These were triggered to “detonate” on 4th July. Luckily they were tracked down and “defused” before the event – but only at significant cost. The companies had to deploy 42 senior technical staff working round-the-clock for five days checking the software on all the switches in the country.

HACKING INTO MAINFRAMES

One of the most common popular images of computer hacking comes from the ‘80s film *War Games*. Clough and Mungo firmly debunk these “film script scenarios”, but the catalogue of real-life incidents that they report is almost as frightening.

When mainframe computers are shipped by the manufacturers, they come with passwords already set in the system software. Many users never bother to change these default settings, thereby leaving the machine vulnerable to anyone with access to the system literature. Even when passwords are changed they are often altered to names that an experienced hacker can quickly guess. The authors reveal that in London bank dealing rooms “Porsche” and “sex” are uncommonly popular. I used to access a large system (legitimately of course) on which System Manager status – the highest security level – could be obtained by typing “manager” at the ID prompt and “wolves” when the password was requested. The System Manager was a keen follower of Wolverhampton Wanderers Football Club.

Perhaps the most disturbing revelation in the book is the amazing security lapse that Digital Equipment made with the VMS operating system shipped with its VAX computers. Until 1986 it was possible to gain access to any VAX running VMS without even having to guess the correct identifiers. If an invalid ID was entered an error message would be



The inside story of sad individuals like this poor mad hacker...

displayed – standard practice – but simply pressing Return would take the user on to the password prompt. Entering a wrong password would produce a further error message, but pressing Return would again bypass the security system, leaving the machine open to any user! VAX mainframes are widely used for the most sensitive military applications.

VIRUSES AND NASTIES

The problem of viruses is also dealt with in *Approaching Zero*. As with the other subjects in the book, Clough and Mungo manage to deal sensibly with the issues while avoiding the hype that fogs much of the media reporting of this important area.

The concept of computer viruses isn't new – it was first foreseen by

John van Neumann, the "father" of the digital computer, back in 1948. He was interested in what was then thought of as electronically-created artificial life, which he called *automata*. There are now a number of differentiated terms for these automata – viruses, worms, trojans and bombs. The book makes clear the

distinctions and then goes on to detail some of the most dramatic examples of viral attack.

Amiga Shopper Verdict: Simply the most comprehensive, best-written book available on hacking and its associated topics. If you want to be clued up on this important area, make sure you read it.

HISTORY OF THE AMIGA VIDEO


Price: £8.99
From: Burgess Video Group
☎ 0874 611633

The Burgess Video Group are currently marketing a range of videos about aspects of the Amiga and the applications which run on the machine. Many of these videos originate from the States, where the medium is a popular teaching tool. Indeed, this video was produced in conjunction with *Amiga World*, an American Amiga magazine.

This 45-minute video deals with

the history surrounding the design of the original A500. Drawing heavily on "home movie" footage shot at the time, and largely narrated by those associated with the project, it provides an absorbing if somewhat superficial overview of the development of "Lorraine" – the design team's code name for the original Amiga.

History of the Amiga contains a variety of compelling anecdotes and snippets of trivia. For example, the name Amiga is the feminine form of the Spanish word for friend, "Amigo", so your computer's name actually means "girlfriend". It's also curious to learn that the idea for the "Guru meditation" messages was borrowed from the Apple Mac's



Trivia and tall tales from the days when the Amiga was just a project called "Lorraine".

"bomb" symbol. Interesting revelations are provided about the negotiations between the design team, Atari and Commodore as to which company would end up owning the rights to the machine. Some of the less valuable tales cover which member of the team used to insist on wearing fluffy carpet slippers and who would bring their dog into the office.

Amiga Shopper Verdict: There's not an enormous amount of information in the video, but it does make for an entertaining view.


PANDORA'S CD

Price: £4.99
From: Optonica Ltd
☎ 0455 558282

If you've got either a CDTV or a CD ROM drive, then you really ought to splash out a fiver on *Pandora's CD* from Optonica. It is an excellent demonstration of the power and versatility of multimedia and features excerpts from a range of real-life applications. These include a point-of-sale demonstration from retailers Mega Mart; an interactive guide to the wonders of Milton Keynes; an audio-visual presentation on safety

from the nuclear industry; an educational package titled *Exploring the Senses* and a counting program called *Play School*.

Now, while all of these demos are fun to play around with (*gasp* at the delights of Milton Keynes! *Smirk*



The marvels of interactive multimedia: "Would you like a boiled sweet, little boy? Yes? No?"

at the demonstration of a geiger counter), the main benefit you'll derive from your £5 investment is the extensive library of clip art, photo images, textures and sound-effect samples supplied. These can all be freely distributed – so you can use them in your own programs, although you have to remember to give Optonica a copyright credit. The only thing that you can't do with the images and samples from the disc is bundle them up and distribute them as part of another collection.

The selection of clip art contains some 2,000 brushes, classified under 11 topics ranging from finance to food and science to sport. These are all stored in IFF form. On the CD you'll also find 100 diverse photo images – anything from a child riding

on the back of a lion to soldiers marching. A further library provides you with a range of texture patterns, both natural and man-made, which make useful backgrounds for your own designs.

Finally, *Pandora's CD* contains a wide selection of sound-effect samples – some more realistic than others. Included is everything from car crashes to coins dropping and glass breaking to gun shots. These effects are stored in 8SVX IFF format.

Amiga Shopper Verdict: Two packages in one – an excellent tour of the flexibility of a range of multimedia applications, plus a generous bundle of useful clip art and sound samples – and all at a bargain price.

GASTEINER OPTO-MECHANICAL MOUSE

Price: £14.95
From: Gasteiner Technologies Ltd
☎ 081 365 1151

You know the mouse Commodore supplied with your Amiga? Well, have you ever thought that when you're using it you'd be a lot more comfortable if you were also equipped with square hands?

By any standards the ergonomics of the original Amiga mouse were poor – a brick with buttons seems a fair description – although the mice that are now shipped with the A1200 and A600



If you build a better mousetrap, somebody once said, the world will beat a path to your door. If you want a better mouse, go out and buy one. Simple.

are a considerable improvement.

If you have found this a problem, or just felt like a change, then it's high time you considered getting a better mouse – and you may well find that a new mouse recently released by Gasteiner Technologies fits the bill exactly. It's shaped to fit comfortably in the palm of the hand, and the mouse buttons utilise micro-switches – which means that they are super-sensitive. The left button – the most frequently used – is larger than the right and has a ribbed texture, so you can feel when your finger is resting on it.

Amiga Shopper Verdict: This isn't the cheapest mouse on the market – but you wouldn't expect it to be, because it's one of the best. **A5**

Dealing with devices

Getting back to basics, Mark Smiddy takes a close look at those devious aspects of AmigaDOS known as devices.

Much of the AmigaDOS literature you'll encounter will contain references to volume names, devices and possibly directory assignments too. This may apply to installation programs and file requesters: the Kickstart 2 standard file requester is a good example. It's confusing – so over the next two months, I'll be taking a look at the device interface from the ground up.

The basic syntax (or grammar) for any device is constructed from a name – one or more letters – followed by a colon (:). Here are a few possible examples: "MyDisk:", "Workbench 2.0:", "DEVS:", "PRT:", "DFO:" – the list could go on and on. Assignments, volumes and devices have one thing in common – they must all obey a rigid set of rules. We'll take a look at the mechanics of how that works shortly, but let's consider for a moment the reasoning

behind this philosophy.

The easy answer is simplicity. How could you send some information to a printer, a modem and a file unless all these vastly different pieces of hardware conformed to a simple and broadly uniform protocol? If they didn't, you would have to memorise a different set of rules for each of the many different devices.

The same "byte" (piece of information) passes along a totally different hardware route to get to its destination. The byte sent to the modem is passed along, quite unmolested, to a special chip which slices it into eight little bits, then spits it out down two wires to the modem. The same byte, sent to the printer, is checked to see if it introduces a translation string and processed accordingly before being shoved down eight wires to the parallel printer. Finally, the byte sent to the disk drive is hacked into little

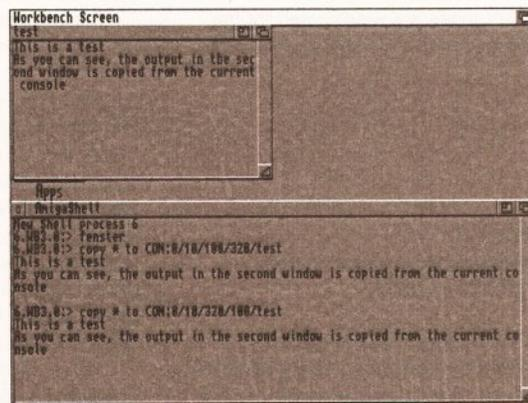
Note: the symbol  in listings means do not type a return – the line is simply too long for our narrow columns

(MFM) before being packed off to the disk drive along with 11,263 of its cousins – and all that goes down a high-speed serial link.

As you can see, there's a lot more going on under the hood than a casual glance might suggest. Devices provide the common ground that's easily accessible from user level. Similarly, you don't need to know where a file is stored on disk – or even in which directory it is located; all you need to know is that it is in the right place: logical directory assignments look after that.

GRASS ROOTS

At grass roots level, all devices, whether they be physical (some



Copying text from the current console to a user-defined file – in this case, in fact, a window.

bits and reassembled into a specially coded version

electronic interface) or logical (simulated in software), must support at least one of two (user-level) commands: **READ** or **WRITE**. To read from a device means you get something from it, whereas to write to a device means you send it something.

If this sounds obvious, consider that every time you type a letter in the Shell you are actually sending something to the console device (CON:) and the console is echoing the same thing back (writing to itself). The Shell in reality is a logical device based on an AmigaDOS process and an Intuition window. Intuition reads the input stream from the keyboard and converts that into keypresses. These are in turn read and interpreted by the Shell process and the appropriate actions taken. When you enter a command line and

AMIGADOS MASTERCLASS

Assignments are very handy if you want to access a directory deep in the hierarchy, but the convenience they offer comes at a price: the assignment has to be made every time you boot the machine. This doesn't matter too much if you can be bothered to edit the user-startup (or startup-sequence) but it does slow things down. Moreover, the assignment just adds to the already extensive list of directory assigns made by the machine and other software.

AmigaDOS release 2 provides a more manageable, and permanent, method which does not require the added effort of fiddling around with assigns. It also has the advantage

that a single file, rather than a complete directory, can be made available. The system is called "linking" and is managed with the **MAKELINK** command. You can use it like this:

```
1>MAKELINK Here 
SYS:Foo/Bar/There
```

The link, "Here" is made to the file "There" in the directory "SYS:/Foo/Bar". Now any software can access the file simply by using the link "Here". As far as the software is concerned there is no difference, since the filing system returns the information in the same manner. Links appear in directory

listings and "aware" file requesters, suffixed with "<hl>" to show that they are a hard link. It is not currently possible to read a link and find out where it goes, however.

HOW IT WORKS

When you create a link, you make a dummy file header (known as a link node) in the source directory which points to the location of the file. Link nodes are very small – just one block long – and there is no limit to the number of links you can have, provided that they are all on the same physical disk (or the same partition in the case of hard disks).

It is even possible to create a link to another link. In some cases

this may be quicker than attempting to link to the original file. However, the new link belongs to the "real" file and not the other link. This avoids chains where one link leads to another and that leads to another and so on. It also means you can move the original file from the disk, but it can still be accessed via its link nodes.

Currently, although the operating system has provision for "soft links" which are links across volumes (for example, assigning to a different disk or a different partition on a hard disk) this is not supported by the filing system. No doubt this will be corrected in some future release.

press [Return], the command is handed over to a function in the AmigaDOS ROM library.

Now imagine you are loading a file from disk. Disk devices support **READ**, **WRITE** and extra commands such as **SEEK**. This allows AmigaDOS to locate any position in the file. For example, if a file is 1,000 bytes long, byte number 42 could be located with one **SEEK** command. The device driver (the software controlling the mechanism) is responsible for locating that particular byte no matter where it happens to be stored on the physical (or, for RAM disks, simulated) media. As far as the receiving software is concerned, the byte is returned just as if it were typed at the keyboard.

The Shell behaves like a very large buffered file. (If you understand such things, you can think of it as a database where every command line

is a single record.) The file is opened when the Shell window opens, and closes when the Shell's window closes. From AmigaDOS 2 onwards, the Shell behaves more like a file and can be closed by entering an end-of-file or EOF character; more on that shortly.

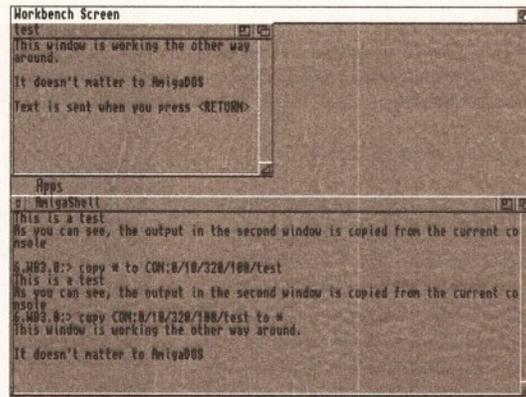
EASIER THAN YOU THINK

It's enough to make your brain itch – but that is precisely why devices are handled the way they are. Clever programming has removed all the complexities – enabling you to get on with everyday tasks in peace. All this theory may seem difficult to understand, but putting it into practice is very simple. In fact, you've probably already used some of the devices without even thinking about them. Consider the following example, which copies a group of files from the internal drive to the

RAM disk:

```
1>COPY
Df0:#? TO RAM:
```

This is actually a very complex call at device level – so we won't discuss the mechanics of it. The two devices are df0: (the internal drive) and RAM: (the RAM disk). Df0: is a physical piece of hardware managed by something called the "trackdisk" device. RAM:, on the other hand, is a simulated device driven by the RAM handler. As far as **copy** is concerned, the two devices are an input and output, or a source and a destination. Insofar as the devices



Reversing the process means simply copying text from a file (here again, a window) to the current console.

are concerned df0: is being configured to **READ** and RAM: to **WRITE**.

You've probably never thought about it like that before, but it helps to understand how this works when

BEGINNERS BEGINNERS BEGINNERS



BEGINNERS BEGINNERS BEGINNERS

What is a buffer?

In everyday English, the verb "to buffer" usually means to cushion, and a buffer is something to absorb an impact, like the large objects in railway termini that are there for runaway trains to hit so that they don't carry on into the high street. In computer science terms a buffer is a temporary storage area, and a more correct analogy would be a reservoir, or bucket if you prefer. (Computer blurb overflows with catchy jargon, but little of it bears much resemblance to the real world).

A buffer is a place where a device (or other software) stores information for later use. Buffers are encountered all over the place, but are most prevalent where information is being passed from a slow device to a faster one, or vice versa. Buffers are usually RAM-based, but other than physical speed, there is no reason why a disk drive could not be used instead. In fact, such "virtual memory" is sometimes used like this to buffer printer dumps – a topic best left for another time.

Buffers mainly come in two flavours: FIFO (or First In, First Out) and LIFO (or Last In, First Out – also called a stack). Of the two, devices use the FIFO buffer where the first item of information to be fed in is the first to come out the other end. It's a bit like a hosepipe, and in fact AmigaDOS features a special device called **PIPE**: which acts as if it were just that. Buffers are also used on the serial (**SER:**) and parallel (**PAR:**) ports as well as **CON:** but these are looked after entirely by the device handlers and are not user-controllable like **PIPE**.

How big is a buffer?

How long is a piece of string? It depends entirely on the device being buffered; and some devices can have more than one buffer. Simple devices such as the keyboard can make do with a relatively small buffer – say 64 bytes. This figure presumes that you cannot type more than 64 characters faster than the application reading the keyboard can process them. It provides a "type-ahead" facility whereby you can keep typing even though the letters are not appearing on the terminal. While this should never happen in Shell

windows, it may be seen on slower machines running heavy-duty document processing applications – *Wordworth* or *Pro Page*, for instance – where the software not only has to display the keyboard input (which is relatively simple) but needs to record it in a scalable font, say, and render it graphically (which is much more processor-intensive).

So what happens if the buffer does get filled?

The software is designed so that the sending device receives a message from the receiving device telling it to stop sending for a moment. Okay, that's a bit complicated, so imagine a car park in a busy city centre on a Saturday afternoon. As cars arrive the spaces are gradually taken and as cars leave more spaces become available to be filled by new arrivals. When the car park is full, the entrance barrier is closed and any new vehicles are made to wait. When cars leave, the magic-eye on the exit barrier signals the entrance barrier to open and allow just enough cars through to occupy the vacant spaces.

Does it always go that smoothly?

Usually, yes, but there are instances where the buffer can be filled and is never emptied. This only happens when a receiving device (such as a printer) is not available or not ready. In cases such as these the device driver (the software bit) has one of two options. First, it can warn the user of a "buffer full" condition – such as a requester stating "the printer is not responding" – or it can be more obtuse and simply flash the screen (keyboard buffer full). Secondly, it can wait and wait until hell freezes over or you abort the command. In this latter case the driver software tries to flush the buffer, although even that could fail in really dire circumstances. The actual options you will get depend entirely on the software device driver.

Why not just have more than one buffer?

It gets rather complicated when designers start to add not one but many buffers, each with a

specified purpose. The disk drives (the real ones that is) are buffered at least twice. The first buffer, located in Chip RAM, loads an entire track of decoded MFM bytes via the Blitter. (This memory is allocated automatically by Kickstart at boot-up and can only be recovered by disabling the device. Now you know why every extra drive pinches some memory.) You can also add extra "cache" or "sector" buffers too. A cache is a store – like hidden treasure – which can be retrieved at any time.

The reason for these buffers is speed. Let's say it takes 120ms (0.12 of a second) to locate and load a given 512-byte sector from somewhere on the disk. Loading the same amount of information from RAM might take just 120µs (0.00012 seconds). These timings are given as guides only, but RAM is at least 1,000 times faster than the electro-mechanical process of reading a floppy disk. The idea, therefore, is to set aside a specific amount of memory to act as a sector store. Every time a sector is read from disk it is placed in the store (and an older one is flushed or "forgotten"). When a sector is requested the cache buffers are checked and if the sector is held there, the device gets it from there instead, only much faster.

It's worth pointing out at this stage that the AmigaDOS buffering system is not perfect. Intelligent buffering systems use complex algorithms to determine which sectors are in most use and to hold those; other sectors are read and thrown away. In such systems, directory blocks and commonly-accessed disk-based commands get stored, increasing the effective disk speed several hundred percent.

Interestingly enough, the latest Kickstart (version 3.0) has a new version of the FastFileSystem called DCFS or Directory Cache Filing System. This actually caches entries in the user directories (filenames etc) and improves performance of file requesters and so on significantly. DCFS is not backwardly compatible with earlier versions and should not be used when compatibility is an issue – something this author discovered after formatting the boot partition of a hard disk.

you come to use the devices at a more technical level. Here's a typical example where **COPY** replaces the **TYPE** command.

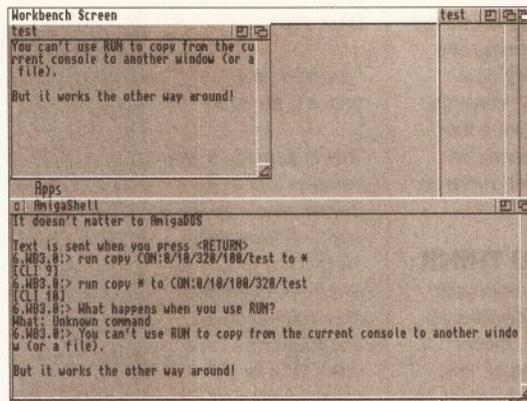
```
1>COPY S:SPAT TO *
```

Just as in the last example, **COPY** receives a source and destination argument. However, this time the source argument is a file and the destination "*" is read by AmigaDOS as the current console (Shell window). Users with AmigaDOS 1.3 can use a variation on this to add pattern matching to **TYPE** without needing **SPAT**. Here are the two instances using just the bare bones:

```
1>SPAT TYPE S:#?
1>COPY S:#? *
```

COPY is shorter, and because the pattern matching is part of the command, it is faster on disk-based systems. You will have to use the **SPAT** version if you want to take advantage of **TYPE**'s line numbering or hex dump facilities. Why?

The console CON: (and NEWCON: in 1.3) is an input and output device. It takes input from the keyboard and produces output in a window. Since the "*" literally means "the current console", it can also be used as a source. Enter the following command and type a few lines into the opened console window:



Attempting to combine the two procedures, copy FROM and copy TO, using RUN like this doesn't quite work. The FROM operation gets lost along the line...

```
1>COPY * TO RAM:Test
```

If everything went according to plan, you'll be sitting around waiting for something to happen and unable to get the prompt back. Don't panic – that's quite normal. This command opens a file and starts to send everything you type to it; and you cannot get the prompt back until the file is closed.

(At this point the curious among you might want to open another Shell via Workbench and monitor what's going on using **STATUS**. You will see the original process loaded with the **COPY** command showing that it's still running.)

In order to get the prompt back it

is necessary to close the file. We do this by sending an "end-of-file" (**EOF**) character directly from the keyboard by typing **[CTRL-\]** (that is, hold the **[CTRL]** key down and press backslash). Once you have done that you can give yourself proof that the file is there by typing the following:

```
1>TYPE RAM:Test
```

Not that hard really, is it? Especially when you consider the amount of work that's going on under the surface. It's a bit like a swan gliding along majestically while under the surface it's paddling away like the clappers.

What you probably didn't notice in that last example is that **COPY** and the disk devices are buffered (see the Beginners panel if you don't know that this means). The buffer is flushed (written out to disk) when either (a) the buffer is filled or (b) the file is closed by an **EOF**. You can see this in action by write-enabling your Workbench disk and modifying the example above thus:

```
COPY * TO SYS:Test
```

You will hear the drive start up as the file is closed, or you type enough characters. Don't forget to close the file correctly and delete it from your Workbench disk before you finish the session, though.

Since the console is a device in its own right, you can use it directly too. This example shows how the console buffer works. It opens a window which you can type into and displays the output in the current Shell. As before, the "file" can be closed with **[CTRL-\]**:

```
COPY CON:0/0/100/320/
Test TO *
```

You can also view this using **TYPE** in the same way:

```
TYPE CON:0/0/100/320/
Test HEX
```

Once more, in both these examples we are reading from a device. Provided the device is available and supports read access, anything suitable will do. The first example here also works the other way around too, like this:

```
COPY * to
CON:0/0/100/320/Test
```

Next month, we'll continue our discussion of the ins and outs of devices and volumes. **AS**

PEST 3 REVISITED

The more observant among you (or those more eager to try out absolutely everything on *Amiga Shopper* cover disks) may have noticed that *Pest*, as distributed on last month's cover disk, isn't quite in fully-working order.

To get it working you'll need to drop into Shell and enter the following:

```
1> CD SYS:Pest3
1> RENAME GetArgs S:GetArgs
1> SET PestEvent
S:SetPestEvent
1> RENAME SetWaitEvent
S:SetWaitEvent
```

This does not affect the operation of the program in any other way – but these programs *must* be in the **S:** directory or the current path. There are alternative solutions, but this is the best for now. If you managed to get *The Pest* working on your own, well done – if not, sorry for any inconvenience. On with the exposé:

A central part of *Pest 3* is its ability to interactively read a line of text from the user and return the result to another script. A

deceptively short script achieves this with a minimum of fuss.

GetArgs (listed below) works like this: you send it a variable name (or number) and it returns a local variable (**Arg<Name>**) containing the result. It is similar to the BASIC command:

```
LINE INPUT A$
```

For instance, the command **GetArgs Time** returns its result in **ArgTime**.

The word "Arg" is appended to ensure there are no clashes with existing variables. The script operates with a recursive algorithm which is enough to make your brain itch until you get the hang of the idea. Here's how it works – but don't panic if you don't get the idea right away:

1. Defines the argument template with **ArgNum** required and two optional arguments: note ARG is Final (/F). We'll see their function shortly – but you might like to consider that this script will work equally well if "**LC**" were a switch (/S) by changing Line 5 slightly.

LISTING: READING USER INPUT

```
1. .key ArgNum/a,lc/K,Arg/F
2. .bra {
3. .ket }
4. if "{Arg}{lc}" EQ ""
5. getargs >NIL: ArgNum={ArgNum} LC=ON
?
6. endif
```

Before you read the rest of this, try to predict why.

2-3. Redefines **BRA** and **KET** to my favourite versions.

4. Opens an **IF...ENDIF** construct to check if an argument has been supplied or the script is being run for the second time. If either is true, execution jumps to Step 6; otherwise it continues at Step 5.

5. This line recursively calls **GetArgs** again – the argument number is passed back (it's required) and **LC** (last chance) is turned on. **LC** could be a switch in the template in which case the "**=ON**" would not be required – either way works as well. More

importantly, this command places the argument parser into interactive mode and sinks the argument template to **NIL:**. The result of this is to give the user somewhere to type without printing a useless message.

Whatever the user then

types is passed directly back to **ARG** in the second recursive invocation of **GetArgs**. Since this argument is Final, everything is passed into the argument, including any spaces.

6. Terminates the **IF...ENDIF** construct opened at Step 4. This line is only reached when the script has done one complete recursive loop.

7. Defines a local environmental variable **ARG<ArgNum>** with the value held by **Arg**. The script then terminates unless the script was called from within itself (Step 5), in which case execution resumes in effect at Step 6 in the original. And that's all there is to it!

SOFTWARE for free

This issue, Ian Wrigley goes for a bit of Fishing, then trawls through some programs and disk mags from as far away as Australia.

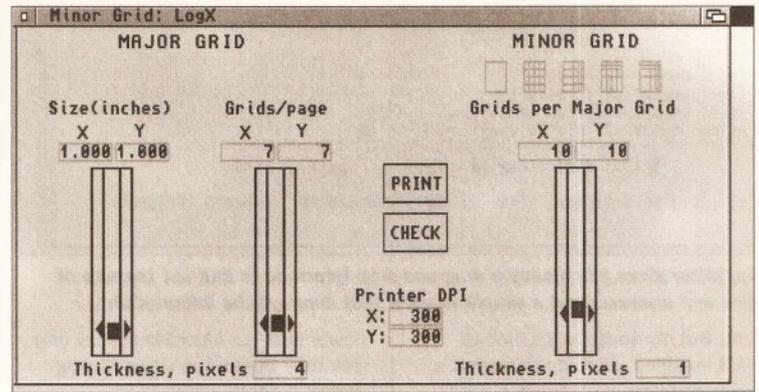
This month, we're putting Fish disks 851 to 860 under the spotlight (thanks to Anglia PD, as usual, for supplying them) as well as looking at the latest offerings that readers have sent in. These include a couple from Australia and New Zealand – it's good to know that *Amiga Shopper* is popular all over the world! If you've found any great PD

or shareware that you think we should take a look at, just drop me a line – the address is on page 104.

GRAPHPAPER

Fish disk 851

This is another of those programs that leaves you thinking "why oh why?" It does its job perfectly well – it's just that the job itself seems... well, a little pointless. *GraphPaper*



GraphPaper, by Bill Ames: prints graph paper on your Amiga's printer. But why? So you can invent a kind of graph paper you can't get at Ryman's?

will, quite simply, create graph paper on your printer. You set things like how many "major grids" (thick lines) and "minor grids" (thin lines) should be printed on each sheet, the resolution of your printer, and how the minor grids should appear (normal, log x, log y, or log x and log y). You can set all the numerical values either by typing in to the requesters or by moving a slider – you can alter x and y values independently or together by dragging a centre slider, which is a neat idea. After you've set all the parameters (which can be saved as a "settings" file), hit the **Print** button and your graph paper will be output to whichever printer is selected in Preferences. There's even a **Check** button which makes sure that the selected values will print properly on one sheet of paper.

The only question, really, is... why? You can buy a pack of graph paper from any stationer's, and it'll probably cost you rather less than the time, electricity, printer ink/toner/whatever and paper that you'll use getting it right via your Amiga – especially since actually printing the graph can take some considerable time. If you're living in Outer Mongolia and can't find a WH Smith, Ryman's or whatever, maybe *GraphPaper* might come in handy for you. Somehow, though, I think that the only real value the program has is that the source code is included – the program was written using the Aztec C compiler – so if you're beginning to program, you can

see how the author (Bill Ames) did things like implement his sliders.

Program rating 6/10

SINGLEFILE

Fish disk 851

Now here's a little \$10 shareware utility that should prove useful to anyone with a hard drive. *SingleFile*, by Philip Dobranski, checks your drive (or any portion of it) for duplicate files. You know what happens: you put loads of programs from things like Fish disks on to your hard drive, and it quickly starts to fill up. But when you look a little more closely, you discover that you've got about a million copies of *MuchMore*, six of *LhA*, and so on and so on.

The solution to this is a program which checks your hard drive, looking for any files with duplicate names – and that's exactly what *SingleFile* does. It can check any portion of a drive, and will either list all duplicates to a window or save the details to a text file which you can examine later.

The only problem is that to check all the file and directory names, the program keeps a list of them all in memory – which meant that searching the whole of my 40Mb main hard drive partition was impossible, because the program kept stopping with a stack error. Of course, it's possible to check just a portion of your drive – you simply specify the root directory that you want to examine, and the program searches everything beyond that

BEGINNERS

What is PD?

PD is a general term which many people incorrectly use to refer to all freely-distributable software. In fact, PD (which stands for Public Domain) software or "freeware" is only one branch of this area; the other main one is shareware.

Essentially, freeware may be copied and used by anyone, although some authors place restrictions such as not allowing a PD library to charge more than a certain amount for the disk.

Shareware, on the other hand, should be treated more like commercial software. Although you are allowed to copy and pass around shareware programs, if you like one then you should pay the requested fee to the author – it's normally around £15 or less, and often entitles you to an upgraded version or a printed manual. Paying your shareware fees encourages software authors to write more programs – and if they don't, the Amiga scene will be a poorer place. Don't think that you're paying money for nothing, either – often hundreds or even thousands of hours of work have gone into creating a program, and it's only right that the programmer receives some reward for his or her work.

The third branch of software that we cover here is called



BEGINNERS START HERE

BEGINNERS

licenseware.

This is a form of shareware which is licensed to one (or more) PD libraries. In essence, when you buy a licenseware program you are buying shareware and paying the license fee at the same time. For this reason, you should treat any licenseware that you buy exactly as you would treat a piece of full-price commercial software – don't pass it around to your friends. You've only bought the right to use it yourself.

Can I pass other people copies?

Yes – that's the way that PD reaches a wider audience. Just make sure that you have followed the author's requirements for distribution. These are normally things like not charging more than a certain amount for the disk, not altering the program, or making sure that all the original documentation is included on the disk.

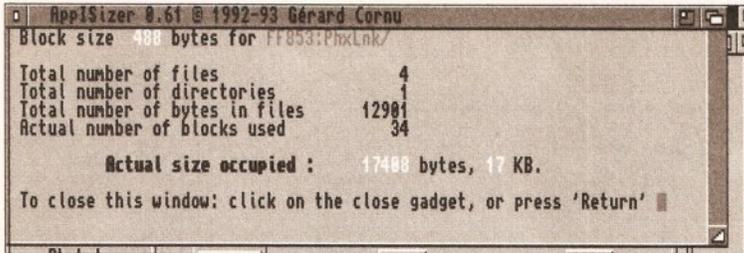
You can also pass on shareware – but not any registered copies of programs. If, when you pay your shareware fee, the author sends you an improved version of the program, then be careful not to give that out. Only pass on unregistered shareware.

You should not, of course, pass on licenseware – it should be treated in the same way as registered shareware.

RATING THE PROGRAMS

Just to be awkward, I rate the software that I review in two different ways, depending on what it is. Disk magazines, collections of clip art and the like are given a "value for money" rating, since you're essentially paying for one thing, or group of things, on the disk.

Single programs which appear in a collection of others, or programs which I've downloaded from bulletin boards, are given a "program rating", which reflects how good I think they are, taking into account usability, bug-proofness, my own particular (or should that be peculiar?) tastes and so on. Both ratings are out of a maximum possible 10.



AppSizer gives you a simple drag-and-drop interface to find out the size of files and drawers (and a simple window that displays the information).

root. But my Amiga's got 6Mb of RAM installed, and I do think that a program which can't check out a 40Mb drive (of which only about 20Mb is used at the moment) using that much memory needs some bug-fixing done to it. Still, keep an eye out for the next version...

Program rating 6/10

APPISIZER

Fish disk 853

This is another neat little utility – and this time, one that works perfectly. If you want to know how large a file or drawer is without resorting to all kinds of messing about, you need *AppSizer*.

Double-click and an Applcon is placed on the Workbench. To find the size of a file or drawer, you simply drag its icon over the *AppSizer* icon and release the mouse button. Within a second or so, a window will appear with the object's vital statistics. Hit Return and the window disappears.

If it's small, elegant, useful utilities that you're after, *AppSizer* is certainly one to be recommended.

Program rating 9/10

HYPER

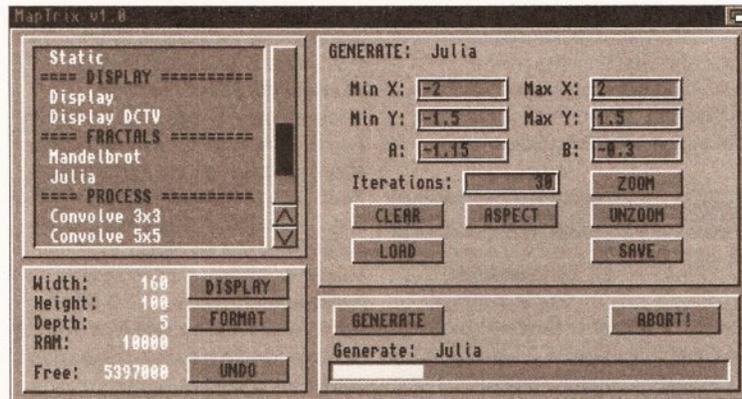
Fish disk 853

This is a program which is designed for those people who don't have Commodore's *AmigaGuide* hypertext program. This is a utility which enables you to navigate through things like help documents via buttons – for example, the contents page of a document could have buttons marked "shareware agreement", "basic features", "reference manual" and so on; clicking on the button takes you to the requisite page. More and more "read me" files are being distributed in this format and, although they are readable using a standard text

viewer such as *MuchMore*, they only look their best when viewed using *AmigaGuide*.

But now, for people like me who are still using Workbench 2.04 and so don't have access to the program, comes a solution: *Hyper*, which reads the *AmigaGuide* files and displays them correctly, along with buttons.

At least, that's what the author claims. Instead, about five seconds into viewing any file I get a program error, which means that I have to



If you're a fan of fractals you already know what they look like, so these gadgets and things in MapTrix are going to be much more interesting, right?

suspend the program or reboot the Amiga. Now, maybe I've got all sorts of strange stuff on my machine which is conflicting with *Hyper* – but somehow I doubt it. I've got a reasonably "vanilla" A500 Plus – specifically to avoid conflicts when reviewing software – and anything I've got running, most other shareware/PD fans will also have. So, it's reasonable to expect that the program will crash on them, too.

It's a shame, really – I was looking forward to being able to view *AmigaGuide* documents in all their glory. But until a bug-fixed version of *Hyper* is released, I guess it's back to *MuchMore*...

Program rating 0/10

MAPTRIX

Fish disk 853

If you enjoyed *Amiga Shopper's* long-running series on fractals (it began back in issue 18) and want more of the same, this one's for you. *MapTrix* is a texture map/background generator with a large number of fractal effects such as wave synthesis, mountains and clouds. It also has image-processing tools such as convolutions, embossing and smoothing. The demonstration version on Fish disk 853 is limited to relatively small image sizes and can't create animated frames; for the full version, you need to send off your shareware fee of \$25.

The program requires AmigaDos 2.04 or higher, and the author recommends at least 2Mb of RAM and a hard drive for the program to work at a reasonable rate.

The user interface is very attractive – it's nice to see that a lot of thought has gone into how to

you things like how much RAM is required to generate the image, and at the bottom right is a progress bar which gives an indication of how long the program will take to create the image.

When an image has been created, you can display it using the **Display** button and cycle through nine different colour palettes. When you've finished creating and manipulating your map or background, you can save it as an IFF image.

There really has been a lot of work put into this package. Even if you just want to display Mandelbrot and Julia patterns, it beats many of the dedicated programs available – it has, of course, a zoom feature for "burrowing" into the fractal. The range of manipulation functions is wide, and includes **Convolve** (3x3 and 5x5), **Ruffian** ("roughs up" the image) and **Emboss** (produces an "embossed" effect).

If you want to create attractive texture maps, this program is well worth getting hold of. And if you're writing a program which will give a user many different options, I'd urge you to get hold of a copy just to see how the author, Alex Deburie, has implemented one of the most elegant selection methods I've seen on the Amiga.

• If you missed any of *Amiga Shopper's* fractal series, from issue 18 to issue 27, turn to the AS back issue service on page 116.

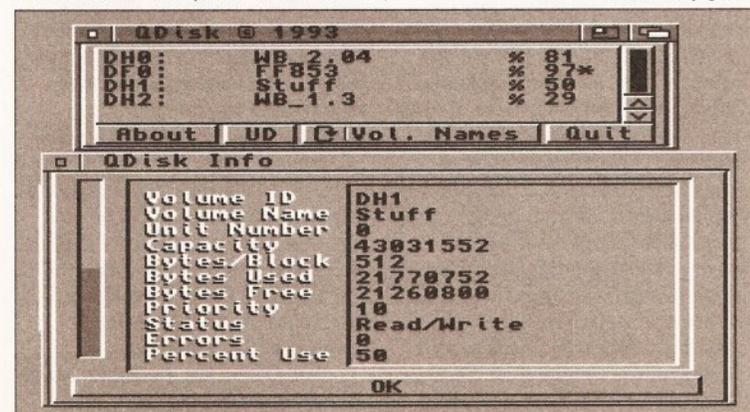
Program rating 9/10

QDISK

Fish disk 853

QDisk is another useful little utility in the mould of *AppSizer*. Double-click on its icon and you are presented with a list of all the attached DOS volumes. The list gives the percentage of space used (or you can display the amount of free space left, if you prefer) and single-clicking on any volume produces a second window with more detailed information. True, a disk's

continued on page 107



QDisk gives you a clear and useful display of detailed information on any volumes – hard disks, floppies and so on – that are attached to your system.

GET IN CONTACT!

If you've written – or discovered – any PD, shareware or licenseware that you think should be reviewed in these pages, or if you've got any comments or suggestions, write to Ian Wrigley c/o *Amiga Shopper*, 30 Monmouth Street, Bath BA1 2BW. Alternatively, you can contact Ian on cix as 'iwrigley', or on the internet as 'ian@vampire.demon.co.uk'.

MYTHRIL PD

Unlike many PD libraries we only stock Utilities. All the Utilities in our library have been tested by us and found to be of the highest standard. Other libraries may have thousands of disks in stock, but how many of them are really worth the disk space? We believe that quality and not quantity count!

- 111 STOCK ANALYST
- 112 LABEL DESIGNER
- 113 SPECTRUM EMULATOR AND GAMES
- 114 AWARD MAKER
- 115 600 BUSINESS LETTERS
- 116 AMIGA FOX DTP PACKAGE
- 117 AMIGA FUNNY
- 118 A-GRAPH
- 119 MULTITLOI
- 120 STITCHERY
- 121 DBASE II
- 122 LANDBUILDER 3.2
- 123 DARKSTAR UTILS VOL2
- 124 DARKSTAR UTILS VOL3
- 125 DARKSTAR UTILS VOL4
- 126 TEXT ENGINE V4.0
- 127 DPAINT FONTS 1
- 128 DPAINT FONTS 2
- 129 DIGITAL INTRO DESIGN
- 130 KICKSTART 1.3
- 131 KICKSTART 2.04
- 132 CELTIC DEMO MAKER
- 133 SQUASH 1 (WB 2.04 REQUIRED)
- 134 SQUASH 2 (WB 2.04 REQUIRED)
- 135 HOME BUSINESS 3
- 136 C-LIGHT AND MORE
- 137 TEXT PLUS 3
- 138 HARD DISK UTILS
- 139 ELECTROCAD
- 140 M-CAD
- 141 HARD DISK UTILS
- 142 CLI HELP AND MORE
- 143 MESSY SID 2
- 144 ICONMANIA
- 145 GAMES CHARTS 2
- 146 ATARI SIMULATOR (ENGLISH)
- 147 D-COPY 3 (NOT PLAS)
- 148 BLACK TIGER UTILS 1 (WB 1.3 REQUIRED)
- 149 BLACK TIGER UTILS 2 (WB 1.3 REQUIRED)
- 150 ULTIMATE ICON DISK
- 151 POWERLOGO
- 152 GAMES SOLUTIONS 1

- 143 WOMAN V2.02D
- 144 MAGALUM V1.4
- 145 SCREEN BLANKERS
- 146 LYAPUS(OVIA V1.0)
- 147 TERM V3.1 (3 DISKS)
- 148 AMIGA E V2.1B
- 149 VMORPH V2.0B
- 150 TESTS
- 151 NORPIC V1.3 (2 DISKS)

COMPATIBILITY

Unless otherwise stated all disks should run on the A500+

PRICES

1-9 Disks £1.25
10+ Disks 99p
Order 25 disks and get another 5 FREE!
Catalogue disk available 80p

POSTAGE AND PACKING

UK 60p
Europe as UK but add 20p per disk
Rest of the world as UK but add 40p per disk
All orders will be dispatched within 24 hours of receipt.

HOW TO ORDER

Cut out or photocopy this advert and either tick the box to the left of the disk(s) you require or indicate which disk(s) wanted with a Hi-lighter. Please make cheques and Postal Orders payable to Mythril PD. Remember to include your address and the correct postage.

Send your order to:
MYTHRIL PD
PO BOX 68,
ROMFORD RM6 6LY

KT'S P.D. (SOFTWARE) FOR THE AMIGA USER

THE FAST AND FRIENDLY LIBRARY 500 • 500+ • 600 • 1200

- | | | | | |
|---|---|--|--|--|
| GAMES | DEMOS | MUSIC | UTILITIES | ANIMS |
| <ul style="list-style-type: none"> □ SOCCER CARDS +Y □ WIZZYS QUEST +Y □ DR MARIO+ □ NEIGHBOURS (2)+ □ SUPER SKODA CH +Y □ AMOS FRUIT II +Y □ FIGHTING WARRIORS+ □ NUMERICA+ □ DELUXE PACMAN+Y □ DONKEY KONG+ □ SEALANCE +Y □ BLIZZARD+ □ MICRO MARKET +Y □ ULTIMATE STAR □ TREK (2)+ □ CROSSFIRE+ □ TETRIS AGA 1200 □ BALLOONACY +Y □ BOMJACKY +Y □ FRUIT SALAD +Y | <ul style="list-style-type: none"> □ COMA DEMO □ NEW TEK 3+ (2) □ RED SECTOR + (2) □ VOYAGE+ □ TROIN + (2) □ ALPHA & OMEGA 2 (3) □ BUBBRAIN MEGA+ (2) □ REFLEX DEMO+ □ ALCATRAZ MEGA+ (3) □ RAZOR 1911+ □ VANGUES DEMO+ □ HOY AGA □ ANTHEMINGHAM(2) □ GLOBAL TRASH+ □ LUXO TEENAGER+ □ KEFFRENS DESERT □ DREAM (2) □ REBELS MEGA+ □ 3D DEMO 2+ □ MAYDAY+ □ SPACEBALLS+ | <ul style="list-style-type: none"> □ AMIGADEUS+ □ MED 3.2+ □ MED MODULES N02+ □ MUSIC MANIA+ □ KTS MUSIC DISK □ MATHONY KAKTUS+ □ REBELS MEGABLAST □ DRUM LOOP/SAMPLES □ D-MOB 2+ □ TECHNITRONIC+ □ ERM 93 DANCE 1+ □ RAVE VISION □ INTENSE+ □ 100 C64 TUNES+ □ JESUS ON ES (2)+ □ NOISEPLAYER 4+ □ BRUNOS MUSIC □ BOX 2+ □ PRO SOUND □ SAMPLES 1+ □ KTS MODULES 1+ □ KTS MODULES 4+ | <ul style="list-style-type: none"> □ V MORPH +Y □ A GENE +Y □ ASI GFX UTILS +Y □ DISK LOG +Y □ D-COPY +Y □ KIDS DISK 1 +Y □ ICONMANIA +Y □ ENGINEERS KIT +Y □ PRINTSTUDIO +Y □ OPTICOMMS 2 +Y □ SID 2 +Y □ FREECOOPY +Y □ STARCAT 2 +Y □ AMIGA BEGINNER +Y □ KICK 1.3 +Y □ 600 BUSINESS LETTERS +Y □ SPECTRAPAIN+Y □ EASYCALC +Y □ TEXT ENGINE 4 +Y | <ul style="list-style-type: none"> □ UNSPORTING +Y □ FILLET THE FISH+ □ GULF WAR +Y □ AT THE MOVIES +Y □ PUGGS IN SPACE □ MAGICIAN 2 +Y □ AMY V WALKER +Y □ DOLPHIN DREAMS +Y □ HOW TO RUN INTO A WALL +Y □ BATMAN +Y □ STEALTHY □ MANOEUVRES 2 +Y □ GYMNAST +Y □ JUGGLER +Y □ AIF AGILITY +Y □ GULF CONFLICT +Y □ SCHWARTZ 3 □ ANIMS +Y □ BUSY BEE & TREE FROG+ □ MR POTATO HEAD +Y □ DONALD DUCK+ |

All Disks 80p each
Postage UK orders 60p
Europe + 20p per disk
World + 40p per disk

100 PD Games **£10**

HOW TO ORDER: Please make cheques payable with bankers card no., or postal orders to KTS PD. (software). All orders sent First class the same day.

FREE DISKS: Order any ten disks from above and choose two free.

+ Plus Compatible, 1200 Compatible
[*] No. of disks. We stock CLR Licenseware, Assassins Collection, Fred Fish & Scope.
* Please cut out and send.

Catalogue disk at 50p, or FREE with your first order
DEPT AS, 75 THE DRIVE, ROCHFORD, ESSEX SS4 1QQ. Telephone: 0702 542536 anytime

BELSHAWS P.D.

tel 0636 72503

GREAT AMIGA PUBLIC DOMAIN TITLES
ONLY 99P PER DISK. DEJA VU SHAREWARE £3.99 PER DISK
POSTAGE 75P PER ORDER. FREE CATALOGUE DISK PER ORDER

- | | | | |
|-------------------|-------------------|------------------|--------------------|
| DEMOS | MUSIC | GAMES | UTILITIES |
| Dolphin Anim | Spaceballs | Assassins | Kickstart 1.3 |
| Kingfisher (2) | Gigamix A & B (2) | Smash TV Rip Off | Fancy Disk Labeler |
| Thunderbirds (2) | LSD Rave (2) | Neighbours (2) | Cheats List |
| Ghost (2) | CDTV | Games Galore | Easter Island |
| Lawnmowerman (2) | Beatles(2) | Erik The Warrior | Clip Art |
| Spiderman | | Star Trek (2) | Mendel Fractal |
| Battle of Britain | | | |

Send cheque/Postal Order made out to 'Belshaws' to Belshaws Computers, 55 Baldertongate, Newark, Notts NG24 1EU.
Or Call/Fax Linda on (0636) 72503 with Access/Visa.
Personal Callers at shop always welcome.
() = No. of disks

A600 & A1200

Hard Drive

SPECIAL OFFER

80 meg 2.5" internal IDE

IDE Hard Drive is fully formatted, complete with cable.

ONLY **£179.99** INC. VAT & DELIVERY

WE OFFER PART EXCHANGE ON:-

IDE DRIVES AMIGA 500's &

500+ MACHINES.

PLEASE CALL FOR DETAILS.

24 HOUR ORDERLINE 0597 851784

Manor Court Supplies Ltd

Dept AS0893 Glen Celyn House, Penybont,
Llandrindod Wells, Powys LD1 5SY

Telephone: 0597 851792

Fax No: 0597 851416



EDUCATION AND GOVERNMENT ORDERS WELCOME

BREAK THE SOUND BARRIER!



THE MUSIC STOP FOR YOUR AMIGA

MIDI/MUSICWARE © - AMIGA PD - HARD & SOFTWARE

For all your Music and Midi needs.

Samples and Modules for Protracker, OktaMed, etc. Midi Sequences, Patch editors

For more details contact us at:-



We are now authorized dealers of:-
ZONE DISTRIBUTION
DR T's & Blue Ribbon products
ARBITER PRO MIDI
Sound Quest
Editor Librarians
FATAR
Master keyboards

Sector 16, 160 Hollow Way, Cowley, Oxford
Tel: (0865) 774472

MICROLAND BULLETIN BOARD SYSTEM

0891 990 505
To Download

0483 725 905
To View

Amiga shareware including files from the Fred Fish Collection plus lots more to download at V32bis, V32, V22 bis, V22, V23 & HST 8 data bits, no parity

Calls to 0891 990 505 charged at 36p per minute cheap rate, 48p per minute all other times.
Trevan Designs Ltd, PO Box 13, Aldershot, Hants GU12 6YX

GVB-PD

43 BADGER CLOSE, MAIDENHEAD, BERKSHIRE SL6 2TE ENGLAND
PHONE 0831 649386 ANYTIME FOR INFO 0628 36020 EVENINGS OR WEEKENDS

Public Domain & shareware one pound per disk plus 50p p&p.
Please make cheques or P/O out to G.V. Broad. For catalogue disk send three 24 pence stamps.
Animations-demos - slideshows - music disks - games. Also Fred Fish up to 760 & docs disks.

TACKY V1.2
The animator construction kit. Show your anims with music.

GAMES
I stock the Assassins games disks 1 through to 50
Choose any combination of disks
5 Disks £6 inc p&p, 10 disks £10.50 inc p&p, 50 disks £45 inc p&p.

Visage Computers



PUBLIC DOMAIN LIBRARY
TELEPHONE (0602) 444501



All Public Domain is copied onto Branded Disks which are certified 100% error free. For a free disk catalogue, please send an SAE plus 2 1st Class stamps. Telephone orders: Mon-Sat 9am-5.30pm. Key: ()=No. of Disks. This is only a small selection from our library, we currently have over 2,500 disks in stock.

DEMOS

Desert Dream (2)
 Kefrens "Dane"
 Spaceballs "State Of The Art"
 Jesus On E's (2)
 Alpha & Omega 2 (3)
 Mad Elks "Technological Death"
 Skizzo Demo 2 (4)
 Alchemy "Rage" (2)
 Chip Dip 2
 Sanity "World Of Commodore"
 Melon "How To Skin A Cat"
 Mayday Resistance
 Jetset "Blackbox"
 Faculty "Brilliance"
 Digital "Lethal Exit"
 Spaceballs "Wayfarer"

UTILITIES

North C (2)
 AmiBase V3.76
 ReLoKick 1.3
 Golf Recorder
 Amiga Beginner
 Text Engine
 R.S.I. Demo Creator V2
 DCOPI 3
 600 Business Letters
 Alcatraz Legal Tools
 Spectraprint V3.0
 F.R.A.C. Adventure Creator
 Magnum V1.4 (Disk Mag Creator)
 Messysid V2.0
 Video Utilities (3)
 Kickstart V2 Emulator
 ROM Monitor V2.6
 Fake Fast Memory

ANIMATIONS

Schwartz "Quality Time" (4) 5Mb
 Schwartz "Bait Masking" 2Mb
 Dolphin Dreams
 No Speed Limit (3) 2Mb
 Charly The Cat Anim (2) 2Mb
 Decay "The Simpsons"

L.S.D.

L.S.D. Legal Tools. The best utility packs on the Amiga, we have 1-115 in stock.

L.S.D. Simply the best demo packs. As the name suggests, these contain all the best intros from all the top groups. We have 1-45 in stock.

GRAPEVINE

Disc Magazine by L.S.D.
 Out now Issue #15 (3 Disks)

FRED FISH

We currently have in stock Fish numbers 1 - 810

DISK PRICES & POSTAL RATES

No. of disks	Price per Disk	P&P
1-10	£1	£1
11-25	95p	£1.25
26+	90p	£1.50

GAMES

We stock the entire Assassins games collection 1-95

HOW TO ORDER

By Credit Card or By Post
 Please make cheques, with bankers card number or postal orders payable to:

"VISAGE COMPUTERS"

VISAGE COMPUTERS (DEPT AS)
18 STATION ROAD, ILKESTON, DERBYSHIRE DE7 5LD
TELEPHONE (0602) 444501

Amiga-64-Link

● Links C64 peripherals to Amiga parallel port ● C64 Not required

Connects C64 printers to the Amiga

● Supports MPS, DPS, VIC, Star, Brother, Seikosa & Citizen printers
 ● Graphics output on dot-matrix printers ● Works with all software

Transfers C64 disk files to the Amiga

● File transfer programs ● Read/Write text, binary & program files

Standard "Ami-64-Link" £35.25 Prices include VAT and delivery
 Budget "Ami-64-Link" £23.50 Budget stops multi-tasking during printing

York Electronic Research (0904) 610722
 The Paddocks, Jockey Lane, Huntington, York YO3 9NE

- | | |
|--|---|
| <ol style="list-style-type: none"> Protracker V3 (P) (New Update) Hard Drive Utilities (2) (P) Opticom V2.2 (NCom V2 etc) (P) Sid V2 (P) Messysid V2 (P) How to Code in C (2) NEW Order V1.7 (P) (database Prog) Astronomy Pack 1 (4) (P) Term V3.2 (5) A1200 only Amateur Radio 1-25 (25) (P) C Manuals V3 (12) (P) North C V1.3 (2) (P) Pool Tools V2 (P) (New) Free Copy V1.8 (P) D Copy V3 (NP) Rattle Copy V3 Pro (P) Pacman Copier (P) Virus Checker V6.22 (P) The Science Collection (4) (P) Spectrum Databind (P) Spectrum Emulator V1.6+ Green Barret A64 Emulator V2 (2) (P) A64 Game disk 1+2 (2) Super Kickstart V40.3 A3000/A4000 only Kick 1.3 Emulator (WB2+) Action Replay V1.5 (P) World Geography (P) Education Pack 1 (5) (P) Madonna's Sex Book (3) (P) Assassin Copier disk (P) Fake Fast Ram Emulator (P) (NEW) Stick Multi Kickstart Emulator 1.3-v3 A1200 Fix Program (A1200 only) Maverick Copier (P) Graphic Construction Kit Desktop Music Workshop (P) The Money Program (P) Rodbentch V1.4 (Workbench 2+) Easy Spell 2 (P) Kids Education (3) (P) | <ol style="list-style-type: none"> Database Compilation (P) X. Cornt (WB2+) (New) Assassins Handy Tools 3 (P) Battle Cars 2 (P) Super Pacman 92+ (P) Deluxe Pacman V1.1a (P) Hotsat Football Management (P) (NEW) V-Morph V11 (NEW) Card Games (2) (P) Quality Time Anim (5 MEG) (4) (P) AS00x 21 Games (P) Assassins Games Disk 1-SS (55) (P) Classic Games Pack (5) (P) Cash Fruit (P) Super Skoda challenge (P) Relayer (New Game) (P) Bomb Jacky (new) (P) Dodgem (NEW) Tennis Game 1 Meg (P) Run Kernal Manual (4) (P) Neighbours Game (2) (P) Raid Four (P) (New) Grapevine Issue 15 (P) (3) Clip Art Disk (10) (P) LSID Jesus on E (2) (20) (P)100% Mirron - andromeda (2) (P) NEW Retina Burning (P) Kearns Desert Dreams (2) (P) NEW Leathal Exit (P) (NEW) Speed Limit anim (3) (3 Meg) (P) State Of The Art (P) Station at Kern (3) (2 Meg) (P) Hoi A1200 Demo Tetris Game (new) (A1200 only) Lost worlds by Balanos (P) Sexy Beauties (5) A1200 only. Last Will & Testament (P) Exotic Flipper V2.10 (P) (new update) Hackers & Hacking (P) Crack and Copy Utilis (P) |
|--|---|

Express Pd

EXPRESS P.D., Dept AS3,
 47 ABERDALE ROAD, WEST
 KINGTON, LEICESTER LE2 6DD.
 Tel: (0533) 687061

All P.D. is £1.05p per disk.
 Buy 12+ get 1 disk free
 and receive free
 Catalogue Disk (2).
 Includes 3 Games, 3 Virus
 Killers, Charly Music Demo
 and complete listing of
 Graphics, Music, Demo
 Business, Utilities, DIY, T-
 Bag (1-63), Fred-Fish (1-
 810), Amos, Amisus (1-22)
 Scope (1-220).
 Please add 60p to order from
 U.K., rest of Europe £2.50
 rest of the world £3.00 for
 P&P.

ALL OUR DISKS:
 Guaranteed error free!
 Complete with own labels!
 Virus free!!
 24 hours despatch!!

ALL DISKS NOW ONLY £1.05 EACH!
All disks work with the A1200! unless stated

Anglia PD

LASER PRINTED INSTRUCTIONS AVAILABLE FOR DISKS WITH THIS SIGN (I) ONLY. JUST ADD 50P!
Catalogue Disk (P) only 70p - Includes a superb Scenery Generator!

- HOME MANAGEMENT PACK 3 DISKS (P) £3.15**
 Calendar, Mortgage, Spreadsheet, Grammar, Mileage, World Time, Budget, Chequebook, Database, Typing Tutor, Typewriter, Grocery, List Maker, Home Banking.
- CLIPART PACKS 1, 2 OR 3 EACH PACK = 5 DISKS £5.25**
 3 different packs of 5 disks, all full of the very best clipart for DPaint etc. (P)
- FONTS PACK 1 OR 2 EACH PACK = 5 DISKS £5.25**
 2 different packs of 5 disks, pack 1 contains: Publisher fonts, various fonts, fonts disk 2, Cosmopolitan fonts, large fonts (loads of great fonts for DPaint etc.) (P)
- ANGLIA COLOUR FONTS PACK 1 OR 2 (P) 5 DISKS £5.25**
 5 disks full of original colour fonts produced here at Anglia. There are 16 colour fonts - not cut and paste! They are produced in the same way as the chisel font supplied with DPaint and the Kara range of commercial fonts! They are typed straight in and work with DPaint and TV Text.
- ANGLIA CLIPART PACK (P) (NEW) ..5 DISKS £5.25**
 Brand new IFF clipart produced by Anglia! Loads of high quality art-licensed IFF images including cats, dogs, birds, wild animals, people and characters. Use with DPaint or any program that accepts IFF graphics.
- ASTRONOMY PACK (P) 4 DISKS £4.20**
 This superb pack now includes: Star Chart, Amigazur, Total Concepts, Astronomy, Gravity Well, Grav Sim, Orbit, Planet and Fast Facts on the solar system.
- PRINTER USER PACK 2 (P) (NEW) 4 DISKS £4.20**
 A completely new collection of programs to help you get the best out of your printer! Includes: Diskprint V3.51 (Disk labels), MCMaster (Cassette covers), Printfiles, JBSPool, Envprint (Envelopes), New Print (Margins - Headers Footers etc) and more.
- DISK EXPERT PACK (P) 5 DISKS £5.25**
 If you want to learn more about your Amiga, get this pack! - You'll be a disk expert in no time! Includes Power Packer (Easy file compressor), Sid (Brilliant CD Replacement Tool!), Iconmania (Change any Icon in seconds), Fixdisk, Viruschecker V5.3, D-Copy (Copies, Repairs, Formats and more), CU Tutorial (All you need to know) and 502 other utilities!!!
- "C" PROGRAMMERS PACK (P) 6 DISKS £6.30**
 A complete "C" language and superb instruction manual provide all you need to learn the "C" language, includes North C (2 disks) and the C Manual (4 disks)
- MED V3.21 MUSIC PACK (P) 4 DISKS £4.20**
 MED is widely recognised as the best music package, PD or otherwise!!! This pack contains V3.21, the latest version complete with loads of digital samples, a disk full of MED music scores and some great MED music to load and play! Listen to what your machine is capable of!
- 500+ CLASSIC GAMES PACK (P) 5 DISKS £5.25**
 An incredible collection of superb commercial quality arcade games! Hours of fun for both kids and adults. Includes: Defender, Galaxians, Scramble, Missile Command, Pac-Man, Biplanes, Drip, Space Invaders, Asteroids, Breakout, Tetris + more!
- CARD & BOARD GAMES 2 (P) 4 DISKS £4.20**
 Another outstanding collection! 38 very good "Thinking" Games: Chess V2, Backgammon, Blackbox, Towers, Pipe, Zergs, Maze, Connect4, Dominoes, Draughts, Othello, Go Moku, Dragon Tiles,

- Klondike, Canfield, Mastermind, Wordsearch, Hangman, Pontoon and many more.**
- PUZZLES PACK 3 (P) 3 DISKS £3.15**
 6 brand new graphical puzzle games, all brilliantly done, guaranteed to keep you playing! Ashido, Flag Catcher, Rothello, Quadrix, Paragon, Technoban.
- HARD DISK PACK 2 (P)3 DISKS £3.15**
 Great collection of the latest hard disk utilities includes HDClick (menu maker), filemanager (directory etc), a backup (superb), superlock (password protect every drive, mouse and keyboard!), disk optimizer, copier, virus killer and more!
- SHOOT 'EM UP PACK (P)5 DISKS £5.25**
 The finest blasting games in PD! Includes: Galaga 92, Revenge, Intruder Alert, Blizzard, Tom Cat, Moonbase and Hellzone.
- ASSASSINS GAMES PACK (P) (NOT A1900) 5 DISKS £5.25**
 Combining quality with superb value for money - This pack contains 92 of the best games in PD! Includes: Picture Tiles, Storm Eagle, Extreme Violence, Poo Poo, Dominos, Dizzy Diamonds, Squirm, Super Raid, Magnatron, Mayessae, Cli-Tris, Pacatoc, Mastermind, Asteroids, Supercube, Venus Invaders, Splash, Power Wars, Velcro Grub, Quadrons, Kings.
- INTERMEDIATE BUSINESS PACK (P) .5 DISKS £5.25**
 Wordwright (Wordprocessor including mail merge and macros), S-Calc (Spreadsheet), Amibase Pro 9 (Stunning Database), Amigaspell (Spell Checker), LS Label (Infinite Label Control), Messysid V2 (File Management + PC File Transfer), Amiga Fox (Desk Top Publishing)
- HOME BUSINESS PACK (P)4 DISKS £4.20**
 Designed especially for newcomers to business software, this pack contains a database (Bbase), spreadsheet, accounts package and Wordprocessor (QED). Also included are a 12,500 word spelling checker and a word statistics program!
- HOME BUSINESS MANUAL (P)£2.99**
 Approx 50 page professionally printed manual containing full instructions for the Home Business Pack. Includes a specially written guided tour section that takes you through the major features of each program and ensures that you can use each program with confidence!
- SINGLE DISKS AT ONLY £1.05!**
- BUSINESS**
 8321 (P) Amigafox (English Desk Top Publishing)
 8322 (P) 600 Business Letters (Superb - Ready to use)
 8327 (P) (I) Text Engine V4 (now the very best wordprocessor with built-in 36,000 word spell checker)
- 8347 (P) (I) Address Print V3 (easy to use address label printer)
 8325 (P) Forms unlimited (Design invoices etc, quickly)
 8339 (P) (I) A-Graph V2.0 (new version - easy graphs)
 8340 (P) Bbase III (Major new update of this excellent database)
 8349 (P) Wordpower (Great spell checker with crossword and anagram solving tool)
- 8348 (P) Easy Calc (The best Spreadsheet yet!)
- UTILITIES**
 U437 (P) (I) D-Copy V2 (Now an even better disk copier!)
- U478 (P) Typing Tutor (New! Great features)
- U495 (P) Virus checker V6.22 (the very best virus killer)
- U496 (P) Messysid V2 (Reads and writes PC disks)
- U4098 (P) Printer Drivers (Over 100 - Most Star + Citizen

- (P) = Works on A500, A500 Plus and A600**
- models including colour and HPS00CI)
- U4029 (P) Degradar (Turn WB2 or 3 into WB1.3)
- U4030 (P) Virus Z Version 3.05 (kills all known germs!)
- U4031 (P) (I) Twilight Zone (Excellent screen blanker)
- U4033 (P) Lyapunovia (Creates weird pictures - try Sci-Fil)
- U4036 (WB 2/3 only) Kick 1.3 (lets you use WB1.3 software)
- U4038 (P) DPaint tutor (easy route to Pro Graphics)
- U4041 (P) Cyclops (great picture generator - fast!)
- U4048 (P) (I) V-Morph (Morphing program)
- U4043 (P) (I) Superdark (brand new screen blanker with over 90 patterns - 5.psetb)
- U4048 (P) SYS INFO V3.18 (Latest info on your hardware)
- U4049 (WB 2 or 3) Upcat (Easy disk catalogue program)
- U4050 (P) Amiga World V1.1 (Info on every country on earth!)
- U4051 (P) AIBB (Great Benchmark program for testing your Amiga)
- U4052 (P) Amos Pro Update Disk V1.2
- U4053 (P) HPS50C Printer Driver
- GAMES**
 G6036 (P) (I) Total War (Perfect version of The Risk board game)
 G6038 (P) Cybermetix (The best PD game by far - like Defender!)
- G6042 (P) Super Pacman 92 (the best ever)
- G6050 (P) Yacht C (Classic five dice game - new version included!)
- G6051 (P) (I) Bridge (The full card game - special A1900 version included!)
- G6053 (P) (WB 2/3 only) GNU Chess (excellent graphics - the best chess game yet!)
- G6054 (P) (WB 2/3 only) Balders Grove (new commercial standard Boulderlander game - brilliant!)
- G6056 (P) Cash Fruit (probably the best fruit machine ever!)
- G6058 (P) Oblivion (brilliant defender arcade game)
- G6060 (WB 3 only) Tetris. AGX (Tetris for A1900/4000 only!)
- G6061 (P) Artilerus (Like Tanx but Better - A Great Fun!)
- G6062 (P) Zerker (Great Version of Berzerk!)
- G6063 (P) Son of Blagger (Excellent Platform Game)
- G6064 (P) Solitaire Sampler (5 Full Versions of the Card Game!)
- G6065 (P) Amosloadsamoney (Latest Fruit Machine)
- G6066 (P) (2 Disks) 18th hole (The best golf game available!)
- CHILDRENS**
 C712 (P) Colour Red (New colouring book for youngsters)
- C714 Storyland II (Brilliant kids game)
- C719 (P) Total Concepts (2 Disks) (Astronomy & Dinosaur Education Pack - Good!)
- C720 (P) Colour the alphabet (Great education for early learners 4+)
- C794 (P) Doody (Like Mario Bros and very good - NEW!)
- C726 (P) GCSE Maths (Great revision disk)
- C727 (P) Top Secret (Reviewed as the best platform game ever!)
- C729 (P) Counting Fun (For age 4+, Excellent simple arithmetic practice)
- C730 (P) Wizzys Quest (Wizard, Damsel + Monsters, great game!)





- DESKTOP VIDEO PACK 2 (P) (100%) 4 DISKS £4.20**
 Probably our best pack yet! Provides everything to start you off in video. 5 Movie for Smooth scrolling titles using any font of any size. Showbiz for slideshows with loads of wipes and fades. A-Graph for business videos. Shadow Maker to add shadows and smooth any font. Video Librarian. Video Tools. Video Tests: Loads of fonts and more!
- DESKTOP VIDEO PACK 2 INSTRUCTION MANUAL!!! (P) £2.99**
 A 50 page instruction manual for the DTV pack 2. Professionally printed, contains instructions for all the programs in the pack and a section on fonts and how to use them! Also includes a superb guided tutorial that takes you through the major programs step by step, letting you create your own titles as you go! Designed for beginners and experienced users, this manual will make desktop video easy!
- FISH DISKS IN STOCK 350-860 ONLY £1.05 EACH!**
- FULL CLR RANGE IN STOCK! SEE CAT DISK FOR DETAILS**
- HIGH QUALITY HARDWARE**
 8mm High Quality Mouse Pad£2.99
 Amiga 500/500+/600/1200 Dust Covers£3.99
 Phillips 8833 Monitor Dust Cover£4.99
 3.5" Disk Drive Cleaning Kit£2.99
 Printer Stand (fits all Dot Matrix Printers)£5.60
 Blank Disks (high quality with labels)£0.50
- ANGLIA PUBLIC DOMAIN LIBRARY**
 (Dept ASH), 30 Victoria Street, Felixstowe IP11 7EW
- Access VISA CARD ORDERS
- International orders welcome but please add 30p per disk for post & packing.
- PHONE 0394 283 494**

Phone your order or send cheque/PO. Please add 60p (per total order) for post and packing.

Information at your fingertips!

At last - all the Workbench/AmigaDOS info you need in one handy volume! It's small enough to fit in your pocket and wi-ro-bound so it stays open on your desktop. And it explains all this...




Workbench windows and 'gadgets': what they are, what they do and how to use them.



The Workbench menus: every menu option and its function explained.



Workbench tools, commodities and utilities: what they are, where to find them, what they do and how to use them!



Routine Workbench tasks made easy: renaming, moving, copying and deleting.



Workbench preferences: using the preferences tools to set up Workbench to suit you.



AmigaDOS reference: a list of all AmigaDOS 2 & 3 commands, including function, command syntax, and simple instructions.

The Amiga Format Pocket Workbench & AmigaDOS Reference is designed to provide Amiga owners with the information they need in the form they need it!

No more clumsy, heavyweight manuals - quite often you don't need a wordy lecture, just a quick reminder.

No more fumbling around in half a dozen books for information that can easily be packed into one.

No more emptying the garage/loft/wardrobe for documentation and manuals you thought you wouldn't need again. Why? because it's all here!

Only £9.95!

* Contains some material also published in Get the Most out of your Amiga 1993.

160+ pages packed with day-to-day reference for all Amiga owners, beginners or experts!

Pocket Workbench & AmigaDOS Reference Order Form

The **Pocket Workbench & AmigaDOS Reference** will be available in the shops, but you can order a copy of this book right now, direct from our own Mail Order department. Postage and packing is FREE - you don't even need a stamp to send this order off!

Please send me: (tick as appropriate)

.....copy/copies of The **Pocket Workbench & AmigaDOS Reference** at £9.95 each

Method of payment (please tick one):
 VISA ACCESS CHEQUE P/O

CARD NUMBER

Expiry date:

Please tick here if you do not wish to receive direct mail from other companies:

Your name

Your address

.....

.....

Your signature

Now send this form to:

**Future Leisure Books Offer
 Future Publishing Ltd
 Freepost
 Somerton
 Somerset TA11 7BR**

For office use only:

ORDER CODE: FLB017A

BBASE III

Fish disk 860

A long time ago, I enthused about *bBase II*, a database program that actually did the job with no fuss, no mess and a fair amount of elegance. Now that program has been updated to version III, has become shareware and has had a vast number of extra features added.

The program on Fish disk 860 is a demo version – it can read databases of up to 600 records and save only up to 30 records. However, other than that it has no restrictions – so you can start to create your database while you're waiting for your shareware fee to be processed. The program requires about 800K of RAM to run if you have a reasonable-sized database – so it won't work if you only have 512K of RAM.

There are still some restrictions on the program – most annoying is that you can only have a maximum of nine fields per record. If that sounds like a reasonable number, consider an address book database with first name, last name, four address fields plus one for a postcode, two phone fields (home and work) – and that's your nine used up already. However, you can also choose to have a "notes" field, where you can store up to 16 lines of extra text for each record – so suddenly the field limitation isn't so bad. The database is limited to a maximum of 1,250 records or a file size of 310K, whichever comes first.

There are no real layout options either, but again this isn't too bad – *bBase III* isn't really designed to be an incredibly graphical animal, it's there simply to hold your data. On the other hand, there's a "tag records" feature (which enables you to mark a selection of records for printing, saving as a separate file or deleting), the ability to sort on any field, a fast search and many other options which make this a program well worth checking out. You can even encrypt a file so that users without the correct password can't access it. (Actually, it encrypts the

file and saves it to disk; to access it you must give the password, whereupon the file is decoded and a "plain" version saved to the disk.)

If you're after a database with not too much in the way of graphical frills but powerful and easy to use, *bBase III* may be the one for you.

Program rating 9/10

MINTERM

Fish disk 560


If Boolean algebra brings you out in cold sweats, *Minterm* will help you to sleep peacefully at night. It solves Boolean problems at the drop of a hat, and can deal with up to 15 different variables (provided that they're named a, b, c and so on).

The program can accept a formula either as a complete term, as an incomplete term, or as values from a logic table. Entering formulae is simple: the expression "NOT a AND b AND NOT c OR a AND b AND NOT c OR a AND b AND c", for example, is entered as "-ab-c + ab-c + abc", and a split second later the program comes back with "b-c + ab", or in other words "b AND NOT c OR a AND b". (If you've got no idea what I'm talking about by now, move on to the next review. This one's not for you.)

This in itself would be useful (if you need to solve such problems), but *Minterm* will also deal happily with the results of logic tables. For this, you must make sure that your table is in the right format (the documentation tells you what this is), and then enter the numbers of the table's rows that correspond to a "1" or TRUE output. Again, it only takes a second and the formula is produced that creates that logic table. Oh, if only I'd had this during my O-level Computer Studies course...

This is an elegant little program which does its task nicely. Even better, it's freeware. Recommended for maths and computer students and electronics nerds everywhere.

Program rating 8/10



Disk Australia: more tutorials, reviews and articles than you can shake a stick at, packed on to three disks. Bewdy, mate (I believe the expression is).

And now for something completely different... a selection of programs and disk magazines sent into the Amiga Shopper offices over the last month or two. Kicking off, we have:

DISK AUSTRALIA ISSUE 6

Disk Australia is a mammoth three-disk package, shipped in its own disk box, all the way from... Clapham. No, not really. This antipodean offering is full of articles on the three disks, as well as a virus checker (sadly, likely to be out of date by the time it's shipped), animations (the copy I received had Eric Schwartz's excellent *Skydive* on it), some PD, art, music, and even part one of an Australian holiday guide.

This really is a "magazine on a disk". Unlike many would-be disk magazines, which are just collections of shareware and PD linked by a menu, *Disk Australia* has articles on just about any subject you care to name – and they seem to be well written, too. (Although hey, guys – a headline like "Queensland – full of islands" isn't the most inspiring thing I've ever read!) Topics include software reviews, error codes, techie

jargon, ANSI codes, C and Assembly language programming, how to compile a program, a *DPaint* tutorial... and on and on.

My only real complaint (and it's not really much of a gripe) is that the boot disk is disk B, not A. Why? On the other hand, you don't actually need to boot from the floppy at all, if you don't want – there's no slick animated intro here, just loads of solid info.

If you're looking for a disk magazine with plenty of information, rather than slick graphics, *Disk Australia* is well worth checking out. Its price (£20 for three months' subscription, £37 for six months') may seem a bit steep, but remember that you get at least three disks per month, in their own plastic disk box. If you just want one issue, it'll cost you £7.

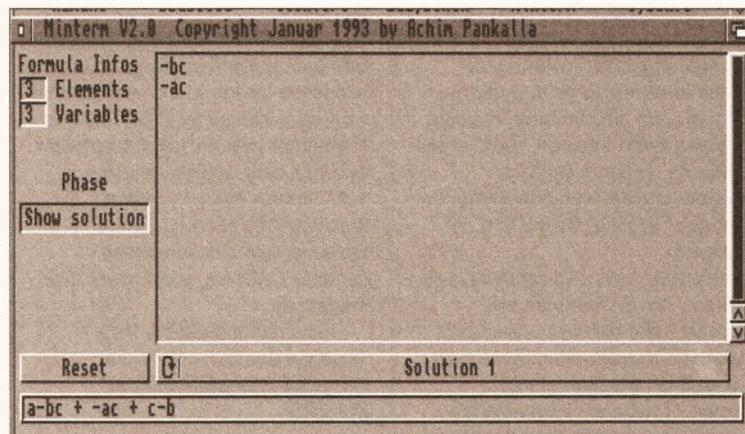
To subscribe, send your name and address, together with your credit card details (Access, Visa, MasterCard and Eurocard are accepted) or, if you really must, a cheque or postal order, to: Argyle Publishing, PO Box 418, Cowandilla, South Australia 5033, Australia.

Value for money 8/10

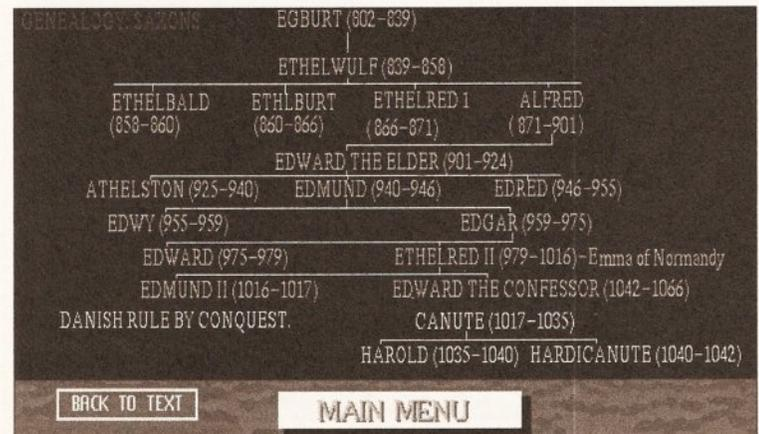
HISTORY OF ENGLAND 1

Licenseware, £4.50

History of England 1 is subtitled "Kings and Queens" and gives



Now you can sleep peacefully at night, secure in the knowledge that Minterm is taking care of your Boolean algebra homework – and getting it right...



Ah, the pre-Norman kings – Alfred the Great, Ethelred the Unready, Ethelbald the Tonsorially Challenged – now that's what I call the history of England!

details of all the British kings and queens, from Egbert right up to Liz Two – as well as some “incidental” people such as Phil the Greek and Chuck. It’s a two-disk set, and contains not only text about each person but also a family tree and even some pictures.

I do have one or two complaints. (You’d be disappointed if I didn’t.) First off, although it’s a two-disk set, the two are totally separate programs – it would have been nice to be able to get from one to the other without having to actually double-click it. Also, the interface isn’t totally consistent – there’s a loading screen which requires you to press the space bar to continue on one disk that isn’t present on the other. Given that these programs are presumably intended mostly for children, consistency is very important. However, that aside, most small kids are likely to be inclined to use their Amiga to learn about kings and queens more readily and enthusiastically than they are to read a textbook on the subject, and assuming you want your rug rat to know all about the monarchy, you could do worse than to get hold of this licenseware.


It’s available from any CLR distributor, and was sent to us by Essex Computer Systems, 118 Middle Crockerford, Basildon, Essex SS16 4JA. The cost is £4.50 plus 75p postage and packing.

Value for money 7/10

MASKED ARTIST S/S

Masked Artist is an Amiga artist who has created this disk full of freeware cartoon illustrations, together with background music. The quality of the illustrations is extremely high, and the disk is well worth getting just to marvel that people can create this sort of stuff when you’re stuck drawing boxes and circles with *DPaint*.

That’s all there is to say, really – the whole slideshow lasts less than



Sly Stallone gets the Masked Artist treatment... The disk is an impressive demonstration of what you can do using Amiga art packages, and fun too.

five minutes, but it’s still well worth the £1.50 it costs. You can get the disk – and write to the Masked Artist – at Computer & Design Services, Dept PD, 24 Blackmoor Croft, Tile Cross, Birmingham B33 0PE. Ask for Masked Artist S/S, No. A-111.

Value for money 8/10

EASYCALC

Roberta Smith DTP disk BU108

EasyCalc is just about the best shareware spreadsheet I’ve seen running on the Amiga. Although it has limitations and isn’t perfect, it’s certainly perfectly usable for just about anything you might want to do – certainly at the small business or home use level. It’s just £15, and is written by Yorkshireman Andrew Woods (although we won’t hold that against him). Registration entitles you to a copy of the most up-to-date version of the program, free upgrades, a telephone hotline for problems, and support for something called “Dreamlink”, which will enable plug-in modules such as a print spooler to be added.

EasyCalc Version 1.0a (SHAREWARE) - Copyright (c) 1992-3 Andrew Woods			
B 4			
Load	Save	Print	B I U P L C R Prec Lock Unlock Format
A	B	C	D
1 This worksheet demonstrates all the EasyCalc functions available:			
2			
3	Range to work on:	Functions:	
4	5	abs(1.2)	1.2
5	6	atn(1.2)	0.8760581
6	9	cint(1.2)	1
7	12.3	cos(1.2)	0.3623578
8		deg(1.2)	68.75697
9	Total:	exp(1.2)	3.328117
10	Average:	fix(1.2)	1
11	Minimum value:	int(1.2)	1
12	Maximum value:	log(1.2)	0.1823214
13		rnd(150)	11.22544
14	All the standard maths operators:		
15	10 + 2	12	sign(-3)
16	10 - 2	8	sin(1.2)
			0.9320391

EasyCalc: easily the best shareware Amiga spreadsheet on the market – you may well find that you don’t even need to look at commercial alternatives.

Once you’ve launched it, you’ll be amazed at how easy *EasyCalc* is to use. If you’re used to spreadsheets on platforms like Windows or the Mac you’ll have no trouble getting to grips with it – although the lack of scroll bars means that scrolling around the document may take some getting used to. (You scroll around by clicking on the left, right, top or bottom of the spreadsheet area. Many spreadsheet users will be used to this selecting the whole row or column.)

You enter data and formulae by just typing them in – a formula starts with an “=” sign. Unlike at least one other shareware spreadsheet, typing in text will automatically place that text in the cell – there’s no need to signify that it’s text with a quote mark or any other irritating protocol.

You can alter the size of columns either for one column or for the whole spreadsheet – you change the size of one column using the cursor left and right keys, so you can see the effect of the change as you make it. There’s a small “toolbar” above the spreadsheet area which enables you to select typestyle – bold, italic, underline or plain – and alignment – left, right or centre – without the trouble of having to go to a menu, and there are also buttons for **Load**, **Save** and **Print**. You can “lock” a cell so that its contents can’t be changed, and you can also select the number of decimal places that are displayed.

Inserting rows and columns is no problem, and all formulae cell references are retained – you don’t have to go through altering them all to take this new column into account. If you copy a formula and paste it into another location, the cell references are automatically adjusted – so, for instance, you can

total column A, copy and paste that formula to the bottom of column B and the figure will be the total of B. (This is called using “relative” cell references. If you want “absolute” references to be copied and pasted, you can do this too.)

The only real problem I found was that I couldn’t get numbers to centre- or left-align – they insisted on sitting at the right of the column. Even with that complaint, though, this really is an excellent program. It’s nice to see programmers deciding that their shareware should compete on equal terms with full commercial programs – too many programmers of things like spreadsheets and databases seem to think that just because they’ve hacked something together, they should immediately release it on an unsuspecting public, regardless of its inelegance or the presence of major bugs. The fact that Andrew offers phone support to registered users shows how confident he is of his program’s stability – even a real masochist wouldn’t do that unless he’d tested the program thoroughly!

All in all, this is a program that I can heartily recommend to anyone who wants a spreadsheet for the Amiga. You should certainly check it out if you’re considering splashing out on a commercial package – you may well find that this does the job perfectly well.

Program rating 9/10

SCANNER ISSUE 13

Finally this month, I must mention *Scanner* – one of the most consistent disk magazines around. I’ve just been sent issue 13, which contains the usual selection of PD, reviews, articles, jokes and so on. The disk is controlled by a menu which loads on booting, and quitting most programs or the text viewer takes you back to that menu. The mag comes on two disks, so you get good value for money. And since we’re now on issue 13, you can be fairly sure that it’s not just a flash in the pan.

Scanner costs £3 per issue plus 50p postage and packing, or you can subscribe for the whole year for £18 – no extra charge for P & P. You can even order your annual subscription by credit card. It’s well worth a subscription, too – I’ve been impressed by every issue I’ve received, which is something I certainly can’t say about many disk magazines.

Scanner is available from Telescan Computer Services, Handsworth Road, Blackpool FY1 2RF.

Value for money 10/10



continued on page 112

CUT TICK & POST CUT TICK & POST CUT, TICK & POST

TEL OR FAX HOTLINE (0) 204 4669333

PD SOFT (AS28) 100 BRYANT AVE, SOUTHEASTON-ON-SEA, ESSEX, S51 2YD



EDUCATIONAL DISKS

- 1- V13 PLAY & READ CHALLENGE (2) Education prog for under 7s
- 1- V546 KIDS PAINT A painting program designed for children. Includes various colours & speech.
- 1- V584 FASTFACTS, Everything you ever needed to know about the solar system. WORDMAP Produces different sorts of Maps. PLANETS Instant locations
- 1- V776 AMOS LESSON 1 The best Amos Tutorial program. APD151
- 1- V792 KIDS GAMES Includes Geography, Math, Science and Word Games. Also contains Wheel of Fortune.
- 1- V793 AMIGA BEGINNER Use as guide for it! A tutorial for the beginner on using your Amiga! Covers Cl & WB.
- 1- V824 ELEMENT v.3.0 Nice interactive display of the Periodic Table of Elements.
- 1- V825 WORLD DATA BANK Using a database of coordinates of the CIA; it will draw maps in cylindrical or spherical projections in degrees of magnification.
- 1- V843 DESERT STORM You can select Maps, and all information surrounding the Desert Storm Attack.
- 1- V849 LANGUAGE TUTOR v1.0 Spanish & Italian.
- 1- V881 SECOND WORLD WAR Excellent information production.
- 1- V908 DPAINT TUTOR Do you have DPaint, then learn to use it.
- 1- V927 CL TUTOR Helpful program to understand how to use Cl & Shell.
- 1- V933 GCSE MATHS Program to help with the GCSE maths course.
- 1- V940 MATHS4AD Simple math problems to solve. REFLEXTEST Tests addition, subtraction & multiplication on any subject you want! Easy Start
- 1- V944 AMIGA WORLD Contains information about every country on Earth
- 1- V1015 JAPANESE 2 programs to help teach Japanese. Word-a-day & Vocabulary. 1019 words database.

AMIGA BOOKS

- 1- AMIGADOS QUICK REFERENCE If you just got your New Amiga & the Amiga DOS manuals, this is for you!
- 1- USING AREXX ON THE AMIGA If you have an Amiga, then you can use this as a manual. Includes a disk £26.99
- 1- AMIGA C FOR BEGINNERS If you want to learn to program from the basics then this is the book for you £14.99
- 1- AMIGA DOS INSIDE & OUT If Cl & Shell is hard to learn or you need a complete reference, then this is it £19.99
- 1- AMIGA FOR THE BEGINNERS If you're a Hep is required then here it is £12.99

CDTV: CD ROMS

- 1- CD1 FRED FISH DISKS The complete collection from disk 1 to £60.99
- 1- CD2 FRED FISH DISKS The complete collection from disk 661- £119.99

VHS VIDEO TAPES

- 1- AMIGA PRIMER Get the facts on getting started. 50 mins. Workbench £15.99
- 1- STAR WARS ANIMATION 1 a 24 bit raytraced video by Tobias Richter. 25 mins long and took 6 weeks to render. £11.99

FULL REGISTERED VERSIONS

- 1- COMPLETE A64 PACKAGE v2.0 With interface & Full Commercial software. Transfers disks from your original 64 disk drive. Full version of the program £44.99
- 1- GSI FORMULA ONE 1 a management game on the Amiga. £4.99
- 1- G52 POWERBASE is a database that should cater for everyone needs. Stores up to 100 records. £4.99
- 1- G53 EARLY LEARNING MATHS Teach young children ages 5-9 with nice large fun school 11 type graphics. £4.99
- 1- G54 SPELLIE COPTER One of the best educational games on the market. Great graphics £4.99

ERIC SCHWARTZ

- 1- 1700 ANTI-LEMMINGS (2) 2Mb
- 1- 2133 GULF WAR CONFLICT 2Mb
- 1- 2307 AMY AT THE MOVIES (1) 2Mb
- 1- 2311 AMY vs WALKER (1) 2Mb
- 1- 2384 AMY AT THE BEACH (2) 3Mb
- 1- 2478 UNSPORTING 2Mb
- 1- 2500 THE SKY DRIVE v.4
- 1- 2604 QUALITY TIME (4) 5Mb
- 1- 3077 BAIT MASKING 2Mb

VARIOUS UTILITIES

- 1- V16 AQUARIUM Turns your screen into an eye-catching Fish tank.
- 1- V109 PRINT STUDIO Excellent for printing graphic pictures or text.
- 1- V215 DISKMASTER v.2 Copies files from one disk to another.
- 1- V262 DUPLICATION & BACKUP Super Dup, Turbo Copy, Sanity copy
- 1- V277 FORTRAN-v7 v1.3c Com-Link & run time support files.
- 1- V279 CROSSWORD CREATOR Creates crosswords. UPDATED VERSION
- 1- V298 NORTHC v1.3 The Complete C language with all files needed (2)
- 1- V301 EYE OF THE BEHOLDER With 1000+ strategies & solutions.
- 1- V323 ANALYTICAL SPREAD SHEET The best spread sheet. (2)
- 1- V332 PUT PROGRAM Predict which horse will win the race
- 1- V350 BUSINESS CARD MAKER Design your own Business cards
- 1- V364 600 BUSINESS LETTERS Over 600 Standard Business Letters
- 1- V390 DESK TOP PUBLISHING Extra features, Text & Graphics Editors
- 1- V392 AMICASH BANKIN Best bank program that I have ever used
- 1- V400 CHEMESTICS v2.1c Draws molecules using the colour model.
- 1- V401 WINDOWBENCH v1.0 (2) Workbench 2 replacement / Upgrade for all Workbench v1.3 users.
- 1- V420 CURSOR BASIC COMPILER Complete Amiga Basic program
- 1- V424 ANTI-FLICKER Solid to stop the flicker in High Res mode during some programs operations.

V877 BROMMYER TOOLS

GoalTools to design your user interface to your own programs using all of Amiga DOS 2.0+ new features. Also RegTools.

V878 ANIMATION UTILS

Includes a collection of shell related puzzles. Includes a collection of fractal related puzzles. Includes a collection of fractal related puzzles.

V879 ANIMATION UTILS

Includes a collection of fractal related puzzles. Includes a collection of fractal related puzzles. Includes a collection of fractal related puzzles.

V880 ANIMATION UTILS

Includes a collection of fractal related puzzles. Includes a collection of fractal related puzzles. Includes a collection of fractal related puzzles.

V881 ANIMATION UTILS

Includes a collection of fractal related puzzles. Includes a collection of fractal related puzzles. Includes a collection of fractal related puzzles.

V882 ANIMATION UTILS

Includes a collection of fractal related puzzles. Includes a collection of fractal related puzzles. Includes a collection of fractal related puzzles.

V883 ANIMATION UTILS

Includes a collection of fractal related puzzles. Includes a collection of fractal related puzzles. Includes a collection of fractal related puzzles.

V884 ANIMATION UTILS

Includes a collection of fractal related puzzles. Includes a collection of fractal related puzzles. Includes a collection of fractal related puzzles.

V885 ANIMATION UTILS

Includes a collection of fractal related puzzles. Includes a collection of fractal related puzzles. Includes a collection of fractal related puzzles.

V886 ANIMATION UTILS

Includes a collection of fractal related puzzles. Includes a collection of fractal related puzzles. Includes a collection of fractal related puzzles.

V887 ANIMATION UTILS

Includes a collection of fractal related puzzles. Includes a collection of fractal related puzzles. Includes a collection of fractal related puzzles.

V888 ANIMATION UTILS

Includes a collection of fractal related puzzles. Includes a collection of fractal related puzzles. Includes a collection of fractal related puzzles.

V892 SCREEN BLANKERS

Includes a collection of fractal related puzzles. Includes a collection of fractal related puzzles. Includes a collection of fractal related puzzles.

V893 LYAPUNOVA v1.0

Includes a collection of fractal related puzzles. Includes a collection of fractal related puzzles. Includes a collection of fractal related puzzles.

V894 SYSTEM OPTIMIZER

Includes a collection of fractal related puzzles. Includes a collection of fractal related puzzles. Includes a collection of fractal related puzzles.

V895 HAM-8 VISTAS (2)

Includes a collection of fractal related puzzles. Includes a collection of fractal related puzzles. Includes a collection of fractal related puzzles.

V896 HAM-8 VISTAS (2)

Includes a collection of fractal related puzzles. Includes a collection of fractal related puzzles. Includes a collection of fractal related puzzles.

V897 HAM-8 VISTAS (2)

Includes a collection of fractal related puzzles. Includes a collection of fractal related puzzles. Includes a collection of fractal related puzzles.

V898 HAM-8 VISTAS (2)

Includes a collection of fractal related puzzles. Includes a collection of fractal related puzzles. Includes a collection of fractal related puzzles.

V899 HAM-8 VISTAS (2)

Includes a collection of fractal related puzzles. Includes a collection of fractal related puzzles. Includes a collection of fractal related puzzles.

V900 HAM-8 VISTAS (2)

Includes a collection of fractal related puzzles. Includes a collection of fractal related puzzles. Includes a collection of fractal related puzzles.

V901 HAM-8 VISTAS (2)

Includes a collection of fractal related puzzles. Includes a collection of fractal related puzzles. Includes a collection of fractal related puzzles.

V902 HAM-8 VISTAS (2)

Includes a collection of fractal related puzzles. Includes a collection of fractal related puzzles. Includes a collection of fractal related puzzles.

V903 HAM-8 VISTAS (2)

Includes a collection of fractal related puzzles. Includes a collection of fractal related puzzles. Includes a collection of fractal related puzzles.

V904 HAM-8 VISTAS (2)

Includes a collection of fractal related puzzles. Includes a collection of fractal related puzzles. Includes a collection of fractal related puzzles.

V905 HAM-8 VISTAS (2)

Includes a collection of fractal related puzzles. Includes a collection of fractal related puzzles. Includes a collection of fractal related puzzles.

V906 HAM-8 VISTAS (2)

Includes a collection of fractal related puzzles. Includes a collection of fractal related puzzles. Includes a collection of fractal related puzzles.

V907 HAM-8 VISTAS (2)

Includes a collection of fractal related puzzles. Includes a collection of fractal related puzzles. Includes a collection of fractal related puzzles.

V908 HAM-8 VISTAS (2)

Includes a collection of fractal related puzzles. Includes a collection of fractal related puzzles. Includes a collection of fractal related puzzles.

V909 HAM-8 VISTAS (2)

Includes a collection of fractal related puzzles. Includes a collection of fractal related puzzles. Includes a collection of fractal related puzzles.

V910 HAM-8 VISTAS (2)

Includes a collection of fractal related puzzles. Includes a collection of fractal related puzzles. Includes a collection of fractal related puzzles.

V911 HAM-8 VISTAS (2)

Includes a collection of fractal related puzzles. Includes a collection of fractal related puzzles. Includes a collection of fractal related puzzles.

V912 HAM-8 VISTAS (2)

Includes a collection of fractal related puzzles. Includes a collection of fractal related puzzles. Includes a collection of fractal related puzzles.

V913 HAM-8 VISTAS (2)

Includes a collection of fractal related puzzles. Includes a collection of fractal related puzzles. Includes a collection of fractal related puzzles.

V914 HAM-8 VISTAS (2)

Includes a collection of fractal related puzzles. Includes a collection of fractal related puzzles. Includes a collection of fractal related puzzles.

V915 HAM-8 VISTAS (2)

Includes a collection of fractal related puzzles. Includes a collection of fractal related puzzles. Includes a collection of fractal related puzzles.

V916 HAM-8 VISTAS (2)

Includes a collection of fractal related puzzles. Includes a collection of fractal related puzzles. Includes a collection of fractal related puzzles.

V917 HAM-8 VISTAS (2)

Includes a collection of fractal related puzzles. Includes a collection of fractal related puzzles. Includes a collection of fractal related puzzles.

V918 HAM-8 VISTAS (2)

Includes a collection of fractal related puzzles. Includes a collection of fractal related puzzles. Includes a collection of fractal related puzzles.

V919 HAM-8 VISTAS (2)

Includes a collection of fractal related puzzles. Includes a collection of fractal related puzzles. Includes a collection of fractal related puzzles.

V920 HAM-8 VISTAS (2)

Includes a collection of fractal related puzzles. Includes a collection of fractal related puzzles. Includes a collection of fractal related puzzles.

V921 HAM-8 VISTAS (2)

Includes a collection of fractal related puzzles. Includes a collection of fractal related puzzles. Includes a collection of fractal related puzzles.

V922 HAM-8 VISTAS (2)

Includes a collection of fractal related puzzles. Includes a collection of fractal related puzzles. Includes a collection of fractal related puzzles.

V923 HAM-8 VISTAS (2)

Includes a collection of fractal related puzzles. Includes a collection of fractal related puzzles. Includes a collection of fractal related puzzles.

V924 HAM-8 VISTAS (2)

Includes a collection of fractal related puzzles. Includes a collection of fractal related puzzles. Includes a collection of fractal related puzzles.

V925 HAM-8 VISTAS (2)

Includes a collection of fractal related puzzles. Includes a collection of fractal related puzzles. Includes a collection of fractal related puzzles.

V926 HAM-8 VISTAS (2)

Includes a collection of fractal related puzzles. Includes a collection of fractal related puzzles. Includes a collection of fractal related puzzles.

V927 HAM-8 VISTAS (2)

Includes a collection of fractal related puzzles. Includes a collection of fractal related puzzles. Includes a collection of fractal related puzzles.

V2396 PETERS GUESS

Includes a collection of fractal related puzzles. Includes a collection of fractal related puzzles. Includes a collection of fractal related puzzles.

V2411 TALL WAR Strategy

Includes a collection of fractal related puzzles. Includes a collection of fractal related puzzles. Includes a collection of fractal related puzzles.

V2432 GOLDEN INVADERS

Includes a collection of fractal related puzzles. Includes a collection of fractal related puzzles. Includes a collection of fractal related puzzles.

V2433 DRAGON TILES

Includes a collection of fractal related puzzles. Includes a collection of fractal related puzzles. Includes a collection of fractal related puzzles.

V2447 CONDOUR Fruit Machine

Includes a collection of fractal related puzzles. Includes a collection of fractal related puzzles. Includes a collection of fractal related puzzles.

V2448 CRASHY SUE

Includes a collection of fractal related puzzles. Includes a collection of fractal related puzzles. Includes a collection of fractal related puzzles.

V2450 SMOULTRY V

Includes a collection of fractal related puzzles. Includes a collection of fractal related puzzles. Includes a collection of fractal related puzzles.

V2451 SUPER DUAL v1.5

Includes a collection of fractal related puzzles. Includes a collection of fractal related puzzles. Includes a collection of fractal related puzzles.

V2452 FANCY PRINTING DISK

Includes a collection of fractal related puzzles. Includes a collection of fractal related puzzles. Includes a collection of fractal related puzzles.

V2453 UDRAW v1.1

Includes a collection of fractal related puzzles. Includes a collection of fractal related puzzles. Includes a collection of fractal related puzzles.

V2454 HAM-8 VISTAS (2)

Includes a collection of fractal related puzzles. Includes a collection of fractal related puzzles. Includes a collection of fractal related puzzles.

V2455 HAM-8 VISTAS (2)

Includes a collection of fractal related puzzles. Includes a collection of fractal related puzzles. Includes a collection of fractal related puzzles.

V2456 HAM-8 VISTAS (2)

Includes a collection of fractal related puzzles. Includes a collection of fractal related puzzles. Includes a collection of fractal related puzzles.

V2457 HAM-8 VISTAS (2)

Includes a collection of fractal related puzzles. Includes a collection of fractal related puzzles. Includes a collection of fractal related puzzles.

V2458 HAM-8 VISTAS (2)

Includes a collection of fractal related puzzles. Includes a collection of fractal related puzzles. Includes a collection of fractal related puzzles.

V2459 HAM-8 VISTAS (2)

Includes a collection of fractal related puzzles. Includes a collection of fractal related puzzles. Includes a collection of fractal related puzzles.

V2460 HAM-8 VISTAS (2)

Includes a collection of fractal related puzzles. Includes a collection of fractal related puzzles. Includes a collection of fractal related puzzles.

V3037 SWS

Includes a collection of fractal related puzzles. Includes a collection of fractal related puzzles. Includes a collection of fractal related puzzles.

V3038 TANK HUNTER A

Includes a collection of fractal related puzzles. Includes a collection of fractal related puzzles. Includes a collection of fractal related puzzles.

V3039 ASTEROIDS v1.0

Includes a collection of fractal related puzzles. Includes a collection of fractal related puzzles. Includes a collection of fractal related puzzles.

V3162 SON OF BLAGGER

Includes a collection of fractal related puzzles. Includes a collection of fractal related puzzles. Includes a collection of fractal related puzzles.

V3163 ATOM CHALLENGE

Includes a collection of fractal related puzzles. Includes a collection of fractal related puzzles. Includes a collection of fractal related puzzles.

V3164 STAR TREK

Includes a collection of fractal related puzzles. Includes a collection of fractal related puzzles. Includes a collection of fractal related puzzles.

V3165 STAR TREK

Includes a collection of fractal related puzzles. Includes a collection of fractal related puzzles. Includes a collection of fractal related puzzles.

V3166 STAR TREK

Includes a collection of fractal related puzzles. Includes a collection of fractal related puzzles. Includes a collection of fractal related puzzles.

V3167 STAR TREK

Includes a collection of fractal related puzzles. Includes a collection of fractal related puzzles. Includes a collection of fractal related puzzles.

V3168 STAR TREK

Includes a collection of fractal related puzzles. Includes a collection of fractal related puzzles. Includes a collection of fractal related puzzles.

V3169 STAR TREK

Includes a collection of fractal related puzzles. Includes a collection of fractal related puzzles. Includes a collection of fractal related puzzles.

V3170 STAR TREK

Includes a collection of fractal related puzzles. Includes a collection of fractal related puzzles. Includes a collection of fractal related puzzles.

V3171 STAR TREK

Includes a collection of fractal related puzzles. Includes a collection of fractal related puzzles. Includes a collection of fractal related puzzles.

V3172 STAR TREK

Includes a collection of fractal related puzzles. Includes a collection of fractal related puzzles. Includes a collection of fractal related puzzles.

V3173 STAR TREK

Includes a collection of fractal related puzzles. Includes a collection of fractal related puzzles. Includes a collection of fractal related puzzles.

V3174 STAR TREK

Includes a collection of fractal related puzzles. Includes a collection of fractal related puzzles. Includes a collection of fractal related puzzles.

V3175 STAR TREK

Includes a collection of fractal related puzzles. Includes a collection of fractal related puzzles. Includes a collection of fractal related puzzles.

STARBARK v1.0

Includes a collection of fractal related puzzles. Includes a collection of fractal related puzzles. Includes a collection of fractal related puzzles.

V2100 STAR TREK

Includes a collection of fractal related puzzles. Includes a collection of fractal related puzzles. Includes a collection of fractal related puzzles.

V2101 STAR TREK

Includes a collection of fractal related puzzles. Includes a collection of fractal related puzzles. Includes a collection of fractal related puzzles.

V2102 STAR TREK

Includes a collection of fractal related puzzles. Includes a collection of fractal related puzzles. Includes a collection of fractal related puzzles.

V2103 STAR TREK

Includes a collection of fractal related puzzles. Includes a collection of fractal related puzzles. Includes a collection of fractal related puzzles.

V2104 STAR TREK

Includes a collection of fractal related puzzles. Includes a collection of fractal related puzzles. Includes a collection of fractal related puzzles.

V2105 STAR TREK

Includes a collection of fractal related puzzles. Includes a collection of fractal related puzzles. Includes a collection of fractal related puzzles.

V2106 STAR TREK

Includes a collection of fractal related

WHERE TO GET IT

There are two main ways to get hold of Amiga PD and shareware: from a bulletin board or from a PD library.

The advantage of using a bulletin board is that often the latest software is uploaded as soon as it's available. On the downside, you need a modem to connect, and you'll have to pay phone charges (and sometimes a connection fee to the bulletin board as well).

There is a growing number of bulletin boards with a wide range of Amiga software available for download. Check out 01-for Amiga (071 377 1358) and the Cheam Amiga Bulletin Board (081 644 8714). Another good option is joining CIX (the Compulink Information eXchange), which not only has Amiga software but also contains conference and file areas

on a wide range of subjects. Many of the *Amiga Shopper* writers have accounts on CIX, so you can get first-hand advice on your problems, too. For more details, call CIX on 081 390 8446 (voice) or 081 390 1255 (modem).

If you don't want to use a bulletin board or haven't got a modem, the other way to get PD software is from a PD house. Many

advertise in *Amiga Shopper*, and you'll find a comprehensive list of names and addresses below. Expect to pay between 99p and about £2.50 per disk - there's often a discount if you buy in bulk, too. As for the difference between the companies which charge 99p and those which charge £2.50 - well, try both types. There are brilliant, totally professional PD houses which charge less than a quid, and there are totally incompetent (dis)organisations which charge more than twice that.

UK PD HOUSES

*An asterisk by a library's name means see its advert in this issue for further details.

A1200 Only PD. Contact B J Cowdall, 27 Pheasant Way, Cirencester, Glos. GL7 1BJ.

AMOS PD, 1 Penmynydd Road, Penlan, Swansea, SA5 7EH.

Amiganuts United, 1 Daffern Avenue, New Arley, Coventry CV7 8GR.

***Anglia PDL,** 30 Victoria Street, Felixstowe, Suffolk, IP11 7EW, ☎ 0394 283494.

Armchair PD, 180 Blackton Close, Newton Aycliffe, Co Durham DL5 7EY.

Astro PD, 3 Skiddaw Court, Nunthorpe, Middlesbrough, Cleveland TS7 ORD.

Batty's PD. Contact Ian or Lynn Battison, 7 Denmark Road, Northampton NN1 5QR ☎ 0604 22456. Membership £3.99 for life.

***Belshaws PD.** 55 Baldertongate, Newark, Notts. NG24 1EU, ☎ 0636 72503.

BG PD, 6 Peter Street, Whitehaven, Cumbria CA28 7QB.

Blitterchips, Cliffe House, Primrose Street, Keighley, BD21 4NN, ☎ 0535 667469.

C and C PD. Contact Chris Wildman, 3a The Cedars, Tilehurst, Reading, Berks. RG3 6JW, ☎ 0734 411131.

Chris's PD, 22 Merryfields Avenue, Hockley, Essex SS5 5AL.

Colwyn PD. Free, non-profit-making PD, membership £5 per year. Contact Andy Roberts, 17 Gladys Grove, Colwyn Bay, Clwyd

LL29 7YB, ☎ 0492 533442.

CP PD, 3 Dunedin Crescent, Winhill, Burton on Trent, Staffs. DE15 0EJ, ☎ 0283 516736.

Crazy Joe's, 145 Effingham Street, Rotherham, South Yorks, S65 1BL, ☎ 0709 829286.

Deja Vu, 7 Hollinbrook, Beech Hill, Wigan WN6 7SG, ☎ 0942 495261.

Discovery PD, 108 The Avenue, Clayton, Bradford, W. Yorks. BD14 6SJ, ☎ 0274 880066.

Essex Computer Systems, 118 Middle Crockerford, Basildon, Essex, SS16 4JA, ☎ 0268 553963.

***Express PD.** 47 Aberdale Road, West Knighton, Leicester LE2 6GD, ☎ 0533 887061.

George Thompson Services, Bridgegate Centre, Martinfield, Welwyn Garden City, Herts. AL7 1JG, ☎ 0707 391389.

***GVB PD,** 43 Badger Close, Maidenhead, Berks. SL6 2TE, ☎ 0831 649386.

Highland PD. Free list contains lots of education, business and games disks. Contact David Paulin, 255 Drumrossie Avenue, Inverness IU2 3SX ☎ 0463 242431.

Homesoft PD. Contact Chris Home, 23 Stanwell Close, Wincobank, Sheffield S9 1PZ, ☎ 0742 422000.

ICPUG, PO Box 1309, London, N3 2UT, ☎ 081-346 0050.

***KT's PD.** 75 The Drive, Rochford, Essex SS4 1QQ, ☎ 0702 542536.

Langham PD. Contact Richard Payne, 89 Wolverhampton Road,

Codsall, Wolverhampton WV8 1PL.

Logic PD, 8/5 Glenalmond Court, Sighthill, Edinburgh EH11 4BE.

***Mythril PD,** PO Box 68, Romford RM6 6LY.

NBS, 1 Chain Lane, Newport, Isle Of Wight, PO30 5QA, ☎ 0983 529594.

Número Uno. Contact Dillon Eyre, 21 Burstall Hill, Bridlington, N Humberside YO16 5NP, ☎ 0262 671125.

Orbital Software. Contact A Flowers, 37 The Orchard, Market Deeping, Peterborough, Cambs. PE8 8JR, ☎ 0778 342064.

Pathfinder PD, 41 Marion Street, Bingley, W Yorks. BD16 4NQ, ☎ 0274 565205.

***PD Soft,** 1 Bryant Ave, Southend-on-Sea, Essex, SS1 2YD, ☎ 0702 466933.

Riverdene PDL, 30a School Road, Tilehurst, Reading, Berkshire RG3 5AN, ☎ 0734 452416.

Roberta Smith DTP, 190 Falloden Way, Hampstead Garden Suburb, London NW11 6JE, ☎ 081 455 1626.

***Sector 16,** 160 Hollow Way, Cowley, Oxford, ☎ 0865 774472.

Seventeen Bit Software, PO Box 97, Wakefield, West Yorks WF1 1XX, ☎ 0924 366982.

Softville, Unit 5, Stratfield Park, Elettra Avenue Waterlooville, Hants PO7 7XN, ☎ 0705 266509

Software Expressions, Unit 4, 44 Beaulley Road, Southville,

Bristol BS3 1PY, ☎ 0272 639593.

Startronics, 4 Arnold Drive, Droylsden, Manchester M35 6RE, ☎ 061 370 9115.

Tazmania PD. Contact M Hewson, 4 Boutham Avenue, Lincoln LN5 7XZ, ☎ 0522 538706 (after 6 pm).

Telescan Computer Services, Handsworth Road, Blackpool FY5 1SB, ☎ 0253 22296.

***Trevan Designs Ltd,** PO Box 13, Aldershot, Hants. GU12 6YX, ☎ 0483 725905 (modem line).

Vally PD, PO Box 15, Peterlee, Co Durham SR8 1NZ, ☎ 091 587 1195.

***Visage Computers PDL.** 18 Station Road, Ilkeston, Derbyshire DE7 5LD, ☎ 0602 444501.

BUYER BEWARE: Inclusion in this directory does not imply that *Amiga Shopper* endorses or recommends any PD library in any way.

When you write for a catalogue, include an SAE for its return. Some libraries ask that you send a blank disk as well.

If a library is named in a review, this means that that library provided us with the disk reviewed. Given that PD can be freely copied, the same program may well be available legitimately from several libraries.

• If you run a PD library not listed here and wish to be included, or if you want to amend any information given, send full details and a copy of your latest catalogue to: PD Directory, *Amiga Shopper*, 30 Monmouth Street, Bath, Avon BA1 2BW.



WORLD CLASS PERIPHERALS FOR THE

AMIGA

NOW AT NEW LOW PRICES!

ACCELERATORS FOR AMIGA 1500 AND 2000

If you use your Amiga for DTP, ray tracing, graphics or any other serious application, you'll appreciate the power that an accelerator brings. Accelerators replace the main processor with a faster version and by doing so the speed of the Amiga is dramatically improved.

GVP offer a range of A1500/A2000 accelerators that simply outstrip the competition for speed and specifications. Their G-Force range includes the fastest Amiga accelerator available (the 68040 33MHz version) whilst offering a range of functions, such as 32-bit RAM upgrades, SCSI interfaces and maths co-processors. If you're looking for ways to boost the power of your Amiga, then you can't beat the GVP G-Force range!



FAST! 32-bit TECHNOLOGY

G-FORCE ACCELERATORS	030 25MHz	030 40MHz	030 50MHz	040 33MHz
Speed MIPS*	7.48	12.1	15	30
Processor	68030EC	68030EC	68030	68040
Maths Co-Pro.	68882 included	68882 included	68030 included	In 68040 processor
Std 32-bit RAM	1Mb	4Mb	4Mb	4Mb
Max 32-bit RAM	13Mb	16Mb	16Mb	32Mb
Extras	SCSI	SCSI	SCSI	SCSI Ser/Par
PRICE	£399	£699	£999	£1299
	INC VAT UPG 0110	INC VAT UPG 0430	INC VAT UPG 0533	INC VAT UPG 0740

*MIPS: Millions of instructions / second, a normal Amiga runs at ~87 MIPS

PLUG-IN HARD DRIVE & ACCELERATOR FOR AMIGA 500 AND AMIGA 500PLUS

The A530 is a unique combination of a hard drive, RAM board and an accelerator. Inside is a full Motorola 68EC030 processor running at 40MHz making your Amiga faster than you thought possible. The A530, with a maths co-processor, is up to 300 times faster than a standard A500! The new processor and 32-bit SIMMs is joined by up to 8Mb of 32-bit RAM, which further enhances its performance.

Features Include:

- 40MHz 68030EC Processor
- Up to 8Mb 32-bit Memory, 1Mb fitted
- Cut Off Switch For Game Compatibility
- Designer Styling to Match the A500
- Dedicated Power Supply and Fan Unlike Many Competitors
- Mini-slot for Future Expansions
- Factory Installed Hard Disk
- High Speed DMA SCSI Controller



PC EMULATOR

PLUS INTO THE HD8+ OR A530 TO ALLOW YOU TO RUN PC COMPATIBLE SOFTWARE ON YOUR AMIGA

286-16MHz EMU 0500 **£99** INC VAT

PLUG-IN HARD DRIVE FOR AMIGA 500 AND AMIGA 500PLUS

A hard drive will have an immediate effect on your Amiga. Where you used to constantly swap disks, wait for files and programs to load and sit around waiting for disk accesses, you'll now be pushed to same way as floppy disks, but can hold a great deal more information and access this data much quicker.

The A500-HD8+ provides the ultimate in hard drive performance, it can also increase the memory of your Amiga, and provide PC compatibility. Features include:

- Ultra Fast Access SCSI HD
- Up to 8Mb of FAST RAM
- Mini-slot for Future Expansions
- Cut Off Switch For Game Compatibility
- Designer Styling to Match the A500
- Dedicated Power Supply and Fan Unlike Many Competitors
- High Speed DMA SCSI Controller - Can Handle 7 Devices



A530 HARD DRIVE & 40MHz ACCELERATOR

42Mb	80Mb	120Mb
£699	£799	£899
£499	£599	£699
INC VAT - HAR 0962	INC VAT - HAR 0968	INC VAT - HAR 0974

HD8+ HARD DRIVES

42Mb	80Mb	120Mb
£299	£399	£499
£249	£349	£399
INC VAT - HAR 0840	INC VAT - HAR 0888	INC VAT - HAR 0922

GRAPHICS CARD FOR A1500/A2000/A3000/A4000



ALL-IN-ONE GRAPHICS CARD
Impact Vision 24 is a fully featured video card. Unlike other graphics cards which require you to buy extra modules later, IV24 has everything you could want from a video board built-in!

Included with IV24 is GVP's custom Video Interface Unit (VIU). This gives you more choices for in and outputting video signals than any other Amiga peripheral on the market. VIU-CT splitter provides additional RGB, Y, R-Y and B-Y output.

FREE SOFTWARE WITH IV24

Create stunning 3D rendered images, retouch captured images and wipe between 2 video sources using 50 packaged video transitions for production studio effects. Also included is MacroPaint 2, a powerful 24-bit graphics package which can paint in 16.8 million colours.

- 1.5m 24-bit, 16.8million Colour Buffer
- Real-time Framegrabber/Digitiser
- De-Interlaced, Video Flicker Fixer
- Movable/Sizeable PIP (Picture-in-Picture)
- 2 Video Genlock (RGB & Composite)
- 768 x 580 Resolution
- Captured Image Retouching/Processing
- Tinting/Character Generation
- Real-time 24-bit Painting
- Animation/3D Rendering
- FREE! Calligari 24, MacroPaint 2, MyLad and Desktop Darkroom Software

IV24 inc VIU-S	IV24 inc VIU-CT
£1499	£1899
£999	£1299
INC VAT - VID 7024	INC VAT - VID 7134

VIDEO GENLOCK FOR ALL AMIGAS

G-Lock is a fully featured Genlock, which allows you to mix Amiga text and images with moving video pictures. You can then send the combined result back to your video recorder for recording.

- Two Composite Video Inputs or S-Video (V/C) Input
- Simultaneous Composite & S-Video and RGB Output
- Video Processor - Real Time Software Control of Video Attributes (Sharpness, Gain, Brightness etc)
- AReXX Compatible
- Works with Flicker Fixers
- Multiple Keyer Modes
- Full Audio Support

G-LOCK £349 £299 INC VAT - VID 2500

HARD DRIVE CARD FOR A1500/A2000/A3000/A4000



The HC8+ hard drive card gives the ultimate in hard drive performance and can be used to increase your Amiga's RAM.

- High Speed DMA SCSI Controller - Can Handle 7 Devices
- Ultra Fast Access
- SCSI Hard Drive
- Up to 8Mb of FAST RAM
- Direct Memory Access Style Design

0Mb	40Mb	80Mb	120Mb
£129	£299	£349	£429
£129	£299	£349	£429
INC VAT - HAR 1002	INC VAT - HAR 1012	INC VAT - HAR 1022	INC VAT - HAR 1032

IMAGE PROCESSING FOR ALL AMIGAS WITH 3Mb RAM

Image FX is a complete solution for all your image creation and editing needs. It has a vast range of facilities, can read and write to many other different file formats and directly controls a wide variety of hardware.

- 24-bit Painting
- AReXX Compatible
- Virtual Memory Support
- Load, Save and Convert to the Following Formats: ANIM, BMP, Clipboard, DCTV, DPIX, GIF, HAM-E, ILM, IMPULSE, JPEG, RENOVATION, SCULPT, TARGA, TIFF AND MORE
- Scanning, Framgrabbing & 24-bit Board Support Comes with Modules for Several Popular Hardware Devices: JX100, IV24, AA Chipset
- Create Animations
- Numerous Special Effects Edge Feathering, Shading, Alpha Channel, Morphing, Compositing etc

IMAGE FX £199.95 INC VAT - ASI 2002

40MHz ACCELERATOR FOR THE AMIGA 1200



Other A1200 cards claiming to be accelerators only add maths co-processors and extra RAM, whilst the A1230 can provide both of these PLUS an enhanced CPU. This replacement CPU upgrades the A1200's existing processor with a 68030EC processor running at 40MHz!

32-bit RAM and a maths co-processor can also be added, enhancing performance still further. The A1230 doesn't void your Amiga warranty, and is also compatible with PCMCIA standard cards, not preventing their use!

- The First True A1200 Accelerator
- 68030EC Processor Running at 40MHz
- Up to 32Mb of 32-bit RAM
- Easy Fitting Trapdoor Expansion - Doesn't Void Your Warranty
- Doesn't Disable PCMCIA Interface
- Optional 68882 Co-processor - Twice the Speed of a 68861

A1230 40MHz ACCELERATOR

0Mb RAM	4Mb RAM + 40MHz 68882 FPU
NEW!	£599
£299	£499
INC VAT - UPG 1220	INC VAT - UPG 1234

SOUND SAMPLER FOR ALL AMIGAS

Capture sound from an external source and play it back on your Amiga. With GVP's Digital Sound Studio (DSS) you can create your own audio effects for use in games, or make jingles!

- Holds up to 31 Samples in Memory At Once
- Real-time Oscilloscope, Spectrum Analysis, Echo and Reverbation
- Graphic Editing of Wave Forms
- Stereo or Mono Operation
- .MOD File & MIDI Compatible

DSS £39.95 INC VAT - MUS 2500

SCSI/RAM EXPANSION FOR THE AMIGA 1200

Adding RAM or a hard drive to your Amiga will have a considerable impact on its speed. The GVP SCSI/RAM allows you to enhance your Amiga with both. Its SCSI hard drive interface is one of the fastest available, whilst its 32-bit RAM upgrade is based on the same technology as that featured in the best selling A1230.

- Built-in, Full SCSI Hard Drive Interface
- Optional 6Mb of 32-bit RAM
- Optional 68882 Maths Co-processor
- Easy to Fit and Doesn't Void Warranty

SCSI CABLE KIT - £49 INC VAT - HAR 1245

0Mb RAM	4Mb RAM + 33MHz 68882 FPU
NEW!	NEW!
£199	£399
INC VAT - HAR 1200	INC VAT - HAR 1233

VIDEO EFFECTS FOR ALL AMIGAS WITH 3Mb RAM



CineMorph from GVP opens up the world of Morphing, the process of converting one image to another to create dazzling special effects. Currently very popular in music videos and feature films, morphing has become the fashionable video effect to use. Now with CineMorph you can create these stunning effects on your Amiga.

- Supports the AA Chipset
- Static or Full Motion Morphing
- Single Image Warping
- Fast Render Times
- Renders to HAM-E and DCTV

CINEMORPH £49.95 INC VAT - ASC 4422

ALL PRICES INCLUDE VAT - DELIVERY IS FREE OF CHARGE IN THE UK MAINLAND

170593-OP1/5

SILICA SYSTEMS OFFER YOU

- FREE OVERNIGHT DELIVERY: On all hardware orders shipped in the UK mainland.
- TECHNICAL SUPPORT HELPLINE: Team of technical experts at your service.
- PRICE MATCH: We normally match competitors on a "Same product - Same price" basis.
- ESTABLISHED 14 YEARS: Proven track record in professional computer sales.
- £12 MILLION TURNOVER (with 60 staff): Solid, reliable and profitable.
- BUSINESS + EDUCATION + GOVERNMENT: Volume discounts available 081-308 0888.
- SHOWROOMS: Demonstration and training facilities at all our stores.
- THE FULL STOCK RANGE: All of your requirements from one supplier.
- FREE CATALOGUES: Will be mailed to you with offers + software and peripheral details.
- PAYMENT: Major credit cards, cash, cheque or monthly terms (APR 29.8% - written quotes on request).

Before you decide when to buy your new Amiga products, we suggest you think very carefully about WHERE you buy them. Consider what it will be like a few months after you have made your purchase, when you may require additional peripherals or software, or help and advice. And, will the company you buy from contact you with details of new products? At Silica Systems, we ensure that you will have nothing to worry about. We have been established for almost 14 years and, with our unrivalled experience and expertise, we can now claim to meet our customers' requirements with an understanding which is second to none. But don't just take our word for it. Complete and return the coupon now for our latest FREE literature and begin to experience the "Silica Systems Service".

MAIL ORDER HOTLINE 081-309 1111

SILICA SYSTEMS

MAIL ORDER: 1-4 The Mews, Hatherley Rd, Sidcup, Kent, DA14 4DX
Order Lines Open: Mon-Sat 9.00am-6.00pm No Late Night Opening
Tel: 081-309 1111 Fax No: 081-308 0508

LONDON SHOP: 52 Tottenham Court Road, London, W1P 0BA
Opening Hours: Mon-Sat 9.30am-6.00pm No Late Night Opening
Tel: 071-580 4000 Fax No: 071-323 4737

LONDON SHOP: Selfridges (Basement Arena), Oxford Street, London, W1A 1AB
Opening Hours: Mon-Sat 9.30am-7.00pm Late Night: Thursday - 9pm
Tel: 071-629 1234 Extension: 3914

SIDCUP SHOP: 1-4 The Mews, Hatherley Rd, Sidcup, Kent, DA14 4DX
Opening Hours: Mon-Sat 9.00am-5.30pm Late Night: Friday - 7pm
Tel: 081-302 8811 Fax No: 081-309 0017

ESSEX SHOP: Keddies (2nd Floor), High Street, Southend-on-Sea, Essex, SS1 1LA
Opening Hours: Mon-Fri 10.00am-5.30pm (Sat 9.00am-6.00pm) Late Night: Thursday - 7pm
Tel: 0702 468039 Fax No: 0702 468039

To: Silica Systems, AMSHP-0893-68, 1-4 The Mews, Hatherley Rd, Sidcup, Kent, DA14 4DX

PLEASE SEND A 64 PAGE AMIGA COLOUR CATALOGUE

Mr/Mrs/Miss/Ms: Initials: Surname:

Company Name (if applicable):

Address:

Postcode:

Tel (Home): Tel (Work):

Which computer(s), if any, do you own?

68P

AMIGA FORMAT SPECIAL

The price
is £3.95...
it could
save you
TEN TIMES
as much.



**The Good Hardware Guide
on sale July 1st**

AMIGA

NEW LOW PRICES!

FROM SILICA SYSTEMS
THE UK'S No1 AMIGA SPECIALISTS

FREE! ZOO! SOFTWARE PACK - FROM SILICA

ZOO! is the software pack of the year. It includes:
Zool, Transwrite, Pinball Dreams and Striker - Value £127.92.

All Amigas from Silica (excluding A600 Standalone and Amiga 4000) include a FREE ZOO! pack as well as GFA Basic and Photon Paint II.

ZOO! Platform Title of the year - 97% Amiga Comp - Nov '92 £25.99
TRANWRITE Word Processor and Spell Checker £49.95
PINBALL DREAMS Pinball Simulation - 94% AUI - Sept '92 £25.99
STRIKER Soccer Simulation - 94% CU Amiga - June '92 £25.99

ZOO! PACK: £127.92
GFA BASIC v3.5 Powerful Basic Programming Language £50.00
PHOTON PAINT II Powerful Graphics Painting Package £89.95

TOTAL PACKAGE VALUE: £267.87

PLUS! GFA BASIC 3.5 interpreter

TOTAL VALUE: £267.87

AMIGA 500 PLUS CARTOON CLASSICS

SAVE £100! 2Mb VERSION +£30

INCLUDES BUILT-IN BATTERY BACKED CLOCK

FREE! ZOO! PACK + GFA + PHOTON

1 YEAR RETURN TO SILICA WARRANTY

PACK INCLUDES:

- 1Mb AMIGA 500 PLUS £299.99
- BUILT-IN 1Mb DRIVE
- A520 TV MODULATOR
- THE SIMPSONS £24.99
- CAPTAIN PLANET £25.99
- LEMMINGS £25.99
- DELUXE PAINT III £79.99

FREE FROM SILICA (See Top Left) £267.87

TOTAL PACK VALUE: £724.82
LESS PACK SAVING: £525.82
SILICA PRICE: £199.00

1Mb RAM SRP **£199** INC VAT - AMC 0592
 2Mb RAM SRP **£229** INC VAT - AMC 0592 + RAM 0520

AMIGA 600 STANDALONE

2Mb VERSION +£30

FREE! PHOTON PAINT II

1 YEAR ON SITE/AT HOME WARRANTY ON ALL CONFIGURATIONS

We are pleased to offer the Amiga 600 with Photon Paint II, at a new low Silica price of only £199, a full £100 saving off the previous SRP.

PACK INCLUDES:

- 1Mb AMIGA 600 £199.99
- BUILT-IN 1Mb DRIVE
- DELUXE TV MODULATOR
- LEMMINGS £25.99
- FREE FROM SILICA (See Top Left) £267.87

TOTAL PACK VALUE: £289.94
LESS PACK SAVING: £90.94
SILICA PRICE: £199.00

1Mb RAM PREVIOUSLY **£199** INC VAT - AMC 0625
 2Mb RAM PREVIOUSLY **£229** INC VAT - AMC 0625 + RAM 0555

AMIGA 600 LEMMINGS PACK

2Mb VERSION +£30

FREE! ZOO! PACK + GFA + PHOTON

1 YEAR ON SITE/AT HOME WARRANTY ON ALL CONFIGURATIONS

PACK INCLUDES:

- 1Mb AMIGA 600 £199.99
- BUILT-IN 1Mb DRIVE
- DELUXE TV MODULATOR
- DELUXE PAINT III £79.99
- LEMMINGS £25.99
- FREE FROM SILICA (See Top Left) £267.87

TOTAL PACK VALUE: £573.84
LESS PACK SAVING: £344.84
SILICA PRICE: £229.00

1Mb RAM PREVIOUSLY **£229** INC VAT - AMC 0666
 2Mb RAM PREVIOUSLY **£259** INC VAT - AMC 0666 + RAM 0555

AMIGA 600 WILD, WEIRD & WICKED

2Mb VERSION +£30

FREE! ZOO! PACK + GFA + PHOTON

1 YEAR ON SITE/AT HOME WARRANTY ON ALL CONFIGURATIONS

PACK INCLUDES:

- 1Mb AMIGA 600 £199.99
- BUILT-IN 1Mb DRIVE & TV MODULATOR
- DELUXE PAINT III £79.99
- MICROPROSE GRAND PRIX £34.99
- SILLY PUTTY £25.99
- PUSH OVER £25.99
- FREE FROM SILICA (See Top Left) £267.87

TOTAL PACK VALUE: £634.82
LESS PACK SAVING: £405.82
SILICA PRICE: £229.00

1Mb RAM PREVIOUSLY **£229** INC VAT - AMC 0649
 2Mb RAM PREVIOUSLY **£259** INC VAT - AMC 0649 + RAM 0555

AMIGA 600HD EPIC + HARD DRIVE

INCLUDES 20MB HARD DRIVE

2Mb VERSION +£30

FREE! ZOO! PACK + GFA + PHOTON

1 YEAR ON SITE/AT HOME WARRANTY ON ALL CONFIGURATIONS

PACK INCLUDES:

- 1Mb AMIGA 600 £199.99
- BUILT-IN 1Mb DRIVE & TV MODULATOR
- 20Mb HARD DISK £149.00
- EPIC - A SCI-FI ADVENTURE £29.99
- ROME - ROLE PLAYING ADVENTURE £25.99
- MYTH - STOP THE SPREAD OF EVIL £19.99
- TRIVIAL PURSUIT - POPULAR QUIZ £29.99

FREE FROM SILICA (See Top Left) £267.87

TOTAL PACK VALUE: £722.82
LESS PACK SAVING: £423.82
SILICA PRICE: £299.00

1Mb RAM PREVIOUSLY **£299** INC VAT - AMC 0799
 2Mb RAM PREVIOUSLY **£349** INC VAT - AMC 0899

AMIGA 1200 COMIC RELIEF

AS STANDARD BUILT-IN

2Mb VERSION +£30

FREE! ZOO! PACK + GFA + PHOTON

1 YEAR ON SITE/AT HOME WARRANTY ON ALL CONFIGURATIONS

PACK INCLUDES:

- 68020c Processor
- 14.19MHz Clock Speed
- 32-bit Architecture
- 2Mb Chip RAM
- Amiga DOS v3.0
- AA Chip Set for Enhanced Graphics
- 16.8 Million Colours
- 256,000 Colours on Screen
- Built-in TV Modulator
- 1 x 32-Bit CPU/RAM Expansion Slot
- PCMCIA Smart Card Slot takes 512K, 1Mb or 4Mb PC Cards
- 96 Key keyboard with Integral Numeric Keypad
- 2 1/2" Internal IDE Hard Drive Options - see column on right
- 1 Year On-site Warranty
- FREE GIFTS FROM SILICA (See Top Left)

FREE FROM SILICA (See Top Left) £267.87

TOTAL PACK VALUE: £722.82
LESS PACK SAVING: £423.82
SILICA PRICE: £299.00

2Mb RAM RRP **£399** INC VAT - AMC 1212

AMIGA 1200 COMIC RELIEF + HARD DISK

OFFICIAL UPGRADE

85Mb HARD DISK

FREE! ZOO! PACK + GFA + PHOTON

1 YEAR ON SITE/AT HOME WARRANTY ON ALL CONFIGURATIONS

Silica is pleased to offer the Amiga 1200 Comic Relief Pack with your choice of hard disks (85Mb, 127Mb or 209Mb). These are legal upgrades approved by Commodore. Both the A1200 and Hard Disk are fully covered by Commodore's official 1 year on-site warranty with WANG. Look out for the special sticker to ensure that the upgraded A1200 you buy is an official version, which includes Commodore's full approval and 1 year on-site warranty.

PACK INCLUDES:

- 1Mb AMIGA 1200 £699.99
- 2 x 3 1/2" BUILT-IN THE FLOPPY DRIVES
- EXPANSION SLOTS
- PC COMPATIBILITY
- VIDEO SLOT
- PCAT BRIDGEBOARD SUPPLIED (For enhanced graphics)
- PLATINUM WORKS SOFTWARE £100.00
- Word processor, database, spreadsheet
- PUZZNIK £24.99
- TOKI £24.99
- ELF £24.99
- DELUXE PART II £29.99
- HOME ACCOUNTS £79.99
- AMIGA VISION £111.63

FREE FROM SILICA (See Top Left) £267.87

TOTAL PACK VALUE: £1134.39
LESS PACK SAVING: £1135.39
SILICA PRICE: £399.00

2Mb RAM RRP **£599** INC VAT - AMC 1285
 2Mb RAM RRP **£699** INC VAT - AMC 1287
 2Mb RAM RRP **£849** INC VAT - AMC 1289

AMIGA 1500 HOME ACCOUNTS

FREE PC BRIDGE BOARD WORTH £100

SAVE £300!

FREE! ZOO! PACK + GFA + PHOTON

1 YEAR RETURN TO SILICA WARRANTY

PACK INCLUDES:

- 1Mb AMIGA 1500 £699.99
- 2 x 3 1/2" BUILT-IN THE FLOPPY DRIVES
- EXPANSION SLOTS
- PC COMPATIBILITY
- VIDEO SLOT
- PCAT BRIDGEBOARD SUPPLIED (For enhanced graphics)
- PLATINUM WORKS SOFTWARE £100.00
- Word processor, database, spreadsheet
- PUZZNIK £24.99
- TOKI £24.99
- ELF £24.99
- DELUXE PART II £29.99
- HOME ACCOUNTS £79.99
- AMIGA VISION £111.63

FREE FROM SILICA (See Top Left) £267.87

TOTAL PACK VALUE: £1134.39
LESS PACK SAVING: £1135.39
SILICA PRICE: £399.00

1Mb RAM RRP **£399** INC VAT - AMC 1525

AMIGA 4000 SPECIFICATIONS

1 YEAR ON SITE/AT HOME WARRANTY ON ALL CONFIGURATIONS

PACK INCLUDES:

- 1Mb AMIGA 4000 £1999.99
- 2 x 3 1/2" BUILT-IN THE FLOPPY DRIVES
- EXPANSION SLOTS
- PC COMPATIBILITY
- VIDEO SLOT
- PCAT BRIDGEBOARD SUPPLIED (For enhanced graphics)
- PLATINUM WORKS SOFTWARE £100.00
- Word processor, database, spreadsheet
- PUZZNIK £24.99
- TOKI £24.99
- ELF £24.99
- DELUXE PART II £29.99
- HOME ACCOUNTS £79.99
- AMIGA VISION £111.63

FREE FROM SILICA (See Top Left) £267.87

TOTAL PACK VALUE: £1134.39
LESS PACK SAVING: £1135.39
SILICA PRICE: £399.00

1Mb RAM RRP **£399** INC VAT - AMC 1525

AMIGA 4000 CONFIGURATIONS

Check out our new Amiga 4000 configurations below. Silica offer the best value for money, with 6Mb of RAM included in most models.

PLUS! FREE FROM SILICA
 • Amiga Vision, Photon Paint II & GFA Basic

25MHz 68030EC

4Mb RAM	80Mb HD	RRP	INC VAT	AMC
4Mb RAM	80Mb HD	£999	AMC	4030
6Mb RAM	120Mb HD	RRP	INC VAT	AMC
6Mb RAM	120Mb HD	£1099	AMC	4031
6Mb RAM	214Mb HD	RRP	INC VAT	AMC
6Mb RAM	214Mb HD	£1199	AMC	4032
6Mb RAM	245Mb HD	RRP	INC VAT	AMC
6Mb RAM	245Mb HD	£1299	AMC	4033
6Mb RAM	340Mb HD	RRP	INC VAT	AMC
6Mb RAM	340Mb HD	£1399	AMC	4034
6Mb RAM	540Mb HD	RRP	INC VAT	AMC
6Mb RAM	540Mb HD	£1699	AMC	4035

25MHz 68040

6Mb RAM	80Mb HD	RRP	INC VAT	AMC
6Mb RAM	80Mb HD	£1999	AMC	4036
6Mb RAM	120Mb HD	RRP	INC VAT	AMC
6Mb RAM	120Mb HD	£2099	AMC	4037
6Mb RAM	214Mb HD	RRP	INC VAT	AMC
6Mb RAM	214Mb HD	£2199	AMC	4038
6Mb RAM	245Mb HD	RRP	INC VAT	AMC
6Mb RAM	245Mb HD	£2299	AMC	4039
6Mb RAM	340Mb HD	RRP	INC VAT	AMC
6Mb RAM	340Mb HD	£2399	AMC	4040
6Mb RAM	540Mb HD	RRP	INC VAT	AMC
6Mb RAM	540Mb HD	£2699	AMC	4041

RAM UPGRADES FOR THE AMIGA 4000

4Mb to 6Mb: 2 x 1Mb @ £35 per Mb = £70
 6Mb to 10Mb: 1 x 4Mb @ £30 per Mb = £120
 10Mb to 14Mb: 1 x 4Mb @ £30 per Mb = £120
 14Mb to 18Mb: 2 x 4Mb @ £30 per Mb = £120

ALL PRICES INCLUDE VAT

CDTV ADD-ON FOR A500 or A500 PLUS

FREE! ZOO! PACK + GFA + PHOTON

1 YEAR ON SITE/AT HOME WARRANTY ON ALL CONFIGURATIONS

PACK INCLUDES:

- Enables your Amiga 500 to run CDTV software
- Plays normal audio CD discs
- Storage capacity equal to 600 floppy disks
- Transfer time 153Kb/second
- Compatible with CD + G and CD + MIDI formats
- Compatible with ISO9660 standard
- Some old A500s need modification - call for details

FREE FROM SILICA (See Top Left) £267.87

HALF PRICE CDTV RRP £149 INC VAT - CCD 0570

COMMODORE APPROVED

Silica Systems have been a fully authorised Amiga dealer ever since the product range was launched. As part of our service, we can upgrade Amiga 600 or 1200's with hard drives, for new or existing owners. In both cases, Commodore's official on-site warranty is unaffected. Silica offer other upgrades too and provide a comprehensive repair service for A500 and A500plus computers.

UPGRADES & REPAIRS

- Latest test equipment
- 20 trained technicians
- 1,000s of parts in stock
- FAST, 48 hour service
- We can collect (E5-vat)
- FREE return courier
- All work guaranteed

CALL FOR A PRICE LIST and details of all upgrades available

ALL PRICES INCLUDE VAT - DELIVERY IS FREE OF CHARGE IN THE UK MAINLAND

SILICA SYSTEMS - THE AMIGA SPECIALISTS

280593-OPHS

Before you decide when to buy your new Amiga computer, we suggest you think very carefully about WHERE you buy it. Consider what it will be like a few months after buying your Amiga, when you may require additional peripherals or software, or help and advice with your new purchase. And, will the company you buy from contact you with details of new products? At Silica Systems, we ensure that you will have nothing to worry about. We have been established for almost 14 years, we are Amiga specialists and are a Commodore approved dealer. With our unrivalled experience and expertise, we can now claim to meet our customers' requirements with an understanding which is second to none. But don't just take our word for it. Complete and return the coupon now for our latest FREE literature and begin to experience the "Silica Systems Service".

- COMMODORE APPROVED UPGRADES:** Official Hard Drive upgrades with WANG on-site warranty.
- FREE OVERNIGHT DELIVERY:** On all hardware orders shipped in the UK mainland.
- TECHNICAL SUPPORT HELPLINE:** A team of Amiga technical experts will be at your service.
- PRICE MATCH:** We match competitors on a "Same product - Same price" basis.
- ESTABLISHED 14 YEARS:** We have a proven track record in professional computer sales.
- £12 MILLION TURNOVER (with 60 staff):** We are solid, reliable and profitable.

- BUSINESS + EDUCATION + GOVERNMENT:** Volume discounts are available. Tel: 081-308 0888.
- SHOWROOMS:** We have demonstration and training facilities at all our stores.
- THE FULL STOCK RANGE:** All of your Amiga requirements are available from one supplier.
- FREE CATALOGUES:** Will be mailed to you, with special reduced price Amiga offers, as well as details on all Amiga software and peripherals.
- PAYMENT:** We accept most major credit cards, cash, cheque or monthly terms (APR 29.8% - written quotes on request).

SILICA SYSTEMS

HOT LINE 081-309 1111

SILICA SYSTEMS IS A DIVISION OF PRICES PLC

MAIL ORDER: 1-4 The Mews, Hatherley Rd, Sidcup, Kent, DA14 4DX
 Order Lines Open: Mon-Sat 9.00am-6.00pm No Late Night Opening
 Tel: 081-309 1111
 Fax No: 081-308 0608

LONDON SHOP: 52 Tottenham Court Road, London, W1P 0BA
 Opening Hours: Mon-Sat 9.30am-6.00pm No Late Night Opening
 Tel: 071-580 4000
 Fax No: 071-323 4737

LONDON SHOP: Selfridges (Basement Arena), Oxford Street, London, W1A 1AB
 Opening Hours: Mon-Sat 9.30am-7.00pm Late Night: Thursday - 8pm
 Tel: 071-629 1234
 Extension: 3914

SIDCUP SHOP: 1-4 The Mews, Hatherley Rd, Sidcup, Kent, DA14 4DX
 Opening Hours: Mon-Sat 9.00am-5.30pm Late Night: Friday - 7pm
 Tel: 081-302 8811
 Fax No: 081-309 0017

ESSEX SHOP: Keddies (2nd Floor), High Street, Southend-on-Sea, Essex, SS1 1LA
 Opening Hours: Mon-Fri 10.00am-5.30pm (Sat 9.00am-6.00pm) Late Night: Thursday - 7pm
 Tel: 0702 468039
 Fax No: 0702 468039

To: Silica Systems, AMSP-0893-104, 1-4 The Mews, Hatherley Rd, Sidcup, Kent, DA14 4DX

PLEASE SEND A 64 PAGE AMIGA COLOUR CATALOGUE

Mr/Mrs/Miss/Ms: Initials: Surname:

Company Name (if applicable):

Address:

Postcode:

Tel (Home): Tel (Work):

Which computer(s), if any, do you own?..... 104E

E.O.E - Advertised prices and specifications may change - Please return the coupon for the latest information.

PRODUCT LOCATOR

HARDWARE • HARDWARE • HARDWARE • HARDWARE • HARDWARE • HARDWARE • HARDWARE • HARDWARE

Welcome to the *Amiga Shopper* Buyer's Guide, your regular guide to what's hot in the Amiga market place. It's designed as a simple-to-use yet comprehensive guide which will help you to make the right buying decisions. It may not include each and every product ever produced for the Amiga (that would take up virtually

the whole of *Amiga Shopper!*), but you can rest assured that all major brands and models are here. The Buyer's Guide will run each and every month and as new products are released and others discontinued, we'll be updating it accordingly. This month we bring you a guide to hardware for the Amiga owner. Next month: software.

AMIGAS

Model	Price	Memory	Total Chip	Total Fast	Processor	Speed (MHz)	Hard Disk (Mb)	Floppies	Comment
A500 Plus	£199	1 Mb	2 Mb	9Mb	68000	7	No	1x880k	Discontinued, but still available from retail outlets
A600	£199	1 Mb	2 Mb	4 Mb	68000	7	No	1x880k	Replacement for now-discontinued A500 Plus
A600HD	£499	1 Mb	2 Mb	4 Mb	68000	7	20	1x880k	A600 with built-in 20Mb IDE
A3000	£1,300	2 Mb	2 Mb	16 Mb	68030	16/25	50/100	1x880k	Available in several hard disk/processor configurations
A1200	£399	2 Mb	2 Mb	8 Mb	68020	14.2	No	1x880k	Latest Amiga fitted with AGA
A4000-030	£999	2 Mb	2 Mb	16 Mb	68030	25	80/120	1x1.76Mb	Successor to the A1500/A2000
A4000-040	£2,000	6 Mb	2 Mb	16 Mb	68040	25	120	1x1.76	Flagship of Amiga range

HARD DRIVES

Model	Supplier	Price	Machine	Capacity (Mb)	RAM Expansion	Rating	Issue
500XP	Surface UK	£489	A500	40	2/8 Mb	****	1,2,8,13
A590	Commodore	£399	A500	20	2 Mb	***	1,2,8,13
DataFlyer500	Trilogic	£350	A500	48	-	**	1,2,8,13
FastTrak	Third Coast	£599	A500	40	-	***	8
Impact II+	Silica	£399	A500	50/110	8 Mb	*****	1,2,8,13
Novia 30i	Power Computing	£399	A500	20/30	-	***	8
Prima	Power Computing	£499	A500	50/100	-	****	8
Protar HD	Protar	£299	A500	20	8 Mb	N/A	-
RocHard	Zye Technology	£379	A500	52	8 Mb	****	13
Trumpcard	Third Coast	£399	A500*	40	-	***	8
A2091-40	Commodore	£200	A1500→	40	-	**	8,13
DataFlyer2000	Trilogic	£350	A1500→	48	-	***	1,2
Impact IIHC+8	Silica	£299	A1500→	40-300	8 Mb	****	1,2,13
Nexus HC	Power Computing	£350	A1500→	40	8 Mb	****	8,13
WordSync2000	Surface UK	£450	A1500→	52	-	****	1,13
OpticalDrive	Power Computing	£1,199	SCSI	128	-	N/A	-
SysQuest	Omega Projects	£690	SCSI	88	-	****	8
TapeStreamer	Omega Projects	£600	SCSI	150	-	N/A	-

Note: Trumpcard can be used on both A500 and A1500

EXTERNAL DRIVES

Model	Supplier	Price	Machine	Size	Capacity	Disable Switch	Rating	Issue
3A-1D	Golden Image	£65	Any	3.5 inch	880K	Yes	****	0,8
A1011	Commodore	£100	Any	3.5 inch	880K	No	***	0,1,2,8
AEHD	Applied Engineering	£140	Any	3.5 inch	1.52 Mb	No	****	8
CAX354	Cumana	£75	Any	3.5 inch	880K	Yes	****	0,1,2,8
DualDrive	Power Computing	£120	Any	3.5 inch	2x880K	Yes	****	0,1,2,8
Floptical Disk	Digital Micronics	£650	Any	3.5 inch	20 Mb	Yes	****	8
PC880B	Power Computing	£55	Any	3.5 inch	880K	Yes	****	8
RF332C	Silica Systems	£60	Any	3.5 inch	880K	Yes	****	0,1,2,8
RF542C	Silica Systems	£80	Any	5.25 inch	880K	Yes	****	0,1,2,8
Zydec	Evesham Micros	£55	Any	3.5 inch	880K	Yes	***	8
Internal2000	Power Computing	£50	A1500→	3.5 inch	880K	No	****	8

Note: PC880B comes with built-in disk copier. Enquire about availability of the Floptical Disk.

RAM EXPANSIONS

Model	Supplier	Price	Machine	Size	Max Size	Power Supply?	Fitting	Rating	Issue
500RX	Surface UK	£198	A500	2 Mb	8 Mb	Optional	Expansion Bus	*****	5
AD501	Ashcom	£21	A500	512K	512K	No	TrapDoor	****	24
Addax	Ashcom	£125	A500	2 Mb	8 Mb	No	Expan Bus	****	24
Ashcom1.8Mb	Ashcom	£155	A500	1.8 Mb	-	No	TrapDoor	N/A	-
Ashcom512k	Ashcom	£35	A500	512k	-	No	TrapDoor	****	8
PC501	Power Computing	£30	A500	512K	512K	No	TrapDoor	****	24
Power 8 Mb	Power Computing	£109	A500	2 Mb	8 Mb	No	Expan Bus	*****	24
ProRAM Plus	Datel	£25	A500	512k	-	No	TrapDoor	***	8
ProRAM501	WTS Electronics	£19	A500	512K	512K	No	TrapDoor	****	24
RAM-Master 2	Datel	£100	A500	1.5 Mb	-	No	TrapDoor	N/A	-
V2000	Virgo	£104	A500	2 Mb	-	No	TrapDoor	N/A	-
Zydec1.5	Zydec	£79	A500	1.5 Mb	-	No	TrapDoor	N/A	-
ProAgnus	WTS Electronics	£139	A500/2000	1 Mb	Chip Ram Exp	No	Internal	****	24
PC501+	Power Computing	£36	A500 Plus	1 Mb	1 Mb	No	TrapDoor	*****	24
AX601	Ashcom	£45	A600	1 Mb	1 Mb	No	TrapDoor	****	24
AmiTek600	Silica Systems	£45	A600	1 Mb	1 Mb	No	TrapDoor	****	24
PC601	Power Computing	£40	A600	1 Mb	1 Mb	No	TrapDoor	****	24
ProRAM601	WTS Electronics	£38	A600	1 Mb	1 Mb	No	TrapDoor	****	24
A2058	Commodore	£150	A1500→	2 Mb	8 Mb	No	Zorro	****	24
Aries2000	Power Computing	£129	A1500→	2 Mb	8 Mb	No	Zorro	****	24
A2058	Commodore	£159	A1500→	2 Mb	8 Mb	No	Card	****	8
AdRAM2000	Power Computing	£179	A1500→	2 Mb	8 Mb	No	Card	****	8
GVP Series2	Silica	£159	A1500→	2 Mb	8 Mb	No	Card	N/A	-
HD8+	Silica Systems	£150	A150→	0 Mb	8 Mb	No	Zorro	*****	24

PROCESSOR ACCELERATORS

Model	Supplier	Price	Machine	Processor	Speed	Max 32-bit RAM	Maths Co-pro	Rating	Issue
38 Special	Omega Projects	£850	Any	68030	38 MHz	8 Mb	68881	****	13
040/500	Power Computing	£725	A500	68040	28 MHz	8 Mb	68882	*****	14
A1230	Silica	£299	A1200	68030	40 MHz	32 Mb	68882	*****	27

PRODUCT LOCATOR

G-Force 030	Silica	£699	A1500	68030	40 MHz	4 Mb	68882	****	27
A5000-16	Solid State	£295	A500	68020	16 MHz	4 Mb	Yes	N/A	-
A530	GVP/Silica	£800	A500	68030	40MHz	8 Mb	68882	*****	20
AdSpeed	Silica	£173	A500	68000-16	16 MHz	-	No	****	3,5
B5000-25	Solid State	£595	A500	68020	25 MHz	16 Mb	Yes	****	3,5
CSA MegaMidget	Bytes&Pieces	£389	A500	68030	33 MHz	8 Mb	Yes	****	3,5
Turbo68000	Bytes&Pieces	£45	A500	68000-16	16 MHz	-	No	N/A	-
VXL-30	ZCL Ltd	£409	A500	68030	25 MHz	8 Mb	Yes	N/A	-
CSA Rocket Launcher	Omega Products	£549	A1500	68030	50MHz	-	68882	*****	20
G-Force	Silica	£599	A1500	68030	25 MHz	16 Mb	68881	****	15
2000/40	Marcam	£1,937	A1500→	68040	50 MHz	32 Mb	Yes	N/A	-
40/4 Magnum	Omega Projects	£NA	A1500→	68040	28 MHz	16 Mb	68882	*****	13
A2630	Commodore	£1,200	A1500→	68030	25 MHz	4 Mb	Yes	N/A	-
A3001	Silica	£1,799	A1500→	68030	50 MHz	32 Mb	Yes	****	3,5
B5000-40	Solid State	£1,162	A1500→	68030	40 MHz	32 Mb	Yes	N/A	-
FusionForty	Power Computing	£1,999	A1500→	68040	50 MHz	32 Mb	Yes	N/A	-
Harms Pro30	Bytes&Pieces	£1,099	A1500→	68030	28 MHz	4 Mb	Yes	***	3,5
Zeus	Power Computing	£1,449	A1500→	68040	28 MHz	64 Mb	68882	*****	14
CBM 040 Card	Commodore	£NA	A3000	68040	40MHz	NA	Yes	*****	20
G-Force	Silica	£1,999	A3000	68040	28 MHz	-	-	N/A	-
Mercury	Power Computing	£1,249	A3000	68040	28 MHz	32 Mb	68882	*****	14

Note: Although some 68030 cards appear to run faster than their '040 equivalents, this may not necessarily be the case. All '040 cards will run faster internally.

SCANNERS

Model	Supplier	Price	Machine	Type	Colour	Resolution	Rating	Issue
AlfaScan	Golden Image	£199	Any	Hand Held	No	400dpi	*****	14, 22
DataScan 2GS	Pandaal	£125	Any	Hand Held	No	400dpi	***	14, 22
GT-6000	Epson UK	£1300	Any	Flatbed	Yes	600dpi	*****	17
GeniScan	Datel	£130	Any	Hand Held	No	400dpi	N/A	-
GoldenImage	GoldenImage	£150	Any	Hand Held	No	400dpi	*****	5
Handy Scanner	Pandaal	£140	Any	Hand Held	No	400dpi	***	14
Pandaal Scanner	Pandaal	£180	Any	Hand Held	No	400dpi	****	3
Power Scanner 2	Power Computing	£99	Any	Hand Held	No	400dpi	*****	14
Powerscan Colour	Power Computing	£239	Any	Hand Held	Yes	400dpi	***	23
Sharp JX-100	Silica	£695	Any	Hand Held	Yes	200dpi	N/A	-
Sharp JX-300	Silica	£3600	Any	FlatBed	Yes	300dpi	N/A	-

DIGITISERS

Model	Supplier	Price	Realtime	Colour	Realtime Colour	Animation	Rating	Issue
ColourPic	JCL	£399	Yes	Yes	Yes	No	****	2
ColourPic Plus	JCL	£699	Yes	Yes	Yes	Yes	****	22
DigiTiger II	SA&H	£200	No	Yes	No	No	****	17
DigiView 4	Silica	£150	No	Yes	No	No	N/A	-
FrameGrabber	Marcam	£599	Yes	Yes	Yes	Yes	N/A	-
V-Lab	ACS	£300	Yes	Yes	Yes	No	****	17
VIDAmiga	Rombo	£130	Yes	Yes	No	Yes	****	5
VideoDigitiser	Datel	£80	Yes	Yes	No	No	N/A	-
Videon	Power Computing	£200	No	Yes	No	No	N/A	-
Vidi-12	Rombo	£99	Yes	Yes	No	Yes	*****	22
VideoMaster	MicroDeal	£69.95	Yes	Yes	No	Yes	****	25

SOUND SAMPLERS

Model	Supplier	Price	Stereo	Volume Adjust	Resolution	Rating	Issue
AD1012	HB Marketing	£399	Yes	Yes	12-bit	N/A	-
AD1016	HB Marketing	£TBA	Yes	Yes	16-bit	N/A	-
AMAS 2	MicroDeal	£100	Yes	Yes	8-bit	N/A	-
Audio Engineer	HB Marketing	£199	Yes	Yes	8-bit	*****	5
Audition 4	HB Marketing	£49	Yes	Yes	8-bit	****	10
GVP DSS	Silica	£60	Yes	Yes	8-bit	****	3
MicroSampler	Datel	£25	Yes	No	8-bit	N/A	-
Perfect Sound 3	HB Marketing	£60	Yes	Yes	8-bit	***	10
SampleStudio 2	Datel	£70	Yes	No	8-bit	N/A	-
Sound Master	HB Marketing	£130	Yes	Yes	8-bit	N/A	-
SoundTrap 3	Omega Projects	£30	No	No	8-bit	****	3
StereoMaster	MicroDeal	£40	Yes	Yes	8-bit	****	11
StereoSampler2	Trilogic	£40	Yes	Yes	8-bit	N/A	-
TechnoSound	New Dimensions	£35	Yes	No	8-bit	*****	5
Clarity 16	MicroDeal	£149.95	Yes	Yes	16-bit	****	25

Note: AD1012 and AD1016 are for A1500/E only

GENLOCKS

Model	Supplier	Price	Fade	Dissolve	S-VHS	RGB Pass thru	Rating	Issue
8802 FMC	Marcam	£178	Yes	No	No	Yes	N/A	-
A8802	Marcam	£139	No	No	No	Yes	N/A	-
A8802S-VHS	Marcam	£499	Yes	Yes	Yes	Yes	***	10
A8806	Marcam	£499	No	No	No	Yes	N/A	-
GST Gold	Third Coast	£550	Yes	Yes	Yes	Yes	N/A	-
Hama 290	Hama PVAC	£749	Yes	Yes	Yes	Yes	****	16
ImageMaster	Neriki	£1,150	Yes	Yes	Yes	Yes	N/A	-
MicroGen	Power Computing	£199	Yes	Yes	No	Yes	N/A	-
MiniGen	ASAP	£99	No	No	No	No	N/A	-
ProGen	Gordon Harwood	£130	No	No	No	Yes	N/A	-
RocGen	Silica	£117	Yes	Yes	No	No	****	8
RocGen+	Silica	£199	Yes	Yes	No	Yes	*****	10
VideoCentre2	G2	£1,170	Yes	Yes	Yes	Yes	N/A	-

PRODUCT LOCATOR

VideoCentre3	G2	£1,999	Yes	Yes	Yes	Yes	****	7
VideoMaster VM-2	Power Computing	£799	Yes	Yes	Yes	Yes	***	1
VideoComp G-100	Silica	£1,800	Yes	Yes	Yes	Yes	*****	3

COLOUR CARDS

Model	Supplier	Machine	Price	Type	Colour Palette	Max Resolution	Rating	Issue
DCTV	Silica	A500	£499	Pseudo	24-bit	368x580	****	12
OpalVision	Micro-PACE	A1500→	£899	24-bit	24-bit	768x580	*****	20
AVideo 12	Checkmate	A1500→	£299	12-bit	12-bit	768x580	***	13
AVideo 24	Checkmate	A1500→	£599	24-bit	24-bit	768x580	****	15
GVP IV-24	Silica	A1500→	£1,799	24-bit	24-bit	910x576	****	12
Harlequin	ACS	A1500→	£1,400	24-bit	24-bit	910x576	*****	11
Rembrandt	Power Computing	A1500→	£1,499	24-bit	24-bit	1024x1024	****	13
Retina	ACS	A1500→	£345	24-bit	24-bit	2400x1200	****	27

Note: A500 devices can be used on all Amigas

TOUCH TABLETS

Model	Supplier	Price	Size	Resolution	Rating	Issue
Cherry Mk4	Cherry	£450	9x12"	*****	N/A	-
Genitizer	Datel	£130	9x6"	****	N/A	-
Podstat PT-3030	HB Marketing	£179	9x12"	*****	N/A	-

DOT MATRIX PRINTERS

Model	Supplier	Price	Pins	Speed(CPS)	Fonts	Buffer	Rating	Issue
LQ550	Epson	£375	9	109	4	8K	***	4
Swift 9	Citizen	£280	9	121	3	8K	*****	4
LX850	Epson	£269	9/24	106	3	4K	***	4
200	Citizen	£250	24	240	7	8K	N/A	-
240C	Citizen	£350	24 (colour)	240	9	8K	N/A	-
L24d	Citizen	£292	24	109	3	8K	*****	4
LC200	Star	£304	24	91	4	16K	****	4
LC24	Star	£304	24	130	5	16K	****	4
LQ400	Epson	£269	24	121	3	8K	****	4
ML380	Ok	£386	24	127	3	8K	****	4
P20	NEC	£351	24	115	8	8K	****	4
Swift 24	Citizen	£428	24	121	5	8K	****	4

INKJET PRINTERS

Model	Supplier	Price	Nozzles	Speed CPS	Fonts	Resolution	Rating	Issue
B100	Fujitsu	£349	48	160	3	300dpi	****	22
B200	Fujitsu	£499	48	180	3	300dpi	***	22
BJ-10ex	Canon	£299	64	83	4	360dpi	****	22
BJ300	Canon	£495	64	300	3	360dpi	****	22
Diconix 701	Kodak	£399	48	200	3	300dpi	***	22
Projet	Citizen	£496	48	360	3	360dpi	****	22
SQ870	Epson	£659	48	360	8	360dpi	****	22

LASER PRINTERS

Model	Supplier	Price	Memory	Speed (pgs per min)	Fonts	Resolution	Rating	Issue
EPL4000	Epson	£799	512K-5.5Mb	6	2	300dpi	****	22
LBP-4 Plus	Canon	£1,175	512K-2.5Mb	5	5	300dpi	***	22
Laser 4	Star	£1,173	1Mb-5Mb	4	4	300dpi	****	22
OL400	Ok	£549	512K-2Mb	4	4	300dpi	*****	22
Ricoh LP1200	Silica	£820	2Mb-4Mb	6	6	400dpi	*****	22

MISCELLANEOUS HARDWARE

Model	Supplier	Price	Type	Rating	Issue
Golden Gate	Silica Systems	£N/A	25MHz 80386 PC Emulator for Amiga 1500+	N/A	-
J/O Port	SwitchSoft	£28	Electronics Projects kit	****	17
ICD KickBack	Silica Systems	£27	Keyboard switchable ROM sharer	N/A	-
Kickswitch	Omega Projects	£25	Keyboard switchable ROM sharer	N/A	-
RockKey	Silica Systems	£350	Chromakey for RocGen Plus genlock	****	19
Sound Enhancer	Omega Projects	£40	Improved Amiga sound capabilities	N/A	-
GlareGuard	GND Distribution	£86.25	Screen filter	****	26
Toshiba CD-ROM	Almathera	£499	CD-ROM drive	****	27

If your company has a product which you think deserves to appear in the Amiga Shopper Product Locator, please write to us at the usual editorial address with full details.



SUPPLIER LIST • SUPPLIER LIST • SUPPLIER LIST • SUPPLIER LIST • SUPPLIER LIST • SUPPLIER LIST • SUPPLIER LIST • SUPPLIER LIST • SUPPLIER LIST • SUPPLIER LIST •

ACS	0896 87583	Cortex	051 236 0480	Gordon Harwood	0773 836781	Omega Projects	0702 466933
Almathera	081 683 6418	Cumana	0483 503121	HB Marketing	0753 686000	Pandaal Marketing	0234 855666
App. Engineering		Datel Electronics	0782 744707	JCL Business Systems		Power Computing	0234 273000
	0101 214 241 6060	Digital Micronics			0892 518181	Protar	0923 54133
ASAP	0724280222		0101 619 431 8301	Marcam Ltd	0604 790466	Rombo	0506 414631
Ashcom	0530 411485	Epson UK	0442 61144	MicroDeal	0726 68020	SA & H	010 40 0511 551701
Bytes & Pieces	0253 734218	Evesham Micros	0386 765500	Naksha UK	0925 56398	Silica Systems	081 309 1111
Checkmate Digital Ltd		G2 Video Systems	0252 737151	NEC	081 993 9831	SMG	0274 562999
	071 923 0658	Gasteiner	081 365 1151	Neriki	081 900 1866	Solid State Leisure	0933 650677
Citizen	0895 72621	GND Distribution	081 885 5512	New Dimensions	0291 690933	Star	0494 471111
Commodore	0628 770088	Golden Image	081 518 7373	Ok	0753 31292	Surface UK	081 566 6677
						Switchsoft	0325 464423
						Third Coast Technologies	
							0257472444
							0274 678062
							0276 676308
							0582 491949
							0543 251275

BUYING ADVICE FOR SHOPPERS

Whether you're buying over the phone or at a local store, here's our advice on getting what you want.

BUYING IN PERSON

- Where possible, always test any software and hardware in the shop before taking it home, to make sure that everything works properly.
- Make sure you have all the necessary leads, manuals or other accessories you should have.
- Don't forget to keep your receipt.

BUYING BY PHONE

- Be as clear as possible when stating what you want to buy. Make sure you confirm all the technical details of what you are buying. Some things to bear in mind are version numbers, memory requirements, other required hardware or software and compatibility with your particular model of Amiga (that is, make sure you know which version of Kickstart you have).
- Check the price you are asked to pay, and make sure that it's the same as the price advertised.

- Check that what you are ordering is actually in stock.
- Check when and how the article will be delivered, and that any extra charges are as stated on the advert.
- Make a note of the date and time when you order the product.

BUYING BY POST

As with buying by phone, you should clearly state exactly what it is you are buying, at what price (refer to the magazine, page and issue number where it's advertised) and give any relevant information about your system set-up where necessary. You should also make sure you keep copies of all correspondence both to and from the company concerned.

MAKING RETURNS

Whichever method you use to buy, you are entitled to return a product if it fails to meet any one of the following three criteria:

- The goods must be of "merchantable quality".
 - They must be "as described".
 - They must be fit for the purpose for which they were sold or for the purpose you specified when ordering. If they fail to satisfy any or all of the criteria, then you are then entitled to:
 - Return them for a refund.
 - Receive compensation for part of the value.
 - Get a replacement or free repair.
- When returning anything, ensure that you have proof of purchase and that you return the item as soon as possible after receiving it. For this reason it is important that you check as soon as it is delivered to make sure everything you ordered is there and works as it is supposed to.

HOW TO PAY

Paying by credit card is the most sensible way, whether buying in person, by post or on the phone, because you may be able to claim your money back from the credit card company even if the firm you ordered from has gone bust or refuses to help sort out your problem.

Otherwise, you should pay by crossed cheque or postal order – never send coins or notes through the mail.

GETTING REPAIRS

Always check the conditions of the guarantee, and servicing and replacement policy, so that you know what level of support to expect. Always fill in and return warranty cards as soon as possible, and make sure that you are aware of all the conditions contained in the guarantee.

BUYING PD

Even though PD software is relatively inexpensive, you should still apply the guidelines set out above, making sure that you confirm all orders as clearly as possible.

Shopping around is still important when buying PD because different sources charge different prices for the same disks. There is no set pricing structure for disks, but bear in mind that PD houses are, in theory, supposed to be non-profit-making operations. **AS**

BUYING BY MAIL

- Before you send any money, ring the supplier to confirm that the item you want is in stock and when the delivery is likely to be made. Enquire about returning unwanted goods and the supplier's refund policy. Find out about hidden extras like postage and packing charges, and whether the prices quoted include VAT.
- Beware of companies that do not include an address in their adverts.
- If ordering goods of more than £100 in total value, always try to use a credit card – if anything goes wrong, you will be legally entitled to claim against the credit card company, even if the retailer has gone bust. You may also get extra insurance – check with the credit card company.
- Always buy from the most recent issue of *Amiga Shopper*.
- When your order arrives, check everything carefully. If anything is missing, don't use the product at all – contact the supplier immediately. If something doesn't work, make the obvious checks such as the fuse, but don't try to fix the product.
- If a problem does arise, contact the supplier in the first instance and calmly and politely explain your problem. In most cases these things are merely a mix-up or a misunderstanding that the supplier will happily put right. If you think you have a genuine grievance that has not been resolved, you might consider contacting your local Trading Standards Officer (the number will be in the phone directory – check the local council listing).
- Always keep records of correspondence with any mail order company you deal with and also make a note of where and when you saw the product advertised. False or misleading advertising is an offence, and suppliers must stick to what they've said in adverts.

AD INDEX

16 Bit Centre	80
1st Computer	
Centre (Leeds).....	50-51
Amivision Software	41
Anglia PD	106
Arnor	44
Artworks.....	57
B & T Fonts	57
BCS	71
Belshaws	105
Blittersoft.....	71
Digital International.....	13
Direct Computer Supplies ..	83
Evesham Micros.....	78-79
Express PD.....	106
Fujitsu	19
GBV PD.....	105
Harwoods.....	23-25, 49, IBC
Hobbyte	66-67
INDI	IFC, 6-9
KT's PD.....	105
Kingsway UK Ltd	41
Manor Court Supplies	105
Mythril	105
New Horizon	
Computers	41, 57
PD Soft.....	111
Phoenix Computer	
World.....	34-35
Power Computing.....	30-31, OBC
Resneh	41
Sector 16	105
Selectafont.....	57
Silica	77, 113, 115
Snap Computer Supplies ..	90
Software Demon.....	4
Trevan Designs	105
Trilogic	42-43
Visage.....	106
WTS Electronics.....	72-73, 90
We Serve	55
York Electronics	106

AMIGA SHOPPER

Issue 28 - August 1993

Editor: Cliff Ramshaw
Art Editor: Mark Nottley
Production Editor: Alex Soboslay
Staff Writer: Gus Chandler
Consultant Editors: Jeff Walker, Mark Smiddy, Ian Wrigley
Contributors: Jason Holborn, Paul Overaa, Gary Whiteley, Dave Winder, Ian Wrigley, Toby Simpson, Wilf Rees, Jolyon Ralph
Cover illustration: Paul Kidby
Ad Manager: Margaret Clarke
Ad Production Manager: Tracy O'Donnell
Ad Design: Lisa Withey
Production Technicians: Mark Gover, Heath Parsons, Simon Windsor, Chris Stocker, Jon Moore
Publisher: Stuart Anderton
Group Publishing Director: Greg Ingham

Member of the Audit Bureau of Circulations
 Audited circulation
 July - December 1992: 43,290

Printed by Southernprint Ltd, Poole, Dorset
 ISSN 0961-7302 Printed in the UK
Circulation Manager: Jon Bickley
 News Trade Distribution -
 UK: Future Publishing 0225 442244
 Worldwide: MMC Ltd 0483 211678

Copyright © 1993 Future Publishing Ltd. No part of this magazine may be reproduced without written permission. We welcome contributions for publication but regret that we cannot return any submissions. Any correspondence will be considered for publication unless you specifically state otherwise.

Amiga Shopper recognises all copyrights contained in this issue. Where possible we have acknowledged the copyright holder. Please contact us if we have failed to credit your copyright - we will be happy to correct any oversight.

Editorial: 30 Monmouth Street, Bath, Avon BA1 2BW
 Tel: 0225 442244 Fax: 0225 446019
 E-mail: amshopper@cix.compulink

Advertising:
 Rayner House, 23 Higher Hillgate, Stockport SK1 3ER
 Tel: 061 474 7333 Fax: 061 476 3002

Subscriptions: Future Publishing, Somerton,
 Somerset TA11 6TB. Tel: 0458 74011



Your Guarantee of Value

This magazine comes from Future Publishing, a company founded just eight years ago but now selling more computer magazines than any other publisher in Britain. We offer:

- Better advice.** Our titles are packed with tips, suggestions and explanatory features, written by the best in the business.
- Stronger reviews.** We have a cast-iron policy of editorial independence (believe it!), and our reviews give clear buying recommendations.
- Clearer design.** You need solid information, and you need it fast. So our designers highlight key elements in the articles by using charts, diagrams, summary boxes, annotated photographs and so on.
- Greater relevance.** At Future, editors operate under a lot of pressure and two golden rules:
 - Understand your readers' needs.
 - Satisfy them.
- More reader interaction.** We draw strongly on readers' contributions, resulting in the liveliest letters pages and the best reader tips. Buying one of our magazines is like joining a particularly good nationwide user group.
- Better value for money.** More pages, better quality: magazines you can trust.

The home of Britain's finest computer magazines: Amiga Shopper, Amiga Format, Amiga Power, Commodore Format, PCW Plus, PC Plus, ST Format, Your Sinclair, Sega Power, Amstrad Action, PC Answers, PC Format, Total!, Super Play, Mega, GamesMaster, MacFormat, Future Music, and a mag that's got the edge

IN NEXT MONTH'S ISSUE

What with the recent raid and subsequent arrest by the Metropolitan Police Computer Crime Unit, it seems that digital delinquency is on the up. As our society comes to value information more and more highly, the damage that can be done by miscreants becomes correspondingly greater. Which is why next month we'll be examining the issue of computer crime.

There are a number of areas that we'll be exploring. Piracy is the most cited reason for the diminishing interest of software vendors in the Amiga market. The damage it does is tremendous. We'll be going undercover, logging on to a pirate bulletin board and telling you what it's all about. We'll also be taking a look at viruses, explaining what they are, what they do and how you can beat them. The shady world of hacking will be coming under scrutiny, and we'll be taking a look at pornography and violence in software - two areas which have been blessed by the attentions of the national media - and discussing the question of censorship.

Along with all this we'll be including interviews and comments from industry figures and members of the Metropolitan Police Computer Crime Unit on the problems they are facing.

Naturally, we'll also be serving up the diet of software and hardware reviews, news and tutorials that you've come to know, love and hunger after.

The new high-density floppy drive from Power Computing gets the scrupulous Amiga Shopper analysis. It will fit 1.76Mb on an AmigaDOS disk or

1.44Mb on a PC disk. Next month we put it through its paces.

In our regular desktop publishing column we'll be taking an in-depth look at printing. In our step-by-step guide you'll find out how to accurately configure your system for the printer you own. We'll also be giving you hints and tips on avoiding all those irritating problems like misalignment of text



There's nothing jolly about piracy's tremendous damage to the Amiga market. We investigate.

on consecutive sheets.

And if you're still looking for a printer, you'll want to check out our round-up of three of the latest: Canon's BJ-10sx, Citizen's Swift 90c and Epson's Stylus 800.

Amiga Shopper 29 goes on sale on Tuesday 3 August, priced at only £1.95. Buy it - it makes serious sense. **AS**

ARE YOU IN THE WINNERS' CIRCLE?

There were 25 winners of our Logic 3 mousemat giveaway: D McFarlane of Leicester; D R Taylor, Oakham; Paul Crossley, Rhosneigr; P Michalak, Chasetown; D Whitfield, London W2; P M Garner, Hayes; C Cannon, Romford; S Mald, Edgware; D Palmer, Newcastle-upon-Tyne; D Pirrie, Glenrothes; C Harris, Poole; G Newing, Pembroke Dock; P Matthews, Blackpool; D Spencer, Isle of Wight; M Escolme, Lancaster; R Williams, Oxon; S Law, Bexleyheath; A J McDade, Guernsey; J Hills, Darwin; M R Appleby, Newcastle-upon-Tyne; D Brocklebank, Wimborne; J Amor, Thatcham; C Laurie, St Austell; D Ginger, Hemel Hempstead; G Hancox, Great Barr.

The winners of our Looney Tunes competition, each of whom collects a copy of *Deluxe Music Construction Kit*, are: Z Tran, Tenby; G Lucas, Stoke; L Mutch, Skelmersdale; D Rennison, Newcastle; A Mitchell, Rotherham.

The winners of the last two free subscription competitions were A Smith from Kings Lynn and Ben Thompson of Leeds. Each of them wins a year's subscription to *Amiga Shopper*. The answers: *Soul of a New Machine* was written by Tracy Kidder, and it was the Bell XS-1 that broke the sound barrier.

MAG*SAVE

AMIGA SHOPPER SELLS LIKE ICE CREAMS IN A HEATWAVE - SO DON'T MISS OUT: RESERVE YOUR COPY AT YOUR LOCAL NEWSAGENT NOW!

DEAR NEWSAGENT, Please reserve/deliver me a copy of *Amiga Shopper* every month, beginning with the September issue, which goes on sale on Tuesday 3 August.

Name _____
 Address _____

 Phone _____

• NOTE TO NEWSAGENT: *Amiga Shopper* is published by Future Publishing (0225 442244) and is available from your local wholesaler.

• PS Oh, and if you do have any problems getting hold of your favourite Amiga mag, call Kate Elston on 0225 442244 and she'll help you out.

AMIGA SHOPPER

AT A GLANCE GUIDE

To help you find what you want quickly and easily, here is a cross-referenced list of all the products and subjects covered in this month's *Amiga Shopper*. You'll find a detailed index to the many subjects dealt with in the problem-solving *Amiga Answers* section given on page 37. The page numbers given are for the first page of the article in which the subject is mentioned.


Addresses	26
Amiga Advocate	74
Amiga Answers	37
Amiga Exposed	26
AmigaDOS	100
AMOS	68
ARexx	81
Art Department	81, 84
Back Issues	116
Buying and Selling	74, 120
C Programming	87
Clip Art	58
Code Clinic	46
Commodore	5, 12
Competition	122
Crystal Haze	92
Desktop Publishing	58
Devices	100
Directory Opus	89
Education	32
Emplant	61
Emulation	61
Fonts	58
Grants	14
Hardware Project	64
Interview	92
Mac	61
Making Money	14
Memory	26
Menus	68
Music	95
News	5
Next Month	121
OctaMED	95
PageSetter	58
Product Locator	118
Public Domain	103
Reader Ads	74
Subscriptions	36
Tax	14
US News	12
User Groups	94
Video	32, 84, 92
VistaPro	84
Window Shopper	98

Are there any products or subjects you'd like us to take a look at? Well, just drop a line to:

Amiga Shopper,
30 Monmouth Street,
Bath, Avon BA1 2BW.

WIN • WIN • WIN • WIN • WIN • WIN

Join the Jet set!



Portability and high-quality output are just two reasons you'll want to get your hands on a new BJ-10sx Bubble Jet printer from Canon - we have two to be won!

For our competition this month we've teamed up with those nice people from Canon to offer *Amiga Shopper* readers one beauty of a competition - the two lucky winners will each get to collect a Canon BJ-10sx portable Bubble Jet printer worth £351. What's more, the first prize winner also picks up a plain paper sheet feeder unit which makes printing long documents or multiple copies a doddle.

The BJ-10sx is the latest in a range of sophisticated Bubble Jet printers from Canon. It began in 1990 when they released the BJ-10e, which provided a landmark for portable, low-cost, high quality output. The next model released was

the BJ-10ex, which rapidly rose to become the UK's best selling printer.

With the new BJ-10sx, Canon have taken the opportunity to refine this popular machine. Speedwise their new printer is no slouch - it

whizzes along at a print speed of up to 116 characters per second. Canon have also taken heed of users' comments and redesigned the front control panel to make for simpler operation.

Now, why is Canon's new BJ-10sx such a desirable item? Well, first off, it's an easily portable machine - designed to allow users to have access to high-quality output even if they're on the move. Weighing in at just 1.7kg and measuring 310 x 221 x 47 mm, it's not much larger than an A600. Output quality hasn't been sacrificed though. It delivers a print resolution of 360 by 360 dots per inch, so you'll always get crystal-clear text along with stunning graphics.

Maintenance should never be a problem either. That's all down to Canon's unique snap-in replaceable print cartridge. The cartridge contains both the print head and the ink reservoir and can be swapped in just a few seconds. It contains 28g of ink - sufficient to print about 700,000 characters in high-quality mode.

So, what do you have to do to get your paws on one? Just answer the three questions in the box below, then send your answers on a postcard (or the back of a sealed envelope) to:

**Canon's Blazing
Amiga Shopper
29 Monmouth Street
Bath BA1 2DL**

The closing date is Friday 6 August. Please state if you don't want your name included on a mailing list. **AS**

THE QUESTIONS

1. The BJ-10sx prints at 360 DPI. The acronym DPI stands for:
(a) Digital Printer Interface
(b) Dots Per Inch
(c) Dynamic Pitch Interlace

2. The Canon BJ-10sx is virtually maintenance free because:
(a) It has an exchangeable print head/ink reservoir

(b) The printer is constructed from high grade steel plate
(c) All the moving parts use frictionless bearings

3. One print cartridge will produce approximately:
(a) 7,000 characters
(b) 70,000 characters
(c) 700,000 characters

WIN • WIN • WIN • WIN • WIN • WIN

The Best Selling Word Processor and Database just became even better...

VALUE!

Since its launch, Pen Pal has become the most popular package of its type

Not surprising when you consider the extensive features at your fingertips, combined with user friendly simplicity, it was bound to be a winner! In a comprehensive Word Processor test, Amiga Format commented "There is little to fault Pen Pal, it deserves to do well" - quite a prediction it seems! Format have since said that it's "Still the best value for money..." If you're not a Pen Pal user yet, we hope you soon will be, because at just £49.95... the best just became better, even better value!

Pen Pal

A superb package, with immense power, to fulfil all your Word Processing needs, and... with an integrated Database too! It's all so easy to use, you'll rarely need to refer to the extensive 250 page lay-flat spiral bound manual. Users frequently tell us that they've never found a program they get on with so well.

THE WORD PROCESSOR: You can... Open multiple documents simultaneously; search and replace; cut, copy and paste; check your spelling with a 110,000+ word dictionary; import your favourite IFF/HAM graphics, from programs such as DPaint, or Clip Art files in various sizes and colours; automatically flow text around graphics in any Workbench compatible font (there are over 200 available styles) in different sizes and colours to suit your design... Even as you type!

Full Page View with position, edit and creation of graphic objects and extremely useful forms designer. All this from a word processor and... Much, Much, More! As you can see from the documents shown on the left, this is no ordinary program!

THE DATABASE: With 32 fields per record, 32,000 records per database and a fast sort of 1000 records in less than 5 seconds, this is a *real* database. Mail merging into the Word processor couldn't be simpler, with easy creation of templates for letters or reports, into which information can be merged.

AND... Remember, Pen Pal comes with full support for the new or experienced user completely free! Friendly help for all registered owners is just a phone call away.

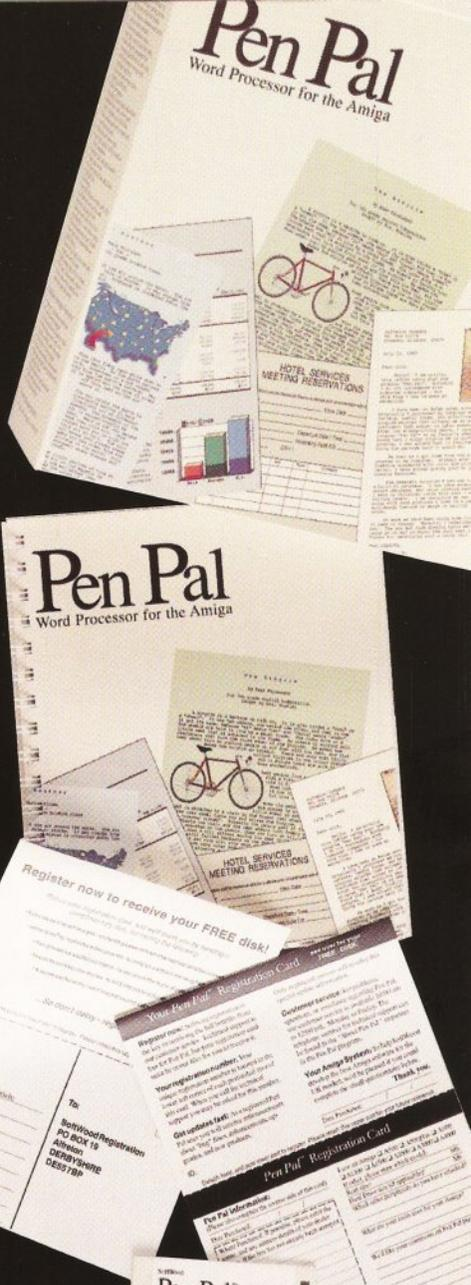
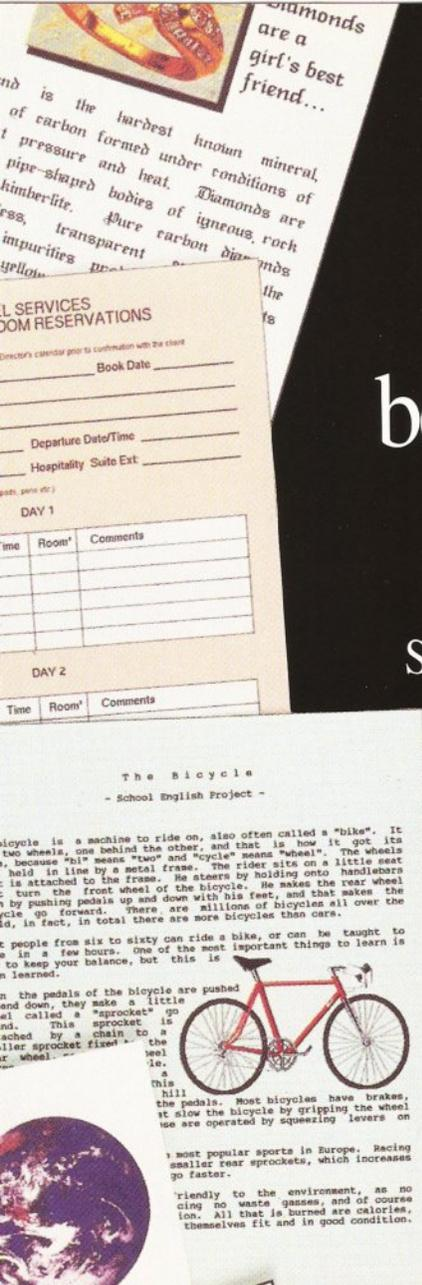
SoftWood - Quality software for your Amiga
 With Pen Pal you're not just getting a one off product! SoftWood are acknowledged as the World's leading software company who develop just for Amiga and no other system. Once you're a registered SoftWood product owner your investment is protected as you'll have access to unlimited free technical support [others charge you] and preferential upgrades to other SoftWood titles, both existing and future. Exciting new products are being developed right now. Pen Pal - your first step on the SoftWood ladder of Amiga software

Pen Pal is available from all good Amiga software Dealers or from SoftWood. Call for your list of stockists.



SoftWood Products Europe
 PO Box 19 Alfreton
 Derbyshire DE55 7RW England
 Tel: 0773 836781 Fax: 0773 831040

Pen Pal is compatible with any Amiga from A500 to the latest A1200/A4000 ranges with a minimum of 1 Mb. available free memory



Power Computing's innovative 4MB 32-bit memory expansion for the Amiga 1200 is now available. The PC1204 includes these many features:

Zero Wait State - Unlike some other expansions the PC1204 never leaves the processor waiting around for data, which means that your A1200 can run at its maximum speed.

Ultra Fast FPU - An optional maths co-processor speeds up intensive calculations. A 50MHz chip will speed up operations by up to fifty times.

Real-Time Battery Backed Clock - Allows files to be date-stamped with the correct time and date so that you know exactly when they were created.

Low Power - High density RAMs means low power consumption.

Easy To Fit - Fitted in minutes without the need to remove the computer's case.

Optional FPU Disable Switch - Disable the FPU instantly for software that will not run with a maths co-processor installed.

	Power PC1204	A leading competitor
Speed Vs standard A600	4.84 times faster	4.79 times faster
Speed Vs standard A1200	2.19 times faster	2.17 times faster
CPU MIPS	2.96	2.93

- PC1204 4MB with clock, no FPU Processor **£185.95**
- PC1204 4MB with clock, 20MHz 68881 FPU **£219.95**
- PC1204 4MB with clock, 25MHz 68882 FPU **£279.95**
- PC1204 4MB with clock, 33MHz 68882 FPU **£289.95**
- PC1204 4MB with clock, 40MHz 68882 FPU **£299.95**
- PC1204 4MB with clock, 50MHz 68882 FPU **£339.95**



The PC1204 4MB Memory Expansion for the Commodore Amiga 1200.



The XL 1.76MB Drive for the Commodore Amiga.

Power Computing's XL 1.76MB Drive* for any Commodore Amiga is now available. The XL Drive includes these many features:

Formats to 1.76MB - Using high density disks you can fit a massive 1.76MB on each disk.

Acts as a standard drive - Insert an 880K Amiga disk and the drive behaves like any other Amiga drive.

Fully compatible - Will read and write disks written on an Amiga 4000 internal high density drive.

Compatible with PC disks* - Also read and write high density PC disks using a suitable device driver.

Compact size - No larger than a standard 880K floppy disk drive.

High quality design - Uses a high quality Sony high density mechanism.

Free - Box of 10 3.5" Polaroid high density disks.

Comes complete with disable switch and through port.



XL Drive £99.95

*Requires Kickstart 2 or above. *Requires Workbench 2.1 or above.

48Hr delivery **£2.50**, 24Hr delivery **£4.50**
 Parcel Post delivery **£1** (Orders under £50 & UK mainland only)
 Specifications and prices subject to change without notice
 All Trademarks acknowledged. VAT included



Power Computing Ltd
 Unit 8 Railton Road Woburn Road Industrial Estate
 Kempston Bedford MK42 7PN
Tel 0234 843388 Fax 0234 840234

Goods are sold subject to our standard terms and conditions of sale and are available on request